Coaxial Precision Fixed Attenuator

50Ω 5W 20dB

Maximum Ratings

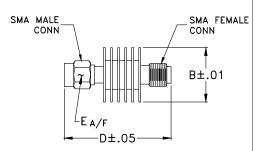
 Operating Temperature
 -55°C to 100°C

 Storage Temperature
 -55°C to 100°C**

 **With mated connectors. Unmated, 85°C max.

 Permanent damage may occur if any of these limits are exceeded

Outline Drawing



Outline Dimensions (inch)

В	D	Е	wt
.61	1.20	.312	grams
15.49	30.48	7.92	9.1

DC to 18000 MHz

Features

- DC to 18000 MHz
- precise attenuation
- excellent VSWR, 1.20 typ.
- stainless steel SMA male and female connectors

Applications

matching

- instrumentation
- test set-ups



BW-S20W5+

Generic photo used for illustration purposes only CASE STYLE: DC737 Connectors Model

SMA Female-SMA Male BW-S20W5+

+RoHS Compliant The +Suffix identifies RoHS Compliance. See our web site for RoHS Compliance methodologies and qualifications

Electrical Specifications

FREQ. RANGE (MHz)		NUATION' (dB)	DC-4 GHz	VSWR ² (:1) 4-8 GHz	8-12.4 GHz	MAX. INPUT POWER ³ (W)
f _L -f _U	Nom.	ACCURACY	Max.	Max.	Max.	
DC-18000	20	-0.5,+0.8	1.20	1.25	1.30	5

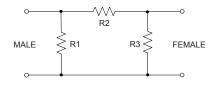
1. At 25°C, accuracy includes frequency and power variations. Temperature coefficient for attenuation: .0004dB/dB/°C typ. 2. VSWR from 12.4 to 18 GHz, 1.6:1 typ.

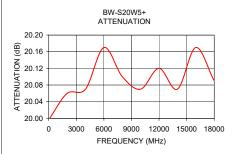
3. Average power at 25°C ambient, derate linearly to 2W at 100°C. Peak Power 125W max. 5µsec pulse width, 100 Hz PRF.

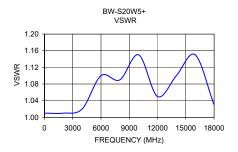
Typical Performance Data

F	A 11	VOWD
Frequency (MHz)	Attenuation (dB)	VSWR (:1)
100	20.00	1.01
2000	20.06	1.01
4000	20.07	1.02
6000	20.17	1.10
8000	20.10	1.09
10000	20.07	1.15
12000	20.12	1.05
14000	20.07	1.10
16000	20.17	1.15
18000	20.09	1.03









REV. E M151107 EA-8723 BW-S20W5+ 200504 Page 1 of 1

A Performance and quality attributes and conditions not expressly stated in this specification document are intended to be excluded and do not form a part of this specification document. B. Electrical specifications and performance data contained in this specification document are intended to be excluded and do not form a part of this specification document. C. The parts covered by this specification document are analytication document are intended to be excluded and do not form a part of this specification document are and the specification document are intended to be excluded and do not form a part of this specification document are intended to be excluded and do not form a part of this specification document are intended to be excluded and do not form a part of this specification document are intended to be excluded and do not form a part of this specification document are intended to be excluded and do not form a part of this specification document are entitled to the rights and benefits contained therein. For a full statement of the Standard Terms and the exclusive rights and remedies thereunder, please visit Mini-Circuits website at www.minicircuits.com/MCLStore/terms.jsp Mini-Circuits®

www.minicircuits.com P.O. Box 350166, Brooklyn, NY 11235-0003 (718) 934-4500 sales@minicircuits.com