RF Transformer

0.07 to 200 MHz

T2-1T-X65+ T2-1T-X65



Generic photo used for illustration purposes only CASE STYLE: X65

+RoHS Compliant

The +Suffix identifies RoHS Compliance. See our web site for RoHS Compliance methodologies and qualifications

Maximum Ratings

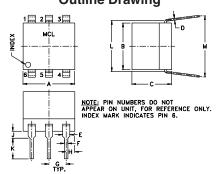
Operating Temperature	-20°C to 85°C
Storage Temperature	-55°C to 100°C
RF Power	0.25W
DC Current	30mA
D 'Y 'Y	af ala a a a 15 a de a a a a a a a a a a a a a

Pin Connections

4
6
3
1
2
5

PRIMARY DOT	4
PRIMARY	6
SECONDARY DOT	3
SECONDARY	1
SECONDARY CT	2
NOT USED	5

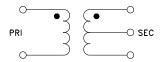
Outline Drawing



Outline Dimensions (inch)

A .30	B .27	.23	D .010	E .042	F .020	G .100
7.62	6.86	5.84	0.25	1.07	0.51	2.54
Н	J	K	L	M		wt
.05	.04	.11	.300	.35		grams
1.27	1.02	2.79	7.62	8.89		0.50

Config. A



Features

- · good return loss • also available with flat-pack (W38)
- & surface mount gull-wing (KK81) leads

• wideband, 0.07 to 200 MHz

Applications

- balanced to unbalanced transformation
- · balanced antennas
- · push-pull amplifiers

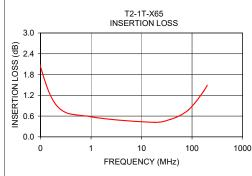
Transformer Electrical Specifications

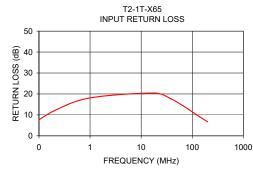
Ω RATIO (Secondary/Primary)	FREQUENCY (MHz)	INSERTION LOSS*		
		3 dB MHz	2 dB MHz	1 dB MHz
2	0.07-200	0.07-200	0.1-100	0.5-50

^{*}Insertion Loss is referenced to mid-band loss, 0.4 dB tvp.

Typical Performance Data

FREQUENCY (MHz)	INSERTION LOSS (dB)	INPUT R. LOSS (dB)	
0.07	2.74	5.10	
0.20	0.94	12.00	
1.00	0.58	18.12	
18.00	0.42	20.44	
38.00	0.51	17.69	
60.00	0.63	14.99	
85.00	0.78	12.62	
120.00	1.02	10.17	
170.00	1.32	7.77	
200.00	1.49	6.72	





- A. Performance and quality attributes and conditions not expressly stated in this specification document are intended to be excluded and do not form a part of this specification document. B. Electrical specifications and performance data contained in this specification document are based on Mini-Circuit's applicable established test performance criteria and measurement ins C. The parts covered by this specification document are subject to Mini-Circuits standard limited warranty and terms and conditions (collectively "Standard Terms"): Purphasers of this part Electrical specifications and performance data contained in this specification document are based on Mini-Circuit's applicable established test performance criteria and measurement instructions.

 The parts covered by this specification document are subject to Mini-Circuits standard limited warranty and terms and conditions (collectively, "Standard Terms"); Purchasers of this part are entitled to the rights and benefits contained therein. For a full statement of the Standard Terms and the exclusive rights and remedies thereunder, please visit Mini-Circuits' website at www.minicircuits.com/MCLStore/terms.jsp