Surface Mount **RF** Transformer

0.2 to 600 MHz



Generic photo used for illustration purposes only CASE STYLE: W38

+RoHS Compliant

The +Suffix identifies RoHS Compliance. See our web site for RoHS Compliance methodologies and qualifications

Maximum Ratings

Operating Temperature	-20°C to 85°C		
Storage Temperature	-55°C to 100°C		
RF Power	250mW		
DC Current	30mA		
Permanent damage may occur if any	of these limits are exceeded		

Pin Connections

6
3
1
3
2,4,5

• VHF/UHF

Features

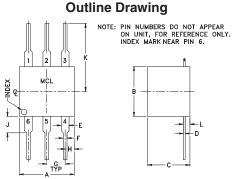
· good return loss

Applications

• impedance matching

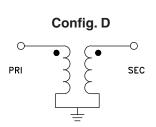
plug-in (X65) leads

• wideband, 0.2 to 600 MHz



Outline Dimensions (inch)

F	Е	D	С	В	Α
.020	.042	.010	.23	.27	.30
0.51	1.07	0.25	5.84	6.86	7.62
wt	L	K	J	Н	G
grams	.036	.31	.09	.05	.100
0.50	0.91	7.87	2.29	1.27	2.54



Transformer Electrical Specifications

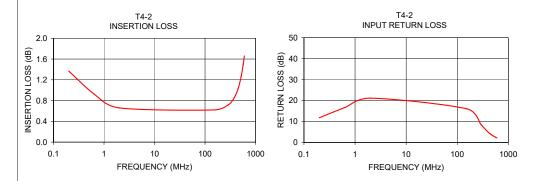
Ω RATIO (Secondary/Primary)	FREQUENCY (MHz)	INSERTION LOSS*		
		3 dB MHz	2 dB MHz	1 dB MHz
4	0.2-600	0.2-600	0.5-500	2-250

^{*} Insertion Loss is referenced to mid-band loss, 0.6 dB typ.

• also available with surface mount gull wing (KK81)

Typical Performance Data

FREQUENCY (MHz)	INSERTION LOSS (dB)	INPUT R. LOSS (dB)	
0.20	1.37	11.78	
0.63	0.93	16.67	
2.00	0.66	21.14	
154.00	0.62	16.06	
290.00	0.72	8.60	
380.00	0.86	5.52	
455.00	1.04	3.83	
520.00	1.27	2.95	
570.00	1.50	2.41	
600.00	1.66	2.16	



- A. Performance and quality attributes and conditions not expressly stated in this specification document are intended to be excluded and do not form a part of this specification document.

 B. Electrical specifications and performance data contained in this specification document are based on Mini-Circuit's applicable established test performance criteria and measurement instructions.

 C. The parts covered by this specification document are subject to Mini-Circuit satandard limited warranty and terms and conditions (collectively, "Standard Terms"); Purchasers of this part are entitled to the rights and benefits contained therein. For a full statement of the Standard Terms and the exclusive rights and remedies thereunder, please visit Mini-Circuits' website at www.minicircuits.com/MCLStore/terms.jsp