

RF Transformer

Mini-Circuits

50/12.5Ω 2 to 1100 MHz

FEATURES

- Wideband, 2 to 1100 MHz
- Good return loss
- Impedance matching
- Plastic base with leads
- Aqueous washable



TC4-11X+

Generic photo used for illustration purposes only CASE STYLE: AT1521

+RoHS Compliant The +Suffix identifies RoHS Compliance. See our website for methodologies and qualifications

APPLICATIONS

Cellular

ELECTRICAL SPECIFICATIONS AT 25°C

Parameter	Frequency (MHz)	Min.	Тур.	Max.	Unit
Impedance Ratio (primary/secondary)			50/12.5		
Frequency Range		2		1100	MHz
	—		3.0		
Insertion Loss*	2-1100		2.0		dB
	5-700		1.0		

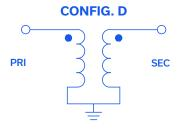
* Insertion Loss is referenced to mid-band loss, 0.4 dB typ.

Step down, 50 ohm primary, 5.2 pF across secondary

MAXIMUM RATINGS

Parameter	Ratings		
Operating Temperature	-20°C to 85°C		
Storage Temperature	-55°C to 100°C		
RF Power	0.25W		
DC Current	30mA		

Permanent damage may occur if any of these limits are exceeded.



REV. D ECO-017642 TC4-11X+ MCL NY 240820

Mini-Circuits



SURFACE MOUNT TO PHAT RF Transformer

2 to 1100 MHz

TC4-11X+

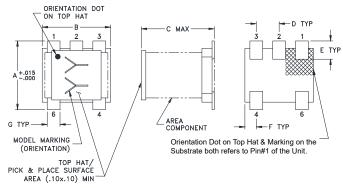
Mini-Circuits

PIN CONNECTIONS

50/12.5Ω

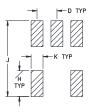
PRIMARY DOT	6
PRIMARY	3
SECONDARY DOT	1
SECONDARY	3

OUTLINE DRAWING



Top-hat total thickness: .013 inches MAX.

PCB Land Pattern



Suggested Layout, Tolerance to be within ±.002

OUTLINE DIMENSIONS (Inch)

А	В	С	D	Е	F	G	Н	J	К
.150	.150	.160	.050	.040	.025	.028	.065	.190	.030
3.81	3.81	4.06	1.27	1.02	0.64	0.71	1.65	4.83	0.76

Weight: 0.15 grams

TAPE & REEL INFORMATION: F17

PRODUCT MARKING: FN



SURFACE MOUNT TOP hat RF Transformer

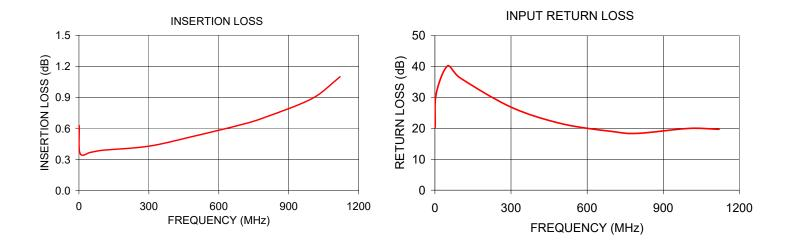


Mini-Circuits

50/12.5Ω 2 to 1100 MHz

TYPICAL PERFORMANCE DATA

FREQUENCY (MHz)	INSERTION LOSS (dB)	INPUT R. LOSS (dB)
1.00	0.63	20.35
5.00	0.36	31.19
50.00	0.37	40.18
100.00	0.39	36.30
300.00	0.43	26.86
500.00	0.53	21.49
700.00	0.64	18.96
800.00	0.71	18.37
1000.00	0.89	19.97
1120.00	1.10	19.69



NOTES

A. Performance and quality attributes and conditions not expressly stated in this specification document are intended to be excluded and do not form a part of this specification document.

B. Electrical specifications and performance data contained in this specification document are based on Mini-Circuit's applicable established test performance criteria and measurement instructions.

C. The parts covered by this specification document are subject to Mini-Circuits standard limited warranty and terms and conditions (collectively, "Standard Terms"); Purchasers of this part are entitled to the rights and benefits contained therein. For a full statement of the standard terms and the exclusive rights and remedies thereunder, please visit Mini-Circuits' website at www.minicircuits.com/terms/viewterm.html

Mini-Circuits