NON-CATALOG

Plug-In

Low Noise Amplifier

TO-0812LN+

50Ω

800 to 1200 MHz

Features

- very low noise, 1.2 dB max.
- ideal for printed circuit design
- excellent gain flatness
- hermetic, TO-8 can

Applications

- military, hi-rel applications
- · communication systems
- UHF
- cellular

"Not recommended for new designs. Please, refer to PCN# 16-004 on model's Dash Board"



+RoHS Compliant

The +Suffix identifies RoHS Compliance. See our web site for RoHS Compliance methodologies and qualifications

Electrical Specifications

MODEL FREQUENCY (MHz)		NOISE GAIN FIGURE (dB) (dB)			MAXIN POW (dBr	ER	INTERCEPT POINT (dBm)	VSWR (:1) Max.		DC POWER		
	fL	f _u	Max.	Min.	Flatness Max.	Output (1 dB Compr.) Typ.	Input (no damage)	IP3 Typ.	In	Out	Volt (V) Nom.	Current (mA) Max.
TO-0812LN+	800	1200	1.2	20	±1.0	+8	+10	+22.5	2.5	2.5	15	70

Noise Figure specified at room temperature, increases to 1.6dB typical at +85°C

Open load is not recommended, potentially can cause damage.

With no load derate max power input power by 20 dB.

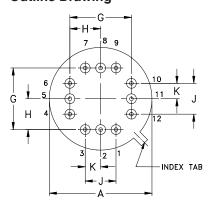
Pin Connections

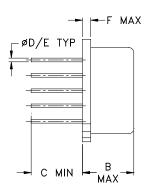
RF IN	5
RF OUT	11
DC	2
GROUND	1,3,4,6,7,8,9,10,12
CASE GROUND	1,3,4,6,7,8,9,10,12

Maximum Ratings

Operating Temperature	-54°C to 85°C			
Storage Temperature	-55°C to 100°C			
DC Voltage	+17V Max.			
Permanent damage may occur if any	of these limits are exceeded.			

Outline Drawing





Outline Dimensions (inch)

wt	K	J	Н	G	F	E	D	С	В	Α
grams	.100	.200	.200	.400	.04	.020	.016	.25	.250	.600
4.0	2.54	5.08	5.08	10.16	1.02	0.51	0.41	6.35	6.35	15.24

A. Performance and quality attributes and conditions not expressly stated in this specification document are intended to be excluded and do not form a part of this specification document.

B. Electrical specifications and performance data contained in this specification document are based on Mini-Circuit's applicable established test performance criteria and measurement instructions.

C. The parts covered by this specification document are subject to Mini-Circuits standard limited warranty and terms and conditions (collectively, "Standard Terms"); Purchasers of this part are entitled to the rights and benefits contained therein. For a full statement of the Standard Terms and the exclusive rights and remedies thereunder, please visit Mini-Circuits' website at www.minicircuits.com/MCLStore/terms.jsp

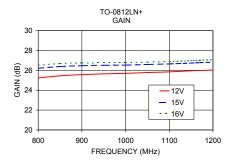


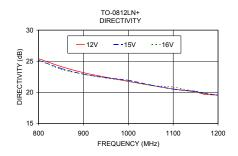
NON-CATALOG

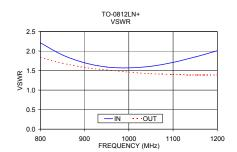
Typical Performance Data/Curves

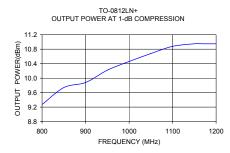
TO-0812LN+

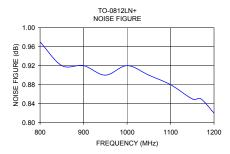
FREQUENCY (MHz)	GAIN (dB)			DIRECTIVITY (dB)			VS' (:		NOISE FIGURE (dB)	POUT at 1 dB COMPR. (dBm)
	12V	15V	16V	12V	15V	16V	IN	OUT	15V	15V
800.00	25.24	26.21	26.52	25.41	25.15	25.23	2.21	1.84	0.97	9.27
850.00	25.45	26.39	26.68	24.15	23.86	23.73	1.90	1.69	0.92	9.74
900.00	25.57	26.47	26.75	23.16	22.93	22.92	1.70	1.58	0.92	9.88
950.00	25.65	26.51	26.77	22.43	22.37	22.30	1.59	1.52	0.90	10.22
1000.00	25.70	26.53	26.78	21.75	21.94	21.80	1.57	1.46	0.92	10.46
1050.00	25.78	26.59	26.83	21.13	21.18	21.12	1.61	1.42	0.90	10.68
1100.00	25.85	26.65	26.89	20.54	20.51	20.85	1.71	1.40	0.88	10.88
1150.00	25.96	26.74	26.98	20.06	20.16	20.07	1.85	1.39	0.85	10.95
1170.00	25.99	26.78	27.02	19.68	19.83	19.85	1.91	1.39	0.85	10.95
1200.00	26.03	26.83	27.07	19.55	19.55	19.59	2.01	1.39	0.82	10.95











A. Performance and quality attributes and conditions not expressly stated in this specification document are intended to be excluded and do not form a part of this specification document.

B. Electrical specifications and performance data contained in this specification document are based on Mini-Circuit's applicable established test performance criteria and measurement instructions.

C. The parts covered by this specification document are subject to Mini-Circuits standard limited warranty and terms and conditions (collectively, "Standard Terms"); Purchasers of this part are entitled to the rights and benefits contained therein. For a full statement of the Standard Terms and the exclusive rights and remedies thereunder, please visit Mini-Circuits' website at www.ninicircuits.com/MCLStore/terms.jsp