RF Transformer

TT1.5-1+

0.075 to 500 MHz

Maximum Ratings

Operating Temperature	-20°C to 85°C
Storage Temperature	55°C to 100°C
RF Power	250mW
DC Current	30mA
Permanent damage may occur if any o	f these limits are exceede

Pin Connections

PRIMARY DOT	_
PRIMARY	6
PRIMARY CT	5
SECONDARY DOT	3
SECONDARY	1
SECONDARY CT	2

Features

- wideband, 0.075 to 500 MHz
- · good return loss
- also available with surface mount gull wing (KK81) plug-in (X65) leads

CASE STYLE: W38

+RoHS Compliant

The +Suffix identifies RoHS Compliance. See our web site for RoHS Compliance methodologies and qualifications

Applications

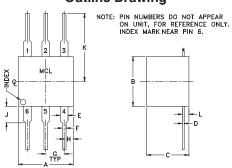
- VHF/UHF
- · impedance matching
- CATV

Transformer Electrical Specifications

Ω RATIO (Secondary/Primary)	FREQUENCY (MHz)	INSERTION LOSS*		
		3 dB MHz	2 dB MHz	1 dB MHz
1.5	0.075-500	0.075-500	0.2-100	1-50

^{*} Insertion Loss is referenced to mid-band loss, 0.4 dB tvp.

Outline Drawing



Outline Dimensions (inch)

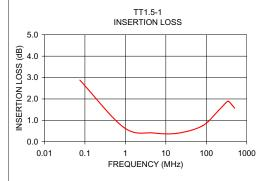
F	E	D	C	B	A
. 020	. 042	. 010	. 23	. 27	. 30
0.51	1.07	0.25	5.84	6.86	7.62
wt grams 0.50	.036 0.91	K . 31 7.87	J .09 2.29	H .05	G .100 2.54

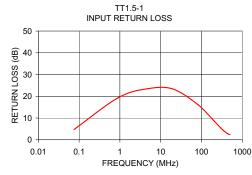
F	E	D	С	В	Α
.020	.042	.010	.23	.27	.30
0.51	1.07	0.25	5.84	6.86	7.62
wt	L	K	J	Н	G
wt grams	.036	K .31	J .09	H .05	G .100

Config. B					
0	•	•	- 0		
PRI O			—○ sec		
_	7	_	_		

Typical Performance Data

FREQUENCY (MHz)	INSERTION LOSS (dB)	INPUT R. LOSS (dB)	
0.080	2.88	4.70	
0.910	0.67	19.36	
4.940	0.41	23.51	
19.840	0.40	23.36	
81.210	0.75	16.19	
201.510	1.47	8.72	
297.470	1.80	5.38	
351.510	1.89	4.13	
439.130	1.70	2.79	
500.000	1.57	2.35	





- A. Performance and quality attributes and conditions not expressly stated in this specification document are intended to be excluded and do not form a part of this specification document.

 B. Electrical specifications and performance data contained in this specification document are based on Mini-Circuit's applicable established test performance criteria and measurement instructions.

 C. The parts covered by this specification document are subject to Mini-Circuits standard limited warranty and terms and conditions (collectively, "Standard Terms"); Purchasers of this part are entitled to the rights and benefits contained therein. For a full statement of the Standard Terms and the exclusive rights and remedies thereunder, please visit Mini-Circuits' website at www.minicircuits.com/MCLStore/terms.jsp