

The Big Deal

- Exceptional Power Handling, Up to 2W
- Wide bandwidth, DC 18 GHz
- Small Size, 2 mm x 2 mm

YAT-SERIES



CASE STYLE: MC1630

Product Overview

YAT attenuators (ROHS compliant) are fixed value, absorptive attenuators fabricated using highly repetitive MMIC processing including thin film resistors on Silicon substrates. YAT attenuator die contain throughwafer Cu metallization vias to realize low thermal resistance and wideband operation. YATs are available with nominal attenuation values of 0 to 10 dB (in 1 dB steps), and 12, 15, 20, and 30 dB. Packaged in tiny 2 mm x 2 mm MCLP[™] package fits into tiny spaces.

Key Features

Feature	Advantages		
Wideband operation, DC to 18 GHz	Supports a wide array of applications including wireless cellular, microwave communi- cations, satellite, defense and aerospace, medical broadband and optic applications.		
Small Size and simple to use (2 mm x 2 mm)	As a single chip solution, the YAT series occupies less board space than a "T" or "Pi" pad configuration, and ensures repeatable performance over wide frequency ranges.		
High Power, Up to 2W	High power handling in a small size package.		
Wide range of nominal attenuation values 0 to 10 dB (in 1 dB steps), and 12, 15, 20, and 30 dB	Small increment offering enables circuit designer to change attenuation values without motherboard redesign making the YAT series ideal for select at test application.		
MCLP™ Package	Low Inductance, repeatable transitions, excellent thermal path make the YAT series an ideal solution as an alternative to "do it yourself" resistor based attenuators.		

Notes
A. Performance and quality attributes and conditions not expressly stated in this specification document are intended to be excluded and do not form a part of this specification document.
B. Electrical specification and performance data contained in this specification document are based on Mini-Circuit's applicable established test performance criteria and measurement instructions.
C. The parts covered by this specification document are subject to Mini-Circuit's standard limited warranty and terms and conditions (collectively, "Standard Terms"). Purchasers of this part are entitled to the rights and benefits contained therein. For a full statement of the Standard Terms and the exclusive rights and remedies thereunder, please visit Mini-Circuit's website at www.minicircuits.com/MCLStore/terms.jsp





YAT-30+

Generic photo used for illustration purposes only CASE STYLE: MC1630

+RoHS Compliant The +Suffix identifies RoHS Compliance. See our web site for RoHS Compliance methodologies and qualifications

Typical Applications

- Cellular
- PCS
- communications

Product Features

miniature package MCLP[™] 2 x 2 mm

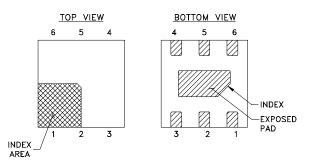
excellent attenuation accuracy & flatness

• wide bandwidth, DC-18 GHz

- radar
- defense

General Description

YAT-30+ is a 30-dB absorptive attenuator fabricated using highly repetitive MMIC process including thin film resistors on GaAs substrate. YAT-30+ attenuator die contains through-wafer Cu metallization vias to realize low thermal resistance and wideband operation. Packaged in tiny 2 mm x 2 mm MCLP[™] package fits into tiny spaces.



Pad Description

Function	Pad Number	Description
RF IN	2	RF input pad
RF-OUT	5	RF output pad
GND	1,3,4,6 Bottom Exposed pad	Connected to ground externally

Notes
A. Performance and quality attributes and conditions not expressly stated in this specification document are intended to be excluded and do not form a part of this specification document.
B. Electrical specifications and performance data contained in this specification document are based on Mini-Circuit's applicable established test performance criteria and measurement instructions.
C. The parts covered by this specification document are subject to Mini-Circuit standard limited warranty and terms and conditions (collectively, "Standard Terms"); Purchasers of this part are entitled to the rights and benefits contained therein. For a full statement of the Standard Terms and the exclusive rights and remedies thereunder, please visit Mini-Circuits' website at www.minicircuits.com/MCLStore/terms.jsp

REV. C M164464 YAT-30+ RS/CP/AM 200407 Page 2 of 2

Mini-Circuits

Electrical Specifications¹ at 25°C, 50Ω (CPW)

Parameter	Condition (GHz)	Min.	Тур.	Max.	Unit
Frequency Range		DC	—	18	GHz
	0.01	—	30	_	
Attenuation	DC - 5	28.8	30.0	31.2	dB
	5 - 15	28.9	30.5	32.5	
	15 - 18	29.7	30.9	33.8	
	DC - 5	—	1.06	1.37	
VSWR	5 - 15	—	1.47	2.10	:1
	15 - 18	—	1.42	2.10	
Input Power ²	DC - 18	_	_	1.3	W

1. Tested on Mini-Circuits test board TB-621-30+ using coplanar wave guide (CPW) input and output traces (see suggested PCB layout on page 4 of this data sheet)

2. RF Power at 25°C case temperature: 1.3 Watt. Derate linearly to 0.9 W at 85°C.

Absolute Maximum Ratings

-40°C to 85°C		
-65°C to 150°C		
1.3W		

3. Case is defined as ground lead.

Permanent damage may occur if any of these limits are exceeded.

Characterization Test Circuit

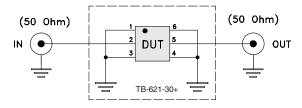
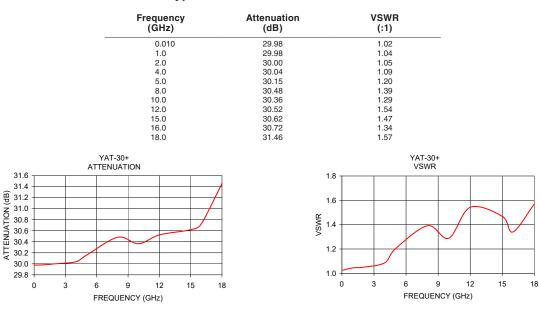


Fig 1. Block diagram of Test Circuit used for characterization, Test board TB-621-30+ Conditions: Attenuation, VSWR: Pin=-10 dBm



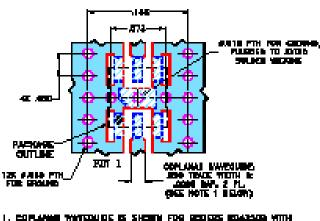
Typical Performance Data at 25°C

Notes
A. Performance and quality attributes and conditions not expressly stated in this specification document are intended to be excluded and do not form a part of this specification document.
B. Electrical specifications and performance data contained in this specification document are based on Mini-Circuit's applicable established test performance criteria and measurement instructions.
C. The parts covered by this specification document are subject to Mini-Circuit's standard limited warranty and terms and conditions (collectively, "Standard Terms"); Purchasers of this part are entitled to the rights and benefits contained therein. For a full statement of the Standard Terms and the exclusive rights and remedies thereunder, please visit Mini-Circuits' website at www.minicircuits.com/MCLStore/terms.jsp

Mini-Circuits[®]

YAT-30+

Suggested PCB Layout (PL-349)





Product Marking

NOTES	1. 2.	COPLANNE DELECTRIC FOR OTHES BOTTONI 4	WHITEOU DE Thickonsies I materialis Re of the	AT SHOWN	(FOR RED) John Dat Dath Mat (Mitmudus)	ARS ED41509 Meri 1/2 (0) Ged to be Ground Pla	VIIIH Leach Mde. Udrifieh. Ne.
			es par co Inve correct	nton lan 1971) I Land Par	ONT NITH S TTERM FREE	inarc (sour Cof Malden	ol mar Mar

Additional Detailed Technical Information

additional information is available on our dash board. To access this information click here

Data Table		
Swept Graphs		
MC1630 Plastic package, Terminal finish: Matte Tin Plate		
F108		
7" reels with 20, 50, 100, 200, 500, 1K, 2K devices.		
PL-349		
TB-621-30+		
ENV08T1		

ESD Rating

Human Body Model (HBM): 250V, Class 1A (JESD22-A114)

Machine Model (MM): 200V, Class B (JESD22-A115)

MSL Rating

Moisture Sensitivity: MSL1 in accordance with IPC/JEDEC J-STD-020D

Notes
A. Performance and quality attributes and conditions not expressly stated in this specification document are intended to be excluded and do not form a part of this specification document.
B. Electrical specifications and performance data contained in this specification document are based on Mini-Circuit's applicable established test performance criteria and measurement instructions.
C. The parts covered by this specification document are subject to Mini-Circuit's standard limited warranty and terms and conditions (collectively, "Standard Terms"); Purchasers of this part are entitled to the rights and benefits contained therein. For a full statement of the Standard Terms and the exclusive rights and remedies thereunder, please visit Mini-Circuit's website at www.minicircuits.com/MCLStore/terms.jsp

Mini-Circuits