

ASSEMBLY NOTES:

- DISPENCE SOLDER PASTE ON PCB ACCORDING TO DRAWING.
 REFLOW LdFr-245-UUH-ZXC PROGRAM WITH SMALL JIG FIXTURE.

THIRD ANGLE PROJECTION	N
	-

A0	ECO-024069	NEW RELEASE	13 JAN 2025	AL	PG
REV	ECO No.	DESCRIPTION	DATE	DR	AUTH
		REVISIONS			

ITEM NO.	PART NUMBER	DESCRIPTION	QTY.
1	BDCH-15-272+	BI DIR COUP / SURF MT / ROHS	1
2	B14-TB-863-3S+	PCB RO4003C 2.6X1.3X.032 GS266	1
3	B20-14-F34+	CONN SMA-F END LAUNCH A .089"	6
4	B18-JB-001+	WASHER SPLIT LOCK #2 ROHS	8
5	B18-HB-002+	WASHER FL#2 OD.187/ID.096 RoHS	8
6	B85-TS-537+	SPACER 2.60 X1.30 X.20 BRASS	1
7	B18-DB-038+	SCREW PAN HD #2-56 3/8"LG ROHS	8
8	B13-3902-1+	htsk, blk andz 3.00x2.60x1.00	1
9	B16-10-53+	SIL THRM LBL .60X 1.10 RoHS	1

UNLESS OTHERWISE SPECIFIED		INITIALS	DATE	MODEL:
DIMENSIONS ARE IN INCHES [MM] TOLERANCES ON:	DRAWN	AL	13 Jan 2025	T
2 PL DECIMALS ± .01	CHECKED	PG	13 Jan 2025	
3 PL DECIMALS ± .005 ANGLES + 1° 63	APPROVED	нн	13 Jan 2025	
FRACTIONS + 1/32"				1

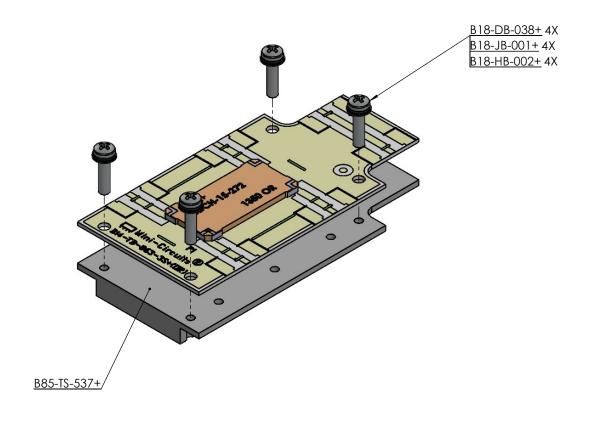
Mini-Circuits Israel

THIS DOCUMENT AND ITS CONTENTS ARE PROPERTY OF MINICIPCUTS ISRAEL LTD. EXCEPT FOR USE EXPRESS. VIOLANTEES, INTENTING, TO ITS VENDORS L'ENDES AND THE ISRAEL GOVERNMENT, MINICIRCUITS ISRAEL LTD RESERVES ALL PROPRIETARY DESIGN. USE, MANUFACTURING AND REPRODUCTION RIGHTS THERETO. THESE CONTENTS SHALL NOT BE USED, DUPLICATED OR DISCLOSED TO ANY OUTSIDE PARTY, IN WHOLE OR IN PART, WITHOUT WRITTER PERMISSION OF MINICIPCUTS ISRAEL LTD.

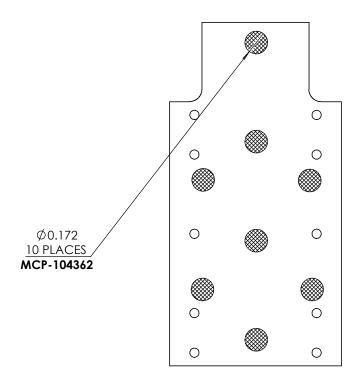
■ Mini-Circuits TB-BDCH-15-272+ Israel

ASSEMBLY DRAWING **EVALUATION BOARD FOR TB-BDCH-15-272+**

SIZE B	15542	DRAWING NO			REV:	_	
E: TB-BI	DCH-15-272 +(A0)	SCALE:	1:1	SHEET:	10	F 4	



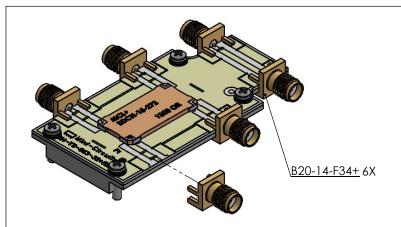
TOP VIEW SOLDER PASTE LOCATION ON PCB

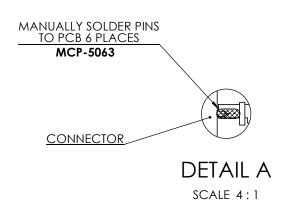


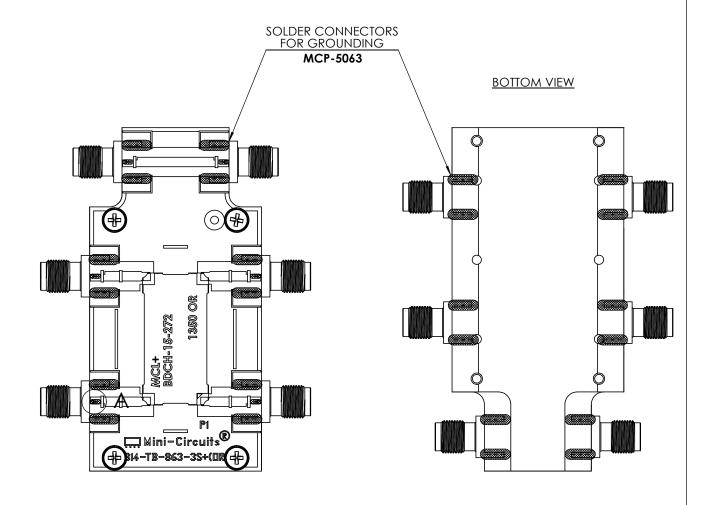
ASSEMBLY NOTES:

- DISPENCE SOLDER DOTS AS SHOWN.
 PUT PCB ON CARRIER.
 IN ORER TO PREVENT MISALIGNMENT OF THE PCB USE SCREWS TO SECURE THE PCB.

□Mini-Circuits Israel		ALL DIMENSIO	NS ARE IN	INCHES EXC	CEPT OTHERWISE	SPECIFIED
THIS DOCUMENT AND ITS CONTENTS ARE THE PROPERTY OF MINI-CIRCUITS ISRAEL LTD. EXCEPT FOR USE EXPRESSLY GRANTED, IN WRITING, TO ITS VENDORS, VENDEE AND THE ISRAELI GOVERNMENT. MINI-CIRCUITS ISRAEL LTD RESERVES ALL PROPRIETARY DESIGN, USE, MANUFACTURING AND REPRODUCTION RIGHTS	B B	CODE IDENT 15542	DRAWING NO		33-20	REV:
THERETO. THESE CONTENTS SHALL NOT BE USED, DUPLICATED OR DISCLOSED TO ANY OUTSIDE PARTY, IN WHOLE OR IN PART, WITHOUT WRITTEN PERMISSION OF MINI-CIRCUITS ISRAEL LTD.	FILE:	DCH-15-272 +(A0)	SCALE:	2:1	SHEET: 2 (OF 4





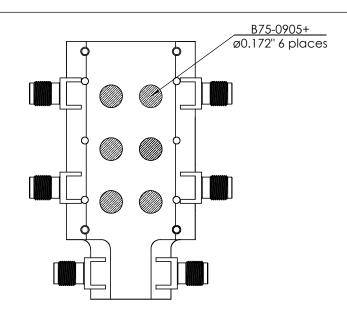


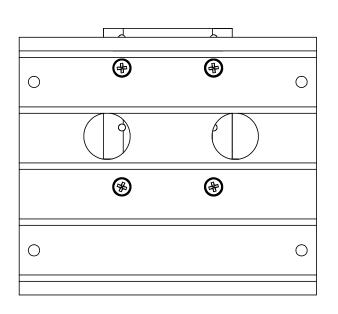
ASSEMBLY NOTES:

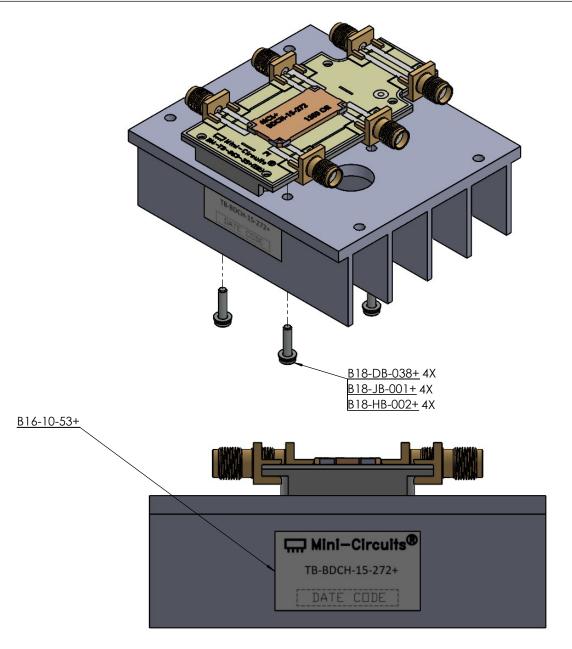
TO PREVENT GAP BETWEEN CONNECTOR FORK AND PCB, FOLLOW THESE ASSEMBLY STEPS:

- 1. SOLDER CONNECTOR FORK ON TOP SIDE OF PCB.
- SOLDER CONNECTOR FORK ON BOTTOM SIDE OF ASSEMBLY.
 SOLDER CONNECTOR CENTER PIN ON TOP SIDE OF PCB.

□Mini-Circuits Israel							SPECIFIED
THIS DOCUMENT AND ITS CONTENTS ARE THE PROPERTY OF MINI-CIRCUITS ISRAEI LTD. EXCEPT FOR USE EXPRESSLY GRANTED, IN WRITING, TO ITS VENDORS, VENDEE AND THE ISRAEL IGOVERNMENT. MINI-CIRCUITS ISRAEL LTD RESERVES AL PROPRIETARY DESIGN, USE, MANUFACTURING AND REPRODUCTION RIGHTS.	B B	15542	DRAWING NO:		33-20		REV:
THERETO. THESE CONTENTS SHALL NOT BE USED, DUPLICATED OR DISCLOSED TO ANY OUTSIDE PARTY, IN WHOLE OR IN PART, WITHOUT WRITTEN PERMISSION OF MINI-CIRCUITS ISRAEL LTD.		OCH-15-272 +(A0)	SCALE:	1:1	SHEET:	3 C)F 4







□Mini-Circuits Israel		ALL DIMENSIO	NS ARE IN INCHES	S EXCEPT OTHER	WISE S	SPECIFIED
THIS DOCUMENT AND ITS CONTENTS ARE THE PROPERTY OF MINI-CIRCUITS ISRAEL LTD. EXCEPT FOR USE EXPRESSLY GRANTED, IN WRITING, TO ITS VENDORS, VENDEE AND THE ISRAEL IG GOVERNMENT, MINI-CIRCUITS ISRAEL LTD RESERVES ALPROPRIET		15542	DRAWING NO: IL-0433-20			REV:
THERETO. THESE CONTENTS SHALL NOT BE USED, DUPLICATED OR DISCLOSED TO ANY OUTSIDE PARTY, IN WHOLE OR IN PART, WITHOUT WRITTEN PERMISSION OF MINI-CIRCUITS ISRAEL LTD.	FILE: TB-BI	BDCH-15-272 +(A0) SCALE: 2:1 SHEET:			4 OF 4	