

50Ω 18 inch DC to 18 GHz Right Angle SMA-Male to SMA-Female Bulkhead

### **THE BIG DEAL**

- Wideband frequency coverage, DC to 18 GHz
- Low Loss, 1.7 dB at 18 GHz
- Excellent Return Loss, 18 dB at 18 GHz
- · SMA-F bulkhead connector at one end
- Hand formable to almost any custom shape without special bending tools
- 6mm bend radius for tight installations
- Anti-torque nut prevents cable stress during installation
- Insulated outer jacket standard
- Connector interface, meets MIL-STD-348
- Ideal for interconnect of assembled systems

## **APPLICATIONS**

- Bulkhead connector mounts on front panel of equipment racks
- Replacement for custom bent 0.086" semi-rigid cables
- Communication receivers and transmitters
- Military and aerospace system
- · Environmental and test chambers



Generic photo used for illustration purposes only

Model No.	086-18SBSMR+		
Case Style	KP1680-18		
Connectors	Right Angle SMA-M SMA-F Bulkhead		

### +RoHS Compliant

The +Suffix identifies RoHS Compliance.

#### **PRODUCT OVERVIEW**

086-SBSMR+ Series Hand-Flex™ coaxial cables are ideal for interconnecting coaxial components and sub-assemblies in a wide range of systems, including communications, military and aerospace, environmental and test chamber systems and more. The hand-formable cable provides a minimum bend radius of 6mm to accommodate tight layouts without the need for bending tools, adapters or brackets. SMA right angle to SMA bulkhead connectors make these cables ideal for perpendicular connections run directly to the front panel of rack-mounted equipment. The connectors feature an anti-torque nut to prevent cable stress during installation and an insulated outer jacket to minimize signal leakage. They are available in a range of lengths to meet a variety of connection requirements.

### **KEY FEATURES**

Feature	Advantages			
Hand-Formable RF Cables	Facilitates the assembly of coaxial systems and sub-systems without the need for special cable-bending tools or adapters. Reduces the risk of damage during bending			
Tight Bend Radius	6mm bend-radius makes the cable ideal for connections in tight spaces and crowded layouts			
18 GHz Right-Angle SMA connector	Meets requirements of 90°connections without bending and without sacrificing high-frequency performance			
18 GHz SMA Bulkhead connector	Ideal for making secure connections directly through equipment chassis panels			
Excellent Return loss	Suitable for interconnecting a variety of RF components while minimizing VSWR ripple contribution			
Good Power Handling Capability: • 211W at 0.5 GHz • 35W at 18 GHz	Supports medium to high RF power levels used in transmit paths.			
Anti-torque nut	Reduces risk of twist damage to cable during installation			



 $50\Omega$  18 inch DC to 18 GHz Right Angle SMA-Male to SMA-Female Bulkhead

## **ELECTRICAL SPECIFICATIONS AT +25°C**

Parameter	Frequency (GHz)	Min.	Тур.	Max.	Units
Frequency Range		DC		18	GHz
Length <sup>1</sup>			18		inches
Insertion Loss	DC - 2	_	0.47	0.71	
	2 - 6	_	0.84	1.27	dB
	6 - 10	_	1.13	1.71	
	10 - 18	_	1.71	2.36	
	DC - 2	23	27	_	
Between	2 - 6	23	26	_	dB
Return Loss	6 - 10	17	23	_	
	10 - 18	16	18	_	

<sup>1.</sup> Custom sizes available, consult factory.

## **ABSOLUTE MAXIMUM RATINGS**

Parameter	Ratings		
Operating Temperature	-55°C to +105°C		
Storage Temperature	-55°C to +105°C		
	211W at 0.5 GHz		
	150W at 1 GHz		
Power Handling at +25°C, Sea Level	104W at 2 GHz		
Power nationing at +25 C, Sea Level	59W at 6 GHz		
	45W at 10 GHz		
	35W at 18 GHz		

Permanent damage may occur if any of these limits are exceeded.



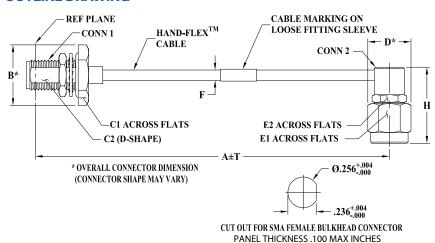
 $50\Omega$  18 inch DC to 18 GHz Right Angle SMA-Male to SMA-Female Bulkhead

### **CABLE CONSTRUCTION**



and BeCub Gold Plated (SMA-F)

## **OUTLINE DRAWING**



## OUTLINE DIMENSIONS (Inch )

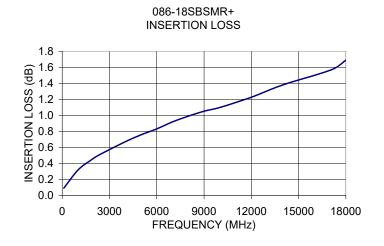
wt	Т	Н	F	E2	E1	D	C2	C1	В	Α
grams	0.15	0.634	.108	.250	.313	.36	.232	.438	.51	18.0
15.03	3.81	16.10	2.75	6.35	7.95	9.14	5.89	11.13	12.95	457.20

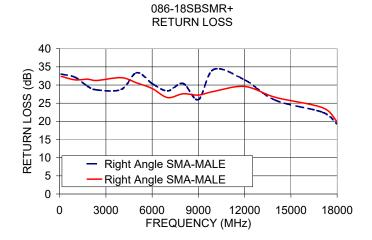


50Ω 18 inch DC to 18 GHz Right Angle SMA-Male to SMA-Female Bulkhead

### **TYPICAL PERFORMANCE DATA AND CHARTS**

Frequency (MHz)	Insertion Loss	Return Loss (dB)		
	(dB)	Right Angle SMA-Male	SMA-Female Bulkhead	
100	0.09	33.0	32.4	
1000	0.32	32.1	31.4	
1800	0.44	29.7	31.6	
2404	0.51	28.7	31.3	
4001	0.67	28.8	32.0	
5000	0.76	33.4	30.6	
6000	0.83	30.4	29.0	
7001	0.92	28.4	26.5	
8001	0.99	30.4	27.6	
9000	1.05	26.0	27.2	
10000	1.10	34.3	28.2	
12001	1.23	31.4	29.6	
14001	1.38	25.8	26.6	
17069	1.57	22.5	23.7	
18000	1.69	19.3	19.9	





#### NOTES

- A. Performance and quality attributes and conditions not expressly stated in this specification document are intended to be excluded and do not form a part of this specification document.
- B. Electrical specifications and performance data contained in this specification document are based on Mini-Circuit's applicable established test performance criteria and measurement instructions.
- C. The parts covered by this specification document are subject to Mini-Circuits standard limited warranty and terms and conditions (collectively, "Standard Terms"); Purchasers of this part are entitled to the rights and benefits contained therein. For a full statement of the standard terms and the exclusive rights and remedies thereunder, please visit Mini-Circuits' website at www.minicircuits.com/terms/viewterm.html