



THE BIG DEAL

- Wideband frequency coverage, DC to 18 GHz
- · Low Loss, 2.2 dB at 18 GHz
- Excellent Return Loss, 24 dB at 18 GHz
- Hand Formable to almost any custom shape without special bending tools
- 6mm bend radius for tight installations
- Anti-torque nut prevents cable stress during installation
- Connector interface, meets MIL-STD-348
- Ideal for interconnect of assembled systems



Case Style

Connectors SMA Male

KP1505-24

+RoHS CompliantThe +Suffix identifies RoHS Compliance. <u>ur website for methodologies and qualificati</u>

APPLICATIONS

- Replacement for custom bent 0.086" semi-rigid cables
- · Communication Receivers and Transmitters
- Military and Aerospace System
- Environmental and Test Chambers

PRODUCT OVERVIEW

The 086-SM+ Series Hand-Flex™ Coaxial Cables are ideal for interconnection of coaxial components or sub-systems. The construction includes a silver-plated copper-clad steel center conductor which maintains the shape after bending. The outer shield is copper braid, tin soaked, which minimizes signal leakage and at the same time flexible for easy bend. Dielectric is low loss PTFE. Connectors have passivated stainless-steel coupling nut over a gold plated connector body and gold plated, brass center conductor. The 086-SM+ Series Hand-Flex™ cables are available in variety of length to meet your requirements.

KEY FEATURES

Feature	Advantages					
Hand-Flex™ (Hand-formable RF cables)	The 086 Series Hand-Flex cables are hand formable making them ideal for use integrating coaxial components and sub-assemblies without the need for special cable-bending tools and alleviating the risk of damage during the bending process typical of semi-rigid coaxial cableassemblies.					
Tight bend radius	Capable of only 6mm bend radius, the 086 Hand Flex series is able to make connections in tight spaces making these cables ideal for dense system integration					
Excellent Return Loss	Minimizes signal reflection and VSWR ripple contribution.					
Good power handling capability: 211W at 0.5 GHz 35W at 18 GHz	Mini-Circuits 086 Cable series can support medium to high RF power levels enabling these cables to be used in the transmit path. NOTE: power rating is at sea-level altitudes.					
Built-in Anti-torque nut	Mini-Circuits 086 Series Hand Flex cables include an anti-torque feature to support the connector body during installation alleviating risk of stress to the connector/cable interface					
Jacketed and Unjacketed options	Standard 086 Series cables include a blue FEP insulator jacket reducing the risk of accidental shorting of DC power lines or active pins during installation and operation. Un-jacketed versions are available upon request					

PAGE 1 OF 5





ELECTRICAL SPECIFICATIONS AT 25°C

Parameter	Frequency (GHz)	Min.	Тур.	Max.	Units
Frequency Range		DC	-	18	GHz
Length ¹		24			inches
	DC - 6	-	0.28	0.77	dB
Insertion Loss	2 - 6	-	0.92	1.39	
Insertion Loss	6 -10	-	1.41	1.41	
	10 - 18	-	2.02	2.61	
	DC - 6	23	44	-	
Deturn Loop	2 - 6	23	42	-	dB
Return Loss	6 - 10	17	33	-	
	10 - 18	16	27	-	

^{1.} Custom sizes available, consult factory.

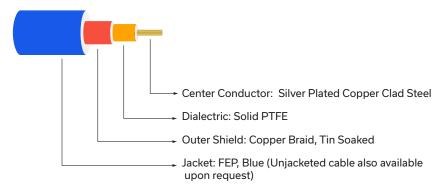
ABSOLUTE MAXIMUM RATINGS

Parameter	Ratings		
Operating Temperature	-55°C to +85°C		
Storage Temperature	-55°C to +85°C		
	211W at 0.5 GHz		
	150W at 1 GHz		
Device Handling at 25°C Coall avail	104W at 2 GHz		
Power Handling at 25°C, Sea Level	59W at 6 GHz		
	45W at 10 GHz		
	35W at 18 GHz		

Permanent damage may occur if any of these limits are exceeded.

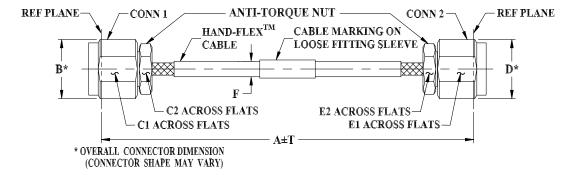


CABLE CONSTRUCTION



Connectors: Coupling Nut: Stainless Steel Passivated Body: Stainless Steel Gold Plated Center Pin: Brass, Gold Plated

OUTLINE DRAWING



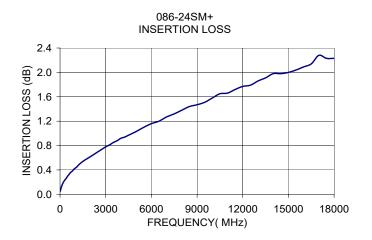
OUTLINE DIMENSIONS $\binom{lnch}{mm}$

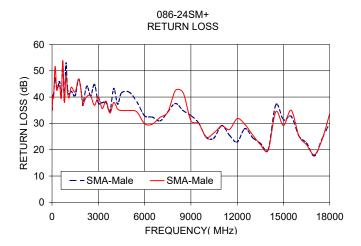
wt	T	F	E2	E1	D	C2	C1	В	Α
grams	.15	.123 Max	.250	.315	.36	.250	.315	.36	24.0
16.17	3.81	3.12 Max	6.35	8.00	9.14	6.35	8.00	9.14	609.60



TYPICAL PERFORMANCE DATA AND CHARTS

Frequency (MHz)	Insertion Loss (dB)	Return Loss (dB)		
		SMA-Male	SMA-Male	
10	0.05	35.01	35.21	
1000	0.43	43.35	41.92	
2000	0.62	36.76	37.00	
2500	0.70	40.43	40.37	
4000	0.92	43.26	37.92	
5000	1.03	41.86	34.92	
6000	1.16	32.89	29.88	
7000	1.27	30.95	32.32	
8000	1.38	37.56	42.52	
9000	1.47	33.00	31.01	
10000	1.58	24.67	24.79	
12000	1.77	22.95	31.80	
13000	1.86	24.58	25.65	
14500	1.98	37.01	34.37	
18000	2.23	30.13	33.80	










PROPER CABLE CONNECTION USING ANTI-TORQUE NUT


Mini-Circuits 086-series HandFlex™ interconnect cables are constructed with an anti-torque nut adjacent to the connector coupling nut. When used properly, this feature prevents possible damage to the cable due to torquing and twisting when tightening the cable connector.

TO PROPERLY TIGHTEN THE CABLE CONNECTOR:

1) The cable connector includes a coupling nut which rotates to fasten the connector, and an anti-torque nut, which is fixed to prevent the cable from twisting during connection.



- 2) To properly tighten the cable, use a standard 1/4-inch open end wrench to brace the anti-torque nut.
- 3) Using a 5/16-inch open end wrench, rotate the coupling nut clockwise to tighten the cable connector.



*NOTE: Mini-Circuits recommends using a 5/16-inch open end wrench calibrated to 8 inch-pounds maximum torque to prevent damage due to over-torqueing the connector.

NOTES

- A. Performance and quality attributes and conditions not expressly stated in this specification document are intended to be excluded and do not form a part of this specification document.
- B. Electrical specifications and performance data contained in this specification document are based on Mini-Circuit's applicable established test performance criteria and measurement instructions.
- C. The parts covered by this specification document are subject to Mini-Circuits standard limited warranty and terms and conditions (collectively, "Standard Terms"); Purchasers of this part are entitled to the rights and benefits contained therein. For a full statement of the standard terms and the exclusive rights and remedies thereunder, please visit Mini-Circuits' website at www.minicircuits.com/terms/viewterm.html