

10F-10M+

-Circuits 50Ω DC to 110 GHz 1.0mm-Female to 1.0mm-Male

KEY FEATURES

- Ultra-wideband, DC to 110GHz
- Low Insertion Loss, 0.32 dB Typ.
- Straight Body
- Excellent VSWR, 1.10:1 Typ.



Generic photo used for illustration purposes only

PRODUCT OVERVIEW

Mini-Circuits' 10F-10M+ is a coaxial 1.0mm Female to 1.0mm Male adapter supporting a wide range of applications from DC to 110 GHz. This model provides excellent VSWR and low insertion loss versus frequency. The 10F-10M+ features passivated stainless-steel construction and measures only 0.49" in length.

ELECTRICAL SPECIFICATIONS AT +25°C

Parameter	Condition (GHz)	Min.	Тур.	Max.	Units
Frequency Range		DC		110	GHz
Insertion Loss	0.01-30	_	0.22	0.68	
	30-60	_	0.30	0.68	dB
	60-90	_	0.34	0.68	
	90-110	_	0.43	0.68	
VSWR	0.01-30	_	1.06	1.25	
	30-60	_	1.08	1.25	:1
	60-90	_	1.09	1.25	
	90-110	_	1.16	1.25	

Absolute Maximum Ratings are on page 3.

www.minicircuits.com P.O. Box 350166, Brooklyn, NY 11235-0003 (718) 934-4500 sales@minicircuits.com



Adapter

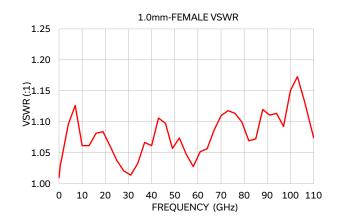
COAXIAL

DC to 110 GHz 50Ω

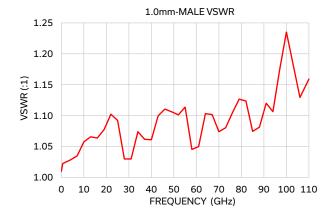
1.0mm-Female to 1.0mm-Male

TYPICAL PERFORMANCE GRAPHS





10F-10M+







uits 50Ω DC to 110 GHz 1.0mm-Female to 1.0mm-Male

ABSOLUTE MAXIMUM RATINGS¹

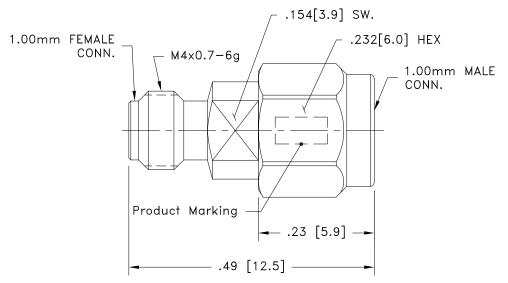
Parameter	Ratings
Operating Case Temperature	+10 °C to +40 °C
Storage Temperature	+10 °C to +40 °C

1. Permanent damage may occur if any of these limits are exceeded.

CONNECTOR SPECIFICATIONS

Description	Connector 1	Connector 2	
Connector Type	1.0mm Female	1.0mm Male	
Orientation	Straight	Straight	

CASE STYLE DRAWING



Weight: 1.5 grams Dimensions are in inches [mm]. Tolerances:2 Pl.±.03; 3 Pl.±.015 inches

PRODUCT MARKING*: 10F-10M+

*Marking may contain other features or characters for internal lot control.

ADDITIONAL INFORMATION IS AVAILABLE ON OUR DASHBOARD

CLICK HERE

	Data
Performance	Graphs
	S-Parameter (S2P Files) Data Set (.zip file)
Case Style	DJ3474-1
RoHs Status	Compliant
Environmental Ratings	ENV127T1

NOTES

- A. Performance and quality attributes and conditions not expressly stated in this specification document are intended to be excluded and do not form a part of this specification document.
- B. Electrical specifications and performance data contained in this specification document are based on Mini-Circuit's applicable established test performance criteria and measurement instructions.
- C. The parts covered by this specification document are subject to Mini-Circuits standard limited warranty and terms and conditions (collectively, "Standard Terms"); Purchasers of this part are entitled to the rights and benefits contained therein. For a full statement of the standard terms and the exclusive rights and remedies thereunder, please visit Mini-Circuits' website at www.minicircuits.com/terms/viewterm.html

Mini-Circuits