

mored Test Cable **APC-4FT-SMNM+**

DC to 18 GHz SMA-Male to N-Male

THE BIG DEAL

- · Wideband coverage, DC to 18 GHz
- Extra rugged construction includes protective shield and strain relief for longer life
- Stainless steel connectors for long mating-cycle life
- Useful over temperature range, -55°C to 105°C
- Triple shield cable for excellent shielding effectiveness
- Superior stability of insertion loss, VSWR & phase vs. flexing
- 6 month guarantee*



- High volume production test stations
- Research & development labs
- Environmental & temperature test chambers
- Replacement of OEM test port cables
- Field RF testing



Generic photo used for illustration purposes only

Model No.	. APC-4FT-SMNM+			
Case Style	HW1223-4			
Connectors	SMA-Male to N-Male			

+RoHS Compliant

The +Suffix identifies RoHS Compliance

Product Guarantee*

Mini-Circuits' will repair or replace your test cable at its option if the connector attachment fails within $\underline{\rm six}$ months of shipment. This guarantee excludes cable or connector interface damage from misuse or abuse.

PRODUCT OVERVIEW

Mini-Circuits' APC-4FT-SMNM+ is a wideband, armored test cable supporting a wide range of applications from DC to 18 GHz. APC-series test cables feature extra-rugged, crush resistant construction, ideal for demanding production floor environments where heavy machinery is used. This model is 4 ft. in length with SMA-Male to N-Male connectors and provides low insertion loss, excellent return loss, and superior stability of insertion loss, VSWR, and phase versus flexure. Like all Mini-Circuits test cables, the APC-4FT-SMNM+ has been performance qualified to 20,000 bend cycles and comes with our 6 month guarantee.*

KEY FEATURES

Feature	Advantages
Wideband, DC to 18 GHz	Covers a wide range of test applications.
Extra-rugged, crush-resistant armored construction	Provides superior durability and reliability in high-volume production test floor environments where heavy machinery is used and cables are often subjected to mechanical stress.
Excellent stability of Insertion Loss, VSWR and Phase versus Flexure	Reliable performance in a wide range of configurations and in demanding environments where frequent bending is required.
Low Insertion Loss and Excellent Return Loss	Allows accurate measurement with minimal compensation for the effects of the cable connection.
SMA-Male to N-Male Connectors	Interfaces between equipment with SMA and N-Type connectors without the need for additional adapters.



Armored Test Cable APC-4FT-SMNM+

4FT DC to 18 GHz SMA-Male to N-Male

ELECTRICAL SPECIFICATIONS AT +25°C

Parameter	Frequency (GHz)	Min.	Тур.	Max.	Units
Frequency range		DC		18	GHz
Length			4		FT
	DC - 2.5	_	0.8	1.05	dB
Insertion Loss	2.5 - 6	_	1.33	1.65	
	6 - 12	_	2.0	2.45	
	12 - 18	_	2.55	3.15	
	DC - 2.5	23	30	_	
Data and a second	2.5 - 6	20	30	_	
Return Loss	6 - 12	17	27	_	dB
	12 - 18	17	22	_	

ABSOLUTE MAXIMUM RATINGS

Parameter	Ratings			
Operating Temperature	-55°C to +105°C			
Storage Temperature	-55°C to +105°C			
	891 W Max at 0.4 GHz			
	539 W Max at 1 GHz			
Danier Handling at 250C	363 W Max at 2 GHz			
Power Handling at 25°C	180 W Max at 6 GHz			
	117 W Max at 12 GHz			
	88 W Max at 18 GHz			
Shield Effectiveness	>100 dB			

Permanent damage may occur if any of these limits are exceeded.

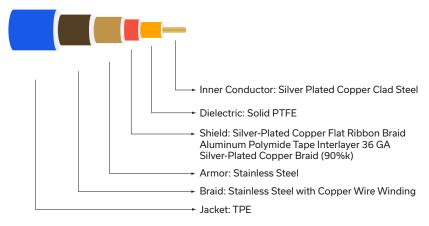




Armored Test Cable APC-4FT-SMNM+

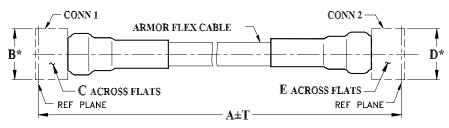
50Ω 4FT DC to 18 GHz SMA-Male to N-Male

CABLE CONSTRUCTION



Connectors:
Passivated stainless steel
Captive contact
Thick wall interface (SMA)
Gold plated beryllium copper center contacts
PTFE dielectric

OUTLINE DRAWING



* OVERALL CONNECTOR OR CABLE & BOOT DIMENSION (CONNECTOR SHAPE MAY VARY)

OUTLINE DIMENSIONS (Inch)

	Α	В	С	D	E		T	wt
Feet	Meters	.70	.312	.88	.750	Feet	Meters	grams
4	1.22	17.78	7.92	22.35	19.05	0.12	0.04	377

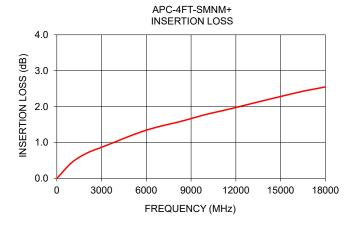


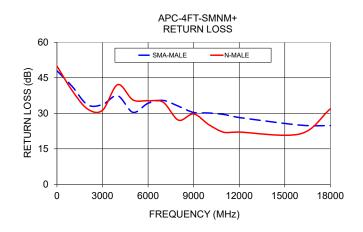
Armored Test Cable APC-4FT-SMNM+

 50Ω 4FT DC to 18 GHz SMA-Male to N-Male

TYPICAL PERFORMANCE DATA

Frequency	Insertion Loss (dB)	Return Loss (dB)		
(MHz)		SMA-Male	N-Male	
10	0.01	47.88	49.85	
1000	0.44	41.37	39.60	
2000	0.70	33.64	31.89	
3000	0.87	33.68	31.26	
4000	1.03	37.41	42.11	
5000	1.20	30.40	35.66	
6000	1.34	34.24	35.30	
7000	1.46	35.43	34.64	
8000	1.56	32.99	27.11	
9000	1.67	30.34	29.73	
10000	1.78	30.13	25.18	
11000	1.88	29.50	21.96	
12000	1.98	28.22	22.05	
16000	2.38	25.01	21.29	
18000	2.55	24.78	31.87	





NOTES

- A. Performance and quality attributes and conditions not expressly stated in this specification document are intended to be excluded and do not form a part of this specification document.
- B. Electrical specifications and performance data contained in this specification document are based on Mini-Circuit's applicable established test performance criteria and measurement instructions.
- C. The parts covered by this specification document are subject to Mini-Circuits standard limited warranty and terms and conditions (collectively, "Standard Terms"); Purchasers of this part are entitled to the rights and benefits contained therein. For a full statement of the standard. Terms and the exclusive rights and remedies thereunder, please visit Mini-Circuits' website at www.minicircuits.com/MCLStore/terms.jsp

