Precision Fixed Attenuator

BW-S3W10+

DC to 12400 MHz 50Ω 10W

The Big Deal

- Wideband, DC to 12.4 GHz
- Outstanding attenuation flatness
- Excellent VSWR, 1.15 typ up to 12.4 GHz



CASE STYLE: DC737-1

Product Overview

The BW-S3W10+ is a precision fixed attenuator operating over a wide frequency range with excellent flatness of attenuation. Precise attenuation excellent VSWR 1.15:1 typ and passivated stainless steel construction make these models ideal solutions for systems requiring precise attenuation across very wide frequency range.

Key Features

Feature	Advantages		
Wideband, DC to 12.4 GHz	Ideal for an exceptionally wide variety of applications.		
Excellent VSWR, 1.15 dB typ up to 12.4 GHz	Efficient power utilization with low power reflected back to source.		
Outstanding attenuation flatness, ±0.3	Provides precise, consistent attenuation across the entire frequency band, ideal for broadband and multi-band usage.		
Passivated stainless steel connectors	Rugged construction withstands harsh environmental conditions for high reliability and long life of use.		

A. Performance and quality attributes and conditions not expressly stated in this specification document are intended to be excluded and do not form a part of this specification document.

B. Electrical specifications and performance data contained in this specification document are based on Mini-Circuit's applicable established test performance criteria and account are subject to Mini-Circuit's attacked by this specification document are subject to Mini-Circuit's attacked by the standard Ferrormance and updany attributes and contained in this specification document are based on Mini-Circuit's applicable established test performance criteria and measurement instructions. The parts covered by this specification document are subject to Mini-Circuits standard limited warranty and terms and conditions (collectively, "Standard Terms"); Purchasers of this part are entitled to the rights and benefits contained therein. For a full statement of the Standard Terms and the exclusive rights and remedies thereunder, please visit Mini-Circuits' website at www.minicircuits.com/MCLStore/terms.jsp

Precision Fixed Attenuator

BW-S3W10+

50Q

10W

3dB

DC to 12.4 GHz

Maximum Ratings

Operating Temperature -55°C to 100°C -55°C to 100°C** Storage Temperature

**With mated connectors. Unmated, 85°C max

Permanent damage may occur if any of these limits are exceeded.

Features

• DC to 12.4 GHz

Applications

 matching instrumentation • test set-ups

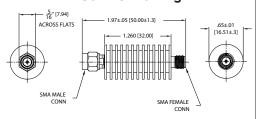
- precise attenuation
- excellent VSWR, 1.07 typ
- · Passivated stainless steel SMA male and female connectors

Model Connectors SMA-Fem to SMA-Male BW-S3W10+

+RoHS Compliant

The +Suffix identifies RoHS Compliance. See our web site for RoHS Compliance methodologies and qualifications

Outline Drawing



Weight: 9.1 Grams

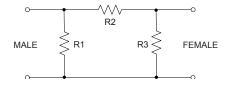
s are in inches (mm). Tolerances: 2 Pl.±.03; 3 Pl.±.010

Electrical Specifications at 25°C

Parameter	Condition (GHz)	Min.	Тур.	Max.	Unit
Frequency Range		DC	_	12.4	GHz
Attenuation1	DC - 8	2.55	3	3.45	dB
Attenuation ¹	8 - 12.4	2.55	3	3.80	
	DC - 8	_	1.07	1.20	
VSWR	8 - 11	_	1.14	1.30	:1
	11-12.4		1.18	1.40	
Input Power ²	DC - 12.4	_	_	10	W

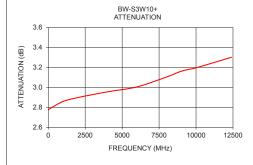
- 1. At 25°C, accuracy includes frequency and power variations. Temperature coefficient for attenuation: 0.0015 dB/dB/°C typ.
- 2. Max. power at 25°C ambient, derate linearly to 3.25W at 100°C. Peak power 500W max. 5µsec. pulse width, 100Hz PRF.

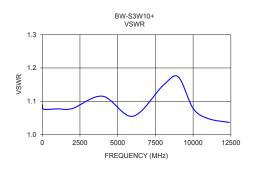
Simplified Electrical Schematic



Typical Performance Data

Frequency (MHz)	Attenuation (dB)	VSWR (:1)
10	2.78	1.09
100	2.79	1.08
1000	2.86	1.08
2000	2.90	1.08
4000	2.96	1.12
6000	3.01	1.05
8000	3.10	1.15
9000	3.16	1.17
10000	3.20	1.08
11000	3.24	1.05
12400	3.30	1.04





A. Performance and quality attributes and conditions not expressly stated in this specification document are intended to be excluded and do not form a part of this specification document.

B. Electrical specifications and performance data contained in this specification document are based on Mini-Circuit's applicable established test performance criteria and measurement instructions.

C. The parts covered by this specification document are subject to Mini-Circuits standard limited warranty and terms and conditions (collectively, "Standard Terms"); Purchasers of this part are entitled to the rights and benefits contained therein. For a full statement of the Standard Terms and the exclusive rights and remedies thereunder, please visit Mini-Circuits' website at www.minicircuits.com/MCLStore/terms.jsp