

DC to 50 GHz Low Loss

Maximum Ratings

maximum mating	3			
Operating Temperature	-4	0°C	to +70°C	
Storage Temperature	-5	5°C	to +85°C	
Power Handling at 25°C,	54W	at	2 GHz	
Sea Level	17W	at	18 GHz	
	13W	at 2	26.5 GHz	
	11W	at	40 GHz	
	7W	at	50 GHz	
Permanent damage may occur if any of these limits are exceeded.				

Features

- low insertion loss
- stainless steel 50 GHz connector for long mating-cycle life
- good amplitude and phase stability vs flexing over frequency
- 50 GHz connector mates with 2.4 mm, V*

Applications

- military and defense applications
- · research & development labs
- field RF testing
- environmental and temperature test chambers

E50-2FT-VMVM+



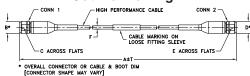
CASE STYLE: RG2513-2

Connectors	Model
2.4mm Male	E50-2FT-VMVM+

+RoHS Compliant

The +Suffix identifies RoHS Compliance. See our web site for RoHS Compliance methodologies and qualifications

Outline Drawing



Outline Dimensions (inch)

-	Α.	В	С	D	E	F		T	wt	
Feet	Meters	0.36	.312	0.36	.312	.100	Inch	MM	grams	
2.00	0.61	9.14	7.92	9.14	7.92	2.54	+.50/-0	+12.7/-0	36	

Cable Construction

Center Conductor: Solid SPC Dielectric: Foamed PTFE Outer Conductor: SPC Strip Outer shield: SPC Braid FEP (Color may vary)

Electrical Specifications at 25°C

Parameter	Condition (GHz)	Min.	Тур.	Max.	Units	
Frequency Range		DC		50	GHz	
Length		2			FT	
Insertion Loss	DC - 18	_	1.9	2.3	dB	
	18 - 26.5	_	2.4	2.9		
	26.5 - 40	_	3.0	3.9		
	40 - 50	_	3.5	4.5		
	DC - 18	19	20	_		
Return Loss	18 - 26.5	17	20	_	dB	
	26.5 - 40	16	18	_		
	40 - 50	15	17			

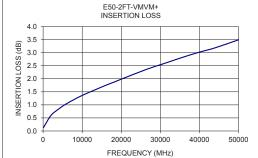
^{*}V Connector is a trademark of Anritsu Custom sizes available, consult factory.

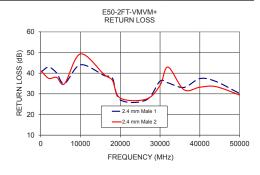
Typical Performance Data

Frequency (MHz)	Insertion Loss (dB)	Return Loss (dB)	
		2.4 mm Male 1	2.4 mm Male 2
100	0.13	40.6	41.1
2000	0.59	42.9	37.5
4000	0.84	40.1	38.0
6000	1.04	35.0	34.9
10000	1.36	44.0	49.3
16000	1.75	38.8	39.2
18000	1.86	37.7	36.6
20000	1.98	27.1	27.9
26500	2.36	27.0	27.4
30000	2.53	36.1	34.1
32000	2.63	35.3	43.0
36000	2.83	33.1	32.0
40000	3.02	37.4	33.2
44000	3.18	36.0	33.5
50000	3.49	30.2	29.5

Product Guarantee

Mini-Circuits® will repair or replace your test cable at its option if the connector attachment fails within \underline{six} months of shipment. This guarantee excludes cable or connector interface damage from misuse or abuse.





- A. Performance and quality attributes and conditions not expressly stated in this specification document are intended to be excluded and do not form a part of this specification document.

 B. Electrical specifications and performance data contained in this specification document are based on Mini-Circuit's applicable established test performance criteria and measurement instructions.

 C. The parts covered by this specification document are subject to Mini-Circuits standard limited warranty and terms and conditions (collectively, "Standard Terms"); Purchasers of this part are entitled to the rights and benefits contained therein. For a full statement of the Standard Terms and the exclusive rights and remedies thereunder, please visit Mini-Circuits' website at www.minicircuits.com/MCLStore/terms.jsp