FL086 Model Series

DC to 18 GHz 50Ω

The Big Deal

- Flexible
- Tight Bend Radius, 6mm
- Excellent Return Loss and Insertion Loss
- Ideal for interconnect of assembled systems



CASE STYLE: SE2635-XX

XX= cable length in inches

Product Overview

The FL086 Series Flexible Coaxial Cables are ideal for interconnection of coaxial components or sub-systems. The construction includes a silver-plated copper-clad steel center conductor. The outer shield is copper braid, tin soaked, which minimizes signal leakage and at the same time flexible for easy bend. Dielectric is low loss PTFE. SMA-Male connector have passivated stainless-steel coupling nut over a gold plated body with a gold plated brass center conductor. N-Male connector have brass coupling nut over a Nickle plated body with a gold plated brass center conductor. The FL086 Series Flexible cables are available in variety of length to meet your requirements.

Key Features

Feature	Advantages
Flexible RF Cables	The FL086 Series Flexible cables are ideal for use integrating coaxial components and sub-assemblies without the need for special cable-bending tools and alleviating the risk of damage during the bending process typical of semi-rigid coaxial cable assemblies.
Tight Bend Radius: 6mm	Capable of only 6mm bend radius, the FL086 Flexible series is able to make connections in tight spaces making these cables ideal for dense system integration
Excellent Return loss • 29 dB typ. at 6 GHz • 25 dB typ. at 18 GHz	The FL086 Series Flexible Cables are ideally suited for interconnecting a wide variety of RF components while minimizing VSWR ripple contribution due to mating cables & connectors.
Good Power Handling Capability: • 57W at 0.5 GHz • 33W at 18 GHz	Mini-Circuits FL086 Cable series can support medium to high RF power levels enabling these cables to be used in the transmit path. NOTE: power rating is at sea-level altitudes.

A. Performance and quality attributes and conditions not expressly stated in this specification document are intended to be excluded and do not form a part of this specification document.

B. Electrical specifications and performance data contained in this specification document are based on Mini-Circuit's applicable established test performance criteria and measurement instructions.

C. The parts covered by this specification document are subject to Mini-Circuit standard limited warranty and terms and conditions (collectively, "Standard Terms"); Purchasers of this part are entitled to the rights and benefits contained therein. For a full statement of the Standard Terms and the exclusive rights and remedies thereunder, please visit Mini-Circuits website at www.minicircuits.com/MCLStore/terms.jsp

Coaxial Cable

FL086-24SMNM+

24 inch DC to 18 GHz

Maximum Ratings

waxiiiuiii itatiiigs					
Operating Temperature	-58	5°C	to 105°C		
Storage Temperature	-58	5°C	to 105°C		
Power Handling at 25°C,	198W	at	0.5 GHz		
Sea Level	140W	at	1 GHz		
	99W	at	2 GHz		
	57W	at	6 GHz		
	45W	at	10 GHz		
	33W	at	18 GHz		

Permanent damage may occur if any of these limits are exceeded.

- · Wideband frequency coverage, DC to 18 GHz
- Low Loss, 1.83 dB typ. at 18 GHz
- Excellent Return Loss, 25 dB typ. at 18 GHz
- Flexible
- 6mm bend radius for tight installations
- · Insulated outer jacket standard
- Connector interface, meets MIL-STD-348
- · Ideal for interconnect of assembled systems

Applications

- Replacement for custom bent 0.086" semi-rigid cables
- Communication receivers and transmitters
- · Military and aerospace systems
- · Environmental and test chambers
- · Test accessory

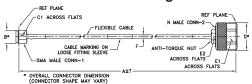
CASE STYLE: SE2635-24

Connectors	Model
SMA-Male - N-Male	FL086-24SMNM+

+RoHS Compliant

The +Suffix identifies RoHS Compliance. See our web site for RoHS Compliance methodologies and qualifications

Outline Drawing




Outline Dimensions (inch)

Α	В	C1	C2	D	E1
24.0	.36	.313		.88	.750
609.60	9.14	7.95		22	19.05
E2	F		т		wt
E2 .375	F 0.106±.0	004	T 0.15		wt grams

E1	D	G2	C1	В	А
.750	.88		.313	.36	24.0
19.05	22		7.95	9.14	609.60
wt		т		F	E2
grams		0.15	004	0.106±.0	.375
48.74		3.81).1	2.64±0	9.5

Cabla	Construction



- Body: Stainless Steel Gold Plated Center Pin: Brass, Gold Plated
- N-Male Connector: Coupling Nut: Brass, Nickel Plated

- Coupling Nut: Stainless Steel Passivated

- Body: Brass, Nickel Plated Center Pin: Brass, Gold Plated

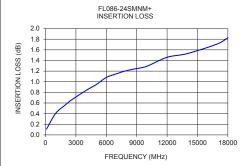
Electrical Specifications at 25°C

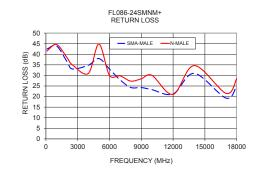
Parameter	Condition (GHz)	Min.	Тур.	Max.	Unit
Frequency Range		DC		18	GHz
Length ¹			24		inches
	DC - 2	_	0.4	0.9	dB
Insertion Loss	2 - 6	_	0.7	1.6	
	6 - 10	_	1.1	2.1	
	10 - 18	_	1.4	2.9	
Return Loss	DC - 2	23	45	_	
	2 - 6	23	38	_	dB
	6 - 10	18	31	_	
	10 - 18	18	26	_	

1. Custom sizes available, consult factory.

Typical Performance Data

Frequency (MHz)	Insertion Loss (dB)	Return Loss (dB)		
		SMA-Male	N-Male	
100	0.11	42.5	41.6	
1000	0.41	44.0	44.6	
2000	0.57	36.5	38.4	
2500	0.65	33.0	35.0	
4000	0.84	34.8	30.9	
5000	0.95	38.0	44.9	
6000	1.08	33.0	30.0	
7000	1.15	27.9	29.8	
8000	1.21	24.3	27.3	
9000	1.25	24.3	28.4	
10000	1.29	23.3	30.1	
12000	1.46	21.2	21.1	
14000	1.53	31.0	34.7	
17000	1.71	19.3	21.5	
18000	1.83	25.2	28.4	





- A. Performance and quality attributes and conditions not expressly stated in this specification document are intended to be excluded and do not form a part of this specification document.

 B. Electrical specifications and performance data contained in this specification document are based on Mini-Circuit's applicable established test performance criteria and account are subject to Mini-Circuit's attacked. Ferrormance and updany authorities and contained in this specification document are based on Mini-Circuit's applicable established test performance criteria and measurement instructions. The parts covered by this specification document are subject to Mini-Circuit's standard limited warranty and terms and conditions (collectively, "Standard Terms"); Purchasers of this part are entitled to the rights and benefits contained therein. For a full statement of the Standard Terms and the exclusive rights and remedies thereunder, please visit Mini-Circuits' website at www.minicircuits.com/MCLStore/terms.jsp