

RF SP4T Switch Matrix RC-1SP4T-40

50Ω DC to 40 GHz 2.92mm-Female

THE BIG DEAL

- Mechanical SP4T switch
- Excellent performance to 40 GHz
- · High reliability, 2 million switch cycles
- 5W power rating (cold switching)



CASE STYLE: MR2935



DOWNLOAD SOFTWARE PACKAGE

RoHS Compliant
See our website for RoHS Compliance
methodologies and qualifications

APPLICATIONS

- 5G node / device testing
- Automated test equipment
- Fail-safe / redundancy switching

PRODUCT OVERVIEW

Mini-Circuits' RC-1SP4T-40 is an electro-mechanical SP4T switch operating over an extremely wide bandwidth, from DC to 40 GHz with high isolation and low insertion loss. The absorptive switch is of a failsafe and break-before-make-configuration, with a minimum lifetime of 2 million switching cycles per switch position, when used within the noted specifications.

The switch box is constructed in a compact, rugged metal case (5.5 x 6.0 x 2.75") with all 2.92 mm (f) RF connectors on the front panel. The switches are controlled via USB or Ethernet, allowing control directly from a PC, or remotely over a network. Full software support is provided, including our user-friendly GUI application for Windows and a full API with programming instructions for Windows and Linux environments (both 32-bit and 64-bit systems).

KEY FEATURES

Feature	Advantages
Mechanical SP4T switch	Mechanical absorptive switches provide high reliability, repeatable high performance and internal terminations of input signals on the disconnected paths
Operation from DC to 40 GHz	Supports a wide range of RF test and signal routing applications, including 2G, 3G, 4G and 5G, with a single device.
Break-before-make configuration	Prevents a momentary connection of the old and new signal paths, reducing the inconsistent transient effects that could otherwise be observed during switching
USB & Ethernet control	USB HID and Ethernet (HTTP / Telnet) interfaces provide easy compatibility with a wide range of software setups and programming environments
Full software support	User friendly Windows GUI (graphical user interface) allows manual control straight out of the box, while the comprehensive API (application programming interface) with examples and instructions allows easy automation in most programming environments



RF SP4T Switch Matrix RC-1SP4T-40

50Ω DC to 40 GHz 2.92mm-Female

ELECTRICAL SPECIFICATIONS AT 25°C

Parameter	Conditions (GHz)	Min.	Тур.	Max.	Units	
Frequency Range		DC		40	GHz	
	DC - 6	_	0.1	0.20		
Insertion Loss	6 - 18	_	0.2	0.50	dB	
Insertion Loss	18 - 26.5	_	0.3	0.70	ив	
	26.5 - 40	_	0.6	1.10		
	DC - 6	70	80	_		
Isolation	6 - 18	60	80	_	dB	
Isolation	18 - 26.5	55	75	_	ав	
	26.5 - 40	50	65	_		
	DC - 6	_	1.05	_		
VSWR	6 - 18	_	1.25	_	:1	
VSVVR	18 - 26.5	_	1.30	_	.1	
	26.5 - 40	_	1.50	_		
Switching Time	_	_	25	_	ms	
	DC - 18	_	_	20		
RF Input Power (Cold Switching) ¹	18 - 26.5	_	_	10	W	
	26.5 - 40	_	_	5		
Conitale Lifetime - (man Conitale)	100mW hot switching ²	2	_	_	million cycles	
Switch Lifetime (per Switch)	1W hot switching	_	1	_		
Rated Voltage	24VDC input	23	24	25	\ \ \ \ \ \ \ \ \ \ \ \ \ \ \ \ \ \ \	
	USB port	_	5	_	V	
Rated Current (24V DC Input)	State 1-4	_	330	_	mA	
	State 0	_	90	120		
Rated Current (USB)		_	10	20	mA	

^{1.} Maximum power for any connected through path as stated; maximum power into any internal termination is 1W per port, 3W total per switch

ABSOLUTE MAXIMUM RATINGS

Parameters	Ratings
Operating Temperature	0°C to 40°C
Storage Temperature	-15°C to 85°C
Supply Voltage	26V

^{2.} Hot switching powers above this level will degrade the switch lifetime

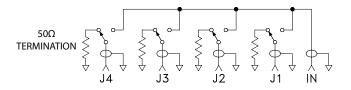


SP4T Switch Matrix RC-1SP4T-40

50Ω DC to 40 GHz 2.92mm-Female

SWITCHING CONFIGURATION:

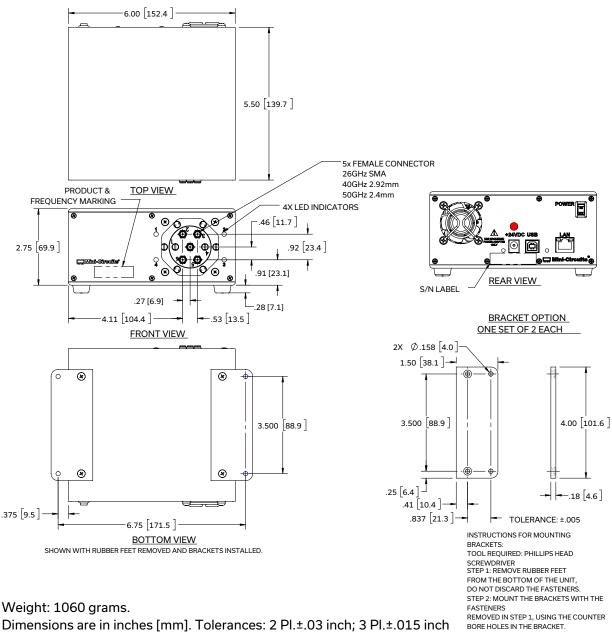
- Normally open (all port disconnected)
- Absorptive (internal terminations on ports J1-J4)



CONNECTIONS

Port Name	Connector Type
RF Switch A (Com,1,2,3&4)	2.92 mm female
USB	USB type-B
Ethernet / LAN	RJ45
24V _{DC} Input	2.1mm center positive DC socket

OUTLINE DRAWING (MR2935)

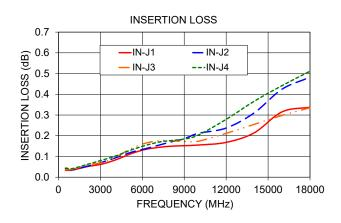


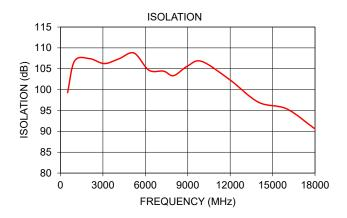


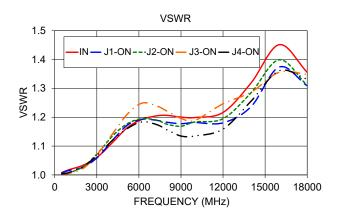
RF SP4T Switch Matrix RC-1SP4T-40

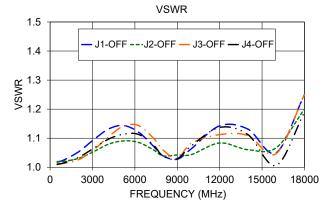
50Ω DC to 40 GHz 2.92mm-Female

TYPICAL PERFORMANCE DATA (PER SWITCH)











RF SP4T Switch Matrix RC-1SP4T-40

50Ω DC to 40 GHz 2.92mm-Female

SOFTWARE SPECIFICATIONS

SOFTWARE & DOCUMENTATION DOWNLOAD:

- Mini-Circuits' full software and support package including user guide, Windows GUI, DLL files, programming manual and examples can be downloaded free of charge from: https://www.minicircuits.com/softwaredownload/rfswitchcontroller.html
- Please contact testsolutions@minicircuits.com for support

MINIMUM SYSTEM REQUIREMENTS:

Parameter	Requirements		
Interface	USB HID & Ethernet (HTTP & Telnet)		
System	GUI	Windows 98 or later	
	USB API DLL Windows 98 or later and programming environment with ActiveX or .NET support		
Requirements	USB Direct Programming	Linux, Windows 98 or later	
	Ethernet	Windows, Linux or Mac computer with a network port and Ethernet TCP/IP support	
Hardware	Pentium II or later with 256 MB RAM		

APPLICATION PROGRAMMING INTERFACE (API) ETHERNET SUPPORT:

- Simple ASCII / SCPI command set for attenuator control
- Communication via HTTP or Telnet
- Supported by most common programming environments

USB SUPPORT (WINDOWS):

- ActiveX COM DLL file for creation of 32-bit programs
- .NET library DLL file for creation of 32 / 64-bit programs
- Supported by most common programming environments (refer to application note AN-49-001 for summary of suported environments)

USB SUPPORT (LINUX):

Direct USB programming using a series of USB interrupt codes

Full programming instructions and examples available for a wide range of programming environments / languages.

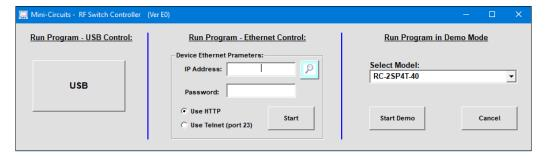


RF SP4T Switch Matrix RC-1SP4T-40

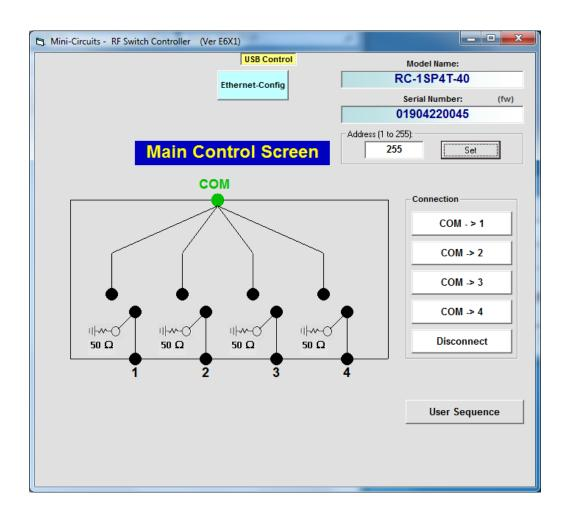
50Ω DC to 40 GHz 2.92mm-Female

GRAPHICAL USER INTERFACE (GUI) FOR WINDOWS - KEY FEATURES

- Connect via USB or Ethernet
- Run GUI in "demo mode" to evaluate software without a hardware connection



- View and set switch states at the click of a button
- Configure and run timed switching sequences
- Set start-up switch state
- Configure Ethernet IP settings





RF SPDT Switch Matrix RC-1SPDT-40

50Ω DC to 40 GHz 2.92mm-Female

ORDERING INFORMATION

Please contact Mini-Circuits' Test Solutions department for price and availability: testsolutions@minicircuits.com

Model	Description
RC-1SP4T-40	USB & Ethernet controlled SP4T switch matrix

Included Accessories	Part No.	Description
	AC/DC-24-3W1	AC/DC 24V _{DC} Grounded Power Adaptor. Operating temperature: 0°C to +40°C, I _{Max} =2.5A
See Below	CBL-3W1-XX	AC Power Cord (Select one power cord from below with each Switch Matrix box)
	USB-CBL-AB-3+	2.7 ft (0.8 m) USB Cable: USB type A(Male) to USB type B(Male)

AC Power Cords ³	Part No.	Description
	CBL-3W1-US	Power Cord for United States
-	CBL-3W1-EU	Power Cord for Europe
4	CBL-3W1-UK	Power Cord for United Kingdom
3	CBL-3W1-AU	Power Cord for Australia and China
•	CBL-3W1-IL	Power Cord for Israel

 $[\]textbf{3. If you need a Power cord for a country not listed please contact } \textbf{testsolutions} \\ @minicircuits.com$

OPTIONAL ACCESSORIES

USB-CBL-AB-3+	2.7 ft (0.8 m) USB Cable: USB type A(Male) to USB type B(Male)
USB-CBL-AB-7+	6.8 ft (2.1 m) USB Cable: USB type A(Male) to USB type B(Male)
USB-CBL-AB-11+	11 ft (3.4 m) USB Cable: USB type A(Male) to USB type B(Male)
CBL-RJ45-MM-5+	5 ft (1.5 m) Ethernet cable: RJ45(Male) to RJ45(Male) Cat 5E cable
BKT-272-08+	Bracket (One set of 2 each)

NOTES

- A. Performance and quality attributes and conditions not expressly stated in this specification document are intended to be excluded and do not form a part of this specification document.
- B. Electrical specifications and performance data contained in this specification document are based on Mini-Circuit's applicable established test performance criteria and measurement instructions.
- C. The parts covered by this specification document are subject to Mini-Circuits standard limited warranty and terms and conditions (collectively, "Standard Terms"); Purchasers of this part are entitled to the rights and benefits contained therein. For a full statement of the standard. Terms and the exclusive rights and remedies thereunder, please visit Mini-Circuits' website at www.minicircuits.com/MCLStore/terms.jsp

