

## **SMPF-SF50-27+**

50Ω DC to 27 GHz SMP-Female to SMA-Female

#### **KEY FEATURES**

- · Wideband, DC to 27 GHz
- Low Insertion Loss, 0.11 dB Typ.
- Excellent VSWR, 1.09:1 Typ.





Generic photo used for illustration purposes only

#### **PRODUCT OVERVIEW**

Mini-Circuits' SMPF-SF50-27+ is a coaxial SMP Female to SMA Female adapter supporting a wide range of applications from DC to 27 GHz. This model provides excellent VSWR and low insertion loss versus frequency. The SMPF-SF50-27+ features passivated stainless-steel construction and measures only 0.7" in length..

#### **ELECTRICAL SPECIFICATIONS AT +25°C**

Parameter	Condition (GHz)	Min.	Тур.	Max.	Units
Frequency Range		DC		27	GHz
Insertion Loss	DC-12	_	0.08	0.21	
	12-18	_	0.11	0.25	dB
	18-27	_	0.14	0.31	
VSWR	DC-12	_	1.04	1.20	
	12-18	_	1.11	1.20	:1
	18-27	_	1.13	1.20	

#### **ABSOLUTE MAXIMUM RATINGS<sup>1</sup>**

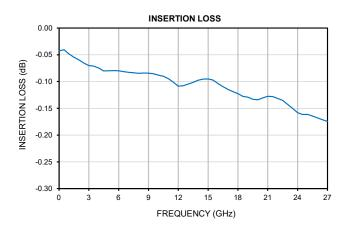
Parameter	Ratings	
Operating Case Temperature	-55 °C to +105 °C	
Storage Temperature	-65 °C to +125 °C	

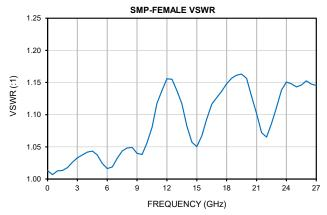
<sup>1.</sup> Permanent damage may occur if any of these limits are exceeded.

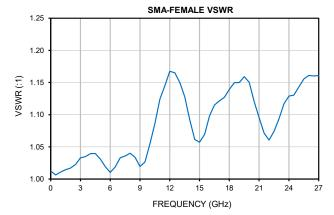
# **SMPF-SF50-27+**

50Ω DC to 27 GHz SMP-Female to SMA-Female

### **TYPICAL PERFORMANCE GRAPHS**





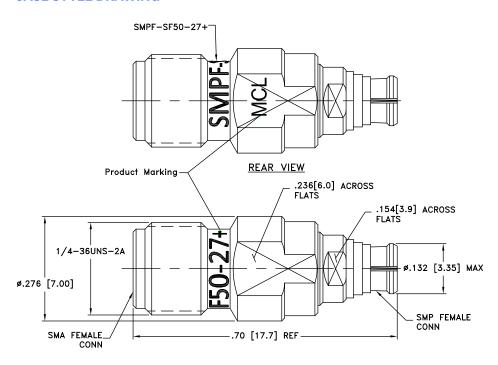


50Ω DC to 27 GHz SMP-Female to SMA-Female

### **CONNECTOR SPECIFICATIONS**

Description	Connector 1	Connector 2	
Connector Type	SMP Female	SMA Female	
Orientation	Straight	Straight	
Connector Standard	MIL-STD-348B	MIL-STD-348B	

### **CASE STYLE DRAWING**



Weight: 2.2 grams Dimensions are in inches [mm]. Tolerances: 2 Pl.±.030; 3 Pl. ±.015 Inches

### PRODUCT MARKING\*: SMPF-SF50-27+

 ${}^{\star}\text{Marking may contain other features or characters for internal lot control.}$ 



# **SMPF-SF50-27+**

 $50\Omega$  DC to 27 GHz SMP-Female to SMA-Female

### ADDITIONAL INFORMATION IS AVAILABLE ON OUR DASHBOARD CLICK HERE

	Data
Performance Data & Graphs	Graphs
	S-Parameter (S2P Files) Data Set (.zip file)
Case Style	DJ3488-3
RoHs Status	Compliant
Environmental Ratings	ENV70T3

#### NOTES

- A. Performance and quality attributes and conditions not expressly stated in this specification document are intended to be excluded and do not form a part of this specification document.
- B. Electrical specifications and performance data contained in this specification document are based on Mini-Circuit's applicable established test performance criteria and measurement instructions.
- C. The parts covered by this specification document are subject to Mini-Circuits standard limited warranty and terms and conditions (collectively, "Standard Terms"); Purchasers of this part are entitled to the rights and benefits contained therein. For a full statement of the standard terms and the exclusive rights and remedies thereunder, please visit Mini-Circuits' website at www.minicircuits.com/terms/viewterm.html

