

### SMPM-24M+

DC to 40 GHz SMP-Male to 2.4 mm Male 50Ω

### **THE BIG DEAL**

- Ultra-Wideband, DC to 40 GHz
- Flat Response
- Low Insertion Loss, 0.27 dB typ.
- Excellent VSWR, 1.1:1 typ.
- SMP-Male with full detent



Generic photo used for illustration purposes only

Model No.	SMPM-24M+			
Case Style	DJ2382-2			
Connectors	SMP-Male to 2.4mm-Male			

+RoHS Compliant The +Suffix identifies RoHS Compliance. e our website for methodologies and qualification

### **APPLICATIONS**

- 5G
- KA/KU band
- Satellite Communications

### **PRODUCT OVERVIEW**

Mini-Circuits' SMPF-SM50+ is a coaxial SMP-F to SMA-M adapter supporting a wide range of applications from DC to 18 GHz. This model provides excellent VSWR, low insertion loss, and flat response versus frequency. The SMPM-24M+ features passivated stainless steel (SMA side) and Gold-plated beryllium copper construction (SMP side) and measures only 0.28" (I) x 0.70" (dia.)

### **KEY FEATURES**

Feature	Advantages			
Wide band, DC to 40 GHz	Wide frequency range provides application flexibility and makes this model ideal for broadband and multi-band use.			
Excellent VSWR, 1.1:1 typ.	Provides good matching for $50\Omega$ systems and minimizes signal reflections across wide frequency range.			
Low Insertion Loss, 0.27 dB typ.	Provides excellent signal power transmission from input to output.			
Full Detent: Force needed to mate, 9 lbs, Force needed to de-mate, 7 lbs	Prevents the connector from detaching accidently			
Rugged, passivated stainless steel construction	Stands up to wear and tear in demanding environments and provides excellent reliability.			
Very wide operating temperature range, -55 to +100 °C	Withstands extreme operating conditions and is suitable for use near high power componentry where heat rise is common.			

REV. B ECO-016727 SMPM-24M+ MCL NY 230220

### **Mini-Circuits**



# COAXIAL Adapter

SMPM-24M+

Mini-Circuits

50Ω

DC to 40 GHz SMP-Male to 2.4 mm Male

### **ELECTRICAL SPECIFICATIONS AT 25°C**

Parameter	Condition (GHz)	Min.	Тур.	Max.	Units
Frequency Range		DC		40	GHz
Insertion Loss	DC - 40	_	0.27	0.8	dB
VSWR	DC - 40	_	1.10	1.35	:1

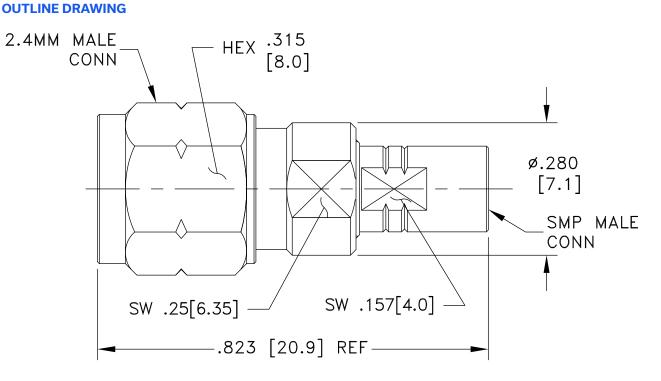
### **ABSOLUTE MAXIMUM RATINGS**

Parameter	Ratings	
Operating Temperature	-55°C to +100°C	
Storage Temperature	-55°C to +100°C	

Permanent damage may occur if any of these limits are exceeded.







Weight: 4.66 grams Dimensions are in inches [mm].



# Adapter

## SMPM-24M+

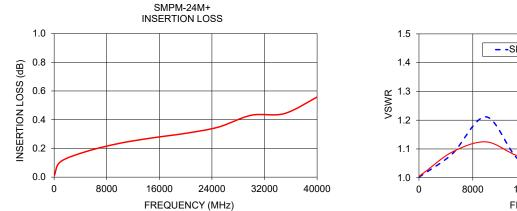
Mini-Circuits

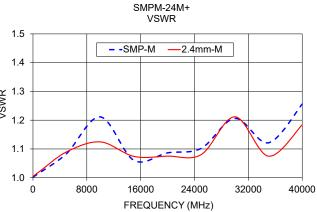
50Ω DC to 40 GHz

SMP-Male to 2.4 mm Male

### **TYPICAL PERFORMANCE DATA**

Frequency (MHz)	Insertion Loss (dB)	VSWR (:1)		
		SMP-Male	2.4mm-Male	
10	0.01	1.00	1.00	
1000	0.11	1.02	1.02	
5000	0.18	1.08	1.09	
10000	0.24	1.21	1.12	
15000	0.27	1.06	1.07	
20000	0.31	1.09	1.08	
25000	0.35	1.10	1.08	
30000	0.43	1.21	1.21	
35000	0.44	1.12	1.07	
40000	0.56	1.26	1.18	





NOTES

- A. Performance and quality attributes and conditions not expressly stated in this specification document are intended to be excluded and do not form a part of this specification document.
- B. Electrical specifications and performance data contained in this specification document are based on Mini-Circuit's applicable established test performance criteria and measurement instructions.
- C. The parts covered by this specification document are subject to Mini-Circuits standard limited warranty and terms and conditions (collectively, "Standard Terms"); Purchasers of this part are entitled to the rights and benefits contained therein. For a full statement of the standard terms and the exclusive rights and remedies thereunder, please visit Mini-Circuits' website at www.minicircuits.com/terms/viewterm.html