

Wideband Signal Generator ssg-44GHP-RC

 50Ω 0.1 to 44 GHz -40 dBm to +23 dBm 2.92 mm female

THE BIG DEAL

- Cost effective millimeter wave signal source
- High output power up to +23 dBm
- · Low phase noise across the full band
- Excellent harmonic rejection, -30 dBc typ
- · CW & pulsed outputs with 0.5 us pulse width
- Compact package with automation via USB & Ethernet
- SSH secure Ethernet communication.

APPLICATIONS

- 5G FR1 & FR2, WiFi 6E, millimeter wave radio infrastructure
- · Semiconductor high power burn-in & life testing
- · Wideband LO source
- Benchtop signal generator
- Automated production test systems



Generic photo used for illustration purposes only

PRODUCT OVERVIEW

Mini-Circuits' SSG-44GHP-RC is a wide-band signal generator operating from 100 MHz to 44 GHz. With up to +17 dBm typical output power at 40 GHz, it is an ideal signal source for characterization of millimeter wave components and systems at high power. Configure CW / single-tone outputs, flexible pulse sequences with pulse widths down to $0.5 \,\mu s$, or automated frequency / power sweep & hop sequences.

SSG-44GHP-RC has been developed in a compact package with powerful software control and automation to provide a cost effective millimeter wave signal generator and LO source for any bench or production test application. This is a high quality, repeatable and reliable signal source with low phase noise all the way up to 44 GHz (-105 dBc typ @ 100 kHz offset) and excellent harmonic rejection (-30 dBc typ).

The generator can be controlled via USB or Ethernet (supporting SSH, HTTP & Telnet protocols). Full software support is provided, including our user-friendly GUI application for Windows, flexible API and programming instructions for Windows and Linux environments. The daisy-chain control interface with "dynamic addressing" simplifies control integration and allows multiple units to be combined into a multi-channel signal source with control through a single software interface.

KEY FEATURES

Feature	Advantages
High quality signal source	Outstanding combination of exceptional bandwidth, fine frequency and power resolution, low phase noise and excellent harmonic rejection in a compact package; suited to a wide range of test applications.
Flexible pulse modulation	Configure pulse sequences with varying frequency, power and pulse repetition intervals (PRI).
Sweep & hop sequences	Configure custom CW output frequency and power sequences to run unaided for high speed, automated test applications.
USB & Ethernet control	USB HID and Ethernet (HTTP / Telnet / SSH) interfaces provide easy compatibility with a wide range of software setups and programming environments.
Dynamic daisy-chain control	Simplify control software and interconnections and develop low-cost, multi-channel signal generator systems by daisy-chaining multiple units with control through a single interface.

Trademarks:

Windows is a registered trademark of Microsoft Corporation in the United States and other countries; Linux is a registered trademark of Linus Torvalds; Pentium is a registered trademark of Intel Corporation. Neither Mini-Circuits nor the Mini-Circuits products are affiliated with or endorsed by the owners of the referenced trademarks. Mini-Circuits and the Mini-Circuits logo are registered trademarks of Scientific Components Corporation.



Wideband Signal Generator ssg-44GHP-RC

0.1 to 44 GHz -40 dBm to +23 dBm 2.92 mm female

ELECTRICAL SPECIFICATIONS AT +25°C

Parameter	Condi	tion (GHz)	Min.	Тур.	Max.	Unit	
Output frequency		-	0.1		44	GHz	
Frequency resolution ¹	0.	1 - 44	-	1	-	Hz	
Frequency accuracy	Using inte	rnal reference	-	±1	-	ppm	
Return Loss	0.	1 - 44	-	12	-	dB	
	0.	1 - 22	+20	+23	-		
Output power Max ²	2	2 - 35	+15	+20	-	dBm	
	3	5 - 44	+14	+17	-		
Output power Min	0.	1 - 44	-	-40	-35	dBm	
Power resolution (nominal)	0.	1 - 44	-	0.5	-	dB	
Output power accuracy	0.1 - 44	0.1 - 44 -35 to +15 dBm		±1.0	-	dB	
RF output level	0.1 - 44	RF off	-	-80	-	dBm	
Harmonics	0.1 - 44	-35 to +15 dBm	-	-15	-	dBc	
	11 - 22	25 L. (40 dD.)	-	-45	-30	dBc	
Sub-Harmonics	22 - 44	-35 to +10 dBm		-45	-30		
Nico Henry and a constant	0.1 - 22	25 L. (40 dD.)	-	-50	-	J.D.	
Non-Harmonic spurious	22 - 44	-35 to +10 dBm	-	-40	-	dBc	
			-	0.45	0.6		
Settling time ^{3, 4}	Hop mode ⁴	31 - 44	-	0.65	0.8		
	F	0.1 - 31	-	0.35	0.6		
	Frequency sweep 5	31 - 44	-	0.65	0.8	ms	
	PC (external) control	PC (external) control		2	-		
	Power transition(at set f	requency)	-	0.004	-		
Dwell time (nominal) 4, 6		-	0.01	-	10,000	ms	

^{1.} Frequency resolution is tested with 10 MHz external reference.

^{2.} Max power at 43.5-44 GHz will be below 15 dBm.

^{3.} Settling time - transition time between 2 output states. During the transition, RF output is turned off to avoid transient outputs.

^{4.} Generator response time is Dwell time + Settling time.

^{5.} For hop sequences pre-loaded into internal memory (high-speed mode).
6. Dwell time - duration of each signal point in a Sweep or Hop sequence set by user. Default is minimum dwell time.



Wideband Signal Generator ssg-44GHP-RC

0.1 to 44 GHz -40 dBm to +23 dBm 2.92 mm female

REGULAR PULSE MODULATION SPECIFICATIONS AT +25°C

Repetitive RF pulse sequences with fixed frequency and power, supporting internal or external modulation and input / output trigger options.

Parameter	Co	ondition	Min.	Тур.	Max.	Unit
Pulse width resolution	Nominal value		0.05	-	-	μs
Pulse width 6, 7	Measured at the 50%	of pulse level	0.5	-	10e6	μs
Pulse period ⁶	Measured at the 50%	of pulse level	2	-	10e6	μs
Rise / Fall time ⁸	Measured between 10	% and 90% of pulse level	-	50	-	ns
D. Landidita and a second	Measured at 50% of	Internal pulse modulation	-	±3	-	- %
Pulse width accuracy ⁹	pulse level	External pulse modulation	-	±3	-	
External pulse modulation input threshold	External pulse modula	tion	-	-	3	V
Trigger response delay	Trigger edge to 50% of	of pulse level	-	1	-	μs
	PWR _{OUT} = +10 dBm, FREQ _{OUT} = 0.1 GHz		-	70	-	
Pulse power ratio	PWR _{OUT} = +10 dBm, FREQ _{OUT} = 22 GHz		-	50	-	dB
	PWR _{OUT} = +10 dBm, FF	REQ _{OUT} = 44 GHz	-	50	-	

DYNAMIC PULSE MODULATION SPECIFICATIONS AT +25°C

Flexible RF pulse sequences with varying frequency, power, pulse width and pulse repetition interval (PRI).

Paramete	er	Condition	Min.	Тур.	Max.	Unit
Pulse widt	h resolution	Nominal value	0.05	-	-	μs
Pulse widt	:h ^{6, 7}	Measured at the 50% of pulse level	0.5	-	4e6	μs
Pulse	Fixed freq. & Power	Measured at the 50% of pulse level	4.5	-	4e6	
interval Varying freq. & Power		Measured at the 50% of pulse level	600	-	4e6	μs
Duty cycle (in Free Run)		Pulse width divided by Pulse period	0.1	-	99.9	%
Rise / Fall time ^{8, 10}		Measured between 10% and 90% of pulse level	-	50	-	ns
Pulse width accuracy ⁹		Measured at 50% of pulse level	-	±3	-	%
Pulse power ratio		PWR _{OUT} = +10 dBm, FREQ _{OUT} = 0.1 GHz	-	70	-	dB
Pulse pow	errado	PWR _{OUT} = +10dBm, FREQ _{OUT} = 44 GHz	-	50	-	ав

^{6.} Pulse width must be less than pulse period by at least 0.5 $\mu s.\,$

^{7.} Pulse widths below $0.5 \,\mu s$ can be set, however performance is only guaranteed for $0.5 \,\mu s$ and up. 8. Pulse rise time will increase with pulse interval under $3 \,\mu s$.

^{9.} Pulse width accuracy is 3% of pulse width, or ±100 ns, whichever is greater.

^{10.} For signals at same power & Frequency.



Wideband Signal Generator ssg-44GHP-RC

 50Ω 0.1 to 44 GHz -40 dBm to +23 dBm 2.92 mm female

REFERENCE, TRIGGER & DC POWER AT +25°C

Parameter	Con	dition	Min.	Тур.	Max.	Unit
Aging	Using internal reference		-	2	-	ppm/yr
	Frequency	-	-	10	-	MHz
Reference in	Power	-	-3.5	-	+7.5	dBm
	Phase noise	10kHz Offset	-	-145	-	dBc/Hz
	Frequency	-	-	10	-	MHz
Reference out	Frequency accuracy	Using internal reference	-	±1	-	ppm
	Power	-	-	±5.5	-	dBm
Tringer 2014 11	Low		0	-	0.4	V
Trigger out ¹¹	High		3	-	5	
Transaction	Low		0	-	0.4	V
Trigger in	High		2.7	-	3.6] v
Supply voltage		-	11.4	12	12.6	V _{DC}
Supply current 12		-	-	1250	1900	^
USB current 12		-	-	0	-	mA

^{11.} Trigger out voltage specified with impedance load of 10 k Ω minimum.

PHASE NOISE (SSB) AT +25°C

Frequency		Carrier Frequency (GHz)										
Offset	:	1	1	0	2	0	3	10	4	0	4	4
(kHz)	Тур.	Max	Тур.	Max	Тур.	Max	Тур.	Max	Тур.	Max	Тур.	Max
1	-98	-94.5	-77	-73.5	-72	-67.5	-68	-64.5	-65	-61.5	-65	-62.5
10	-118	-116	-102	-97.5	-96	-92.5	-90	-88	-90	-84.5	-90	-86.5
100	-132	-130	-114	-112.5	-108	-106.5	-103	-102	-102	-100.5	-101	-100
1,000	-127	-125.5	-109	-107.5	-102	-100.5	-96	-95.5	-96	-94.5	-100	-97.5
10,000	-138	-135.5	-128	-126.5	-122	-120.5	-116	-114.5	-114	-110.5	-117	-112.5

ABSOLUTE MAXIMUM RATINGS

Operating temperature	0°C to 50°C
Storage temperature	-20°C to 60°C
Power in @ Reference in	+10 dBm
Reverse power (DC) @ Reference out	8 V _{DC}
Reverse power (DC) @ RF out	15 V _{DC}
Reverse Power (RF) @ RF out	+24 dBm
Voltage input to trigger ports	-0.3V _{DC} to +5.5V _{DC}

Permanent damage may occur if any of these limits are exceeded. Operating in the range between operating power limits and absolute maximum ratings for extended periods of time may result in reduced life and reliability.

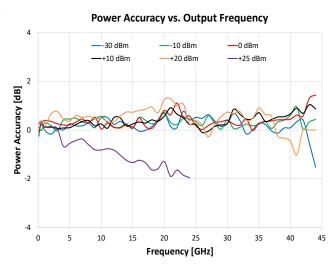
^{12.} All power is drawn from power adaptor, USB is used for control only.

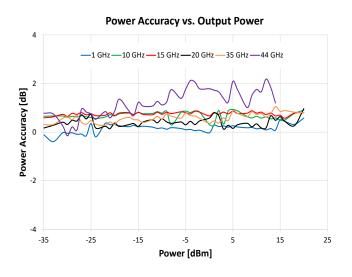


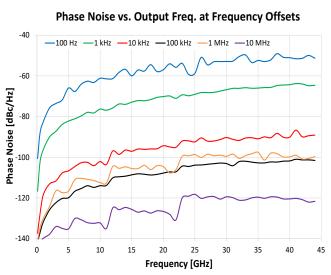
Wideband Signal Generator ssg-44GHP-RC

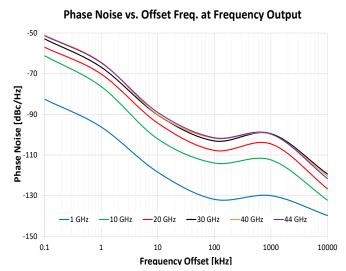
 50Ω 0.1 to 44 GHz -40 dBm to +23 dBm 2.92 mm female

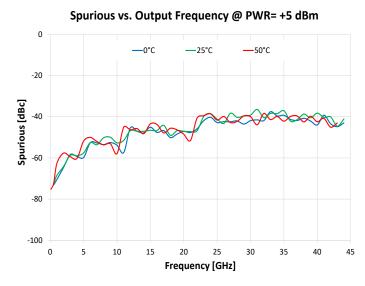
TYPICAL PERFORMANCE CURVES*













Wideband Signal Generator ssg-44GHP-RC

-100

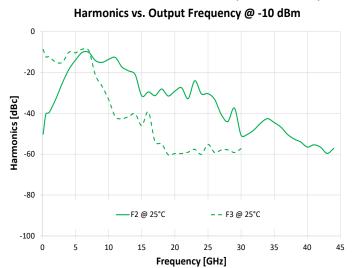
22.0 24.0

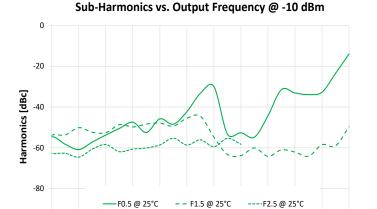
26.0

28.0 30.0

 50Ω 0.1 to 44 GHz -40 dBm to +23 dBm 2.92 mm female

TYPICAL PERFORMANCE CURVES* (CONTINUED)



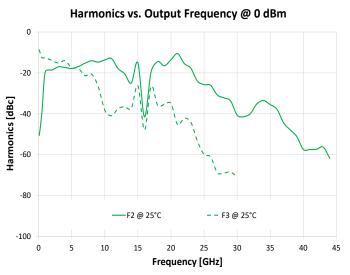


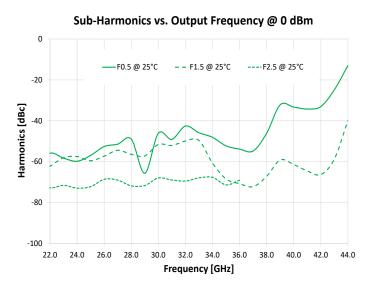
32.0 34.0 36.0

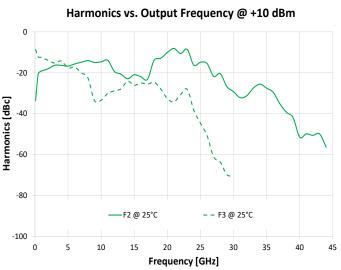
Frequency [GHz]

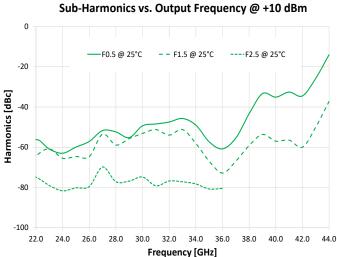
38.0

40.0 42.0 44.0











Wideband Signal Generator ssg-44GHP-RC

 50Ω 0.1 to 44 GHz -40 dBm to +23 dBm 2.92 mm female

CONTROL INTERFACES

Ethernet Control	Supported Protocols	TCP / IP, HTTP, Telnet, SSH, DHCP, UDP (limited)		
	Max Data Rate	100 Mbps (100 Base-T Full Duplex)		
USB Control	Supported Protocols	HID (Human Interface Device) - High-speed		
USB COILLOI	Min Communication Time ¹³	400 μs typ (full transmit/receive cycle)		

^{13.} USB Min Communication Time is based on the polling interval of the USB HID protocol (125 µs polling interval, 64 bytes per packet), medium CPU load and no other high-speed USB devices using the USB bus.

SOFTWARE & DOCUMENTATION

Mini-Circuits' full software and support package including user guide, Windows GUI, API, programming manual and examples can be downloaded free of charge (refer to the last page for the download path).

A comprehensive set of software control options is provided:

- GUI for Windows Simple software interface for control via Ethernet and USB.
- Programming / automation via Ethernet:
 - Complete set of control commands which can be sent via any supported protocol.
 - Simple to implement in the majority of modern programming environments.
- Programming / automation via USB:
 - DLL files provide a full API for Windows with a set of intuitive functions which can be implemented in any programming environment supporting .Net Framework or ActiveX.
 - Direct USB programming is possible in any other environment (not supporting .Net or ActiveX).

Please contact testsolutions@minicircuits.com for support.

MINIMUM SYSTEM REQUIREMENTS:

GUI	Windows 7 or later
USB API DLL	Windows 7 or later and programming environment with ActiveX or .NET support
USB Direct Programming	Linux, Windows 7 or later
HTTP, Telnet or SSH	Any computer with a network port and Ethernet-TCP/IP (HTTP, Telnet or SSH protocols) support
Hardware	Intel i3 (or equivalent) or later

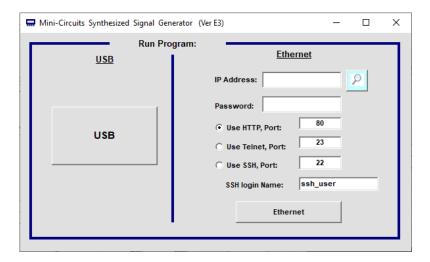


Wideband Signal Generator ssg-44GHP-RC

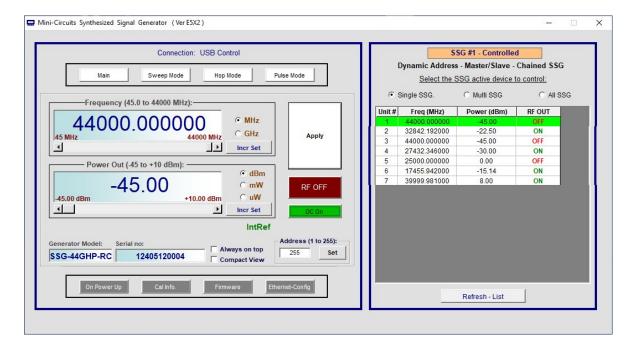
 50Ω 0.1 to 44 GHz -40 dBm to +23 dBm 2.92 mm female

GRAPHICAL USER INTERFACE (GUI) FOR WINDOWS - KEY FEATURES

- Connect via USB or Ethernet
- Password protected access for safe remote usage over Ethernet



- · Configure output power, frequency, pulse modulation
- Program timed signal output sequences (linear sweep and frequency hop)
- Control timed sequences in multiple generators simultaneously
- Track unit operation time since last calibration and setup calibration reminders



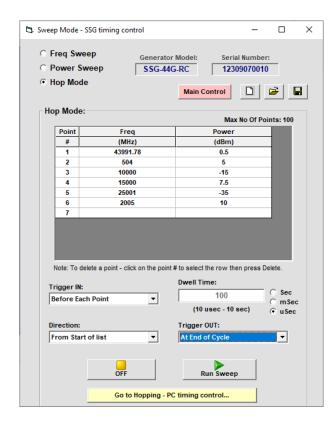


Wideband Signal Generator ssg-44GHP-RC

 50Ω 0.1 to 44 GHz -40 dBm to +23 dBm 2.92 mm female

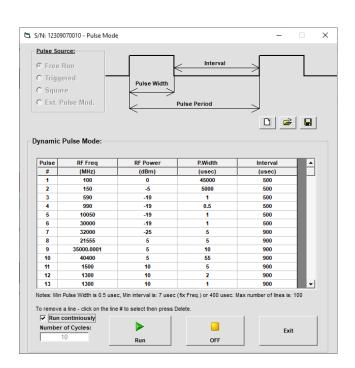
AUTOMATED SWEEP / HOP SEQUENCES

- Sweep across a frequency band at a fixed output power.
- Sweep output power levels at a fixed frequency.
- Hop through a list of pre-defined frequency / power settings.
- Set dwell times down to 10 µs in high speed mode.
- Run on demand or in response to external triggers.
- Produce triggers to signal switching points or completing a run.



DYNAMIC PULSE MODULATION

- Configure repetitive pulsed output sequences.
- Define custom pulse lists with a different frequency, power, width & interval at each step.
- Set pulse widths down to 0.5 us.
- Run continuously or for a preset number of cycles.



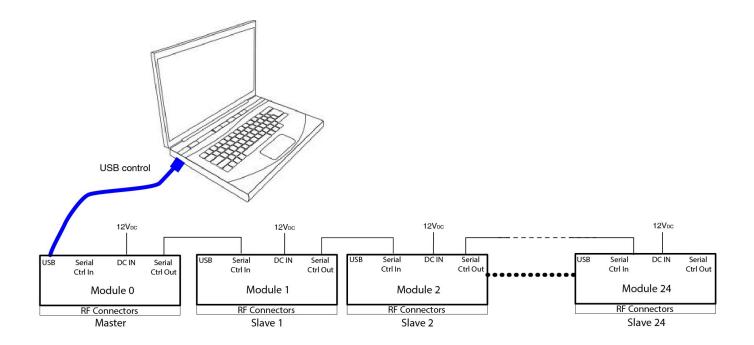


Wideband Signal Generator ssg-44GHP-RC

 50Ω 0.1 to 44 GHz -40 dBm to +23 dBm 2.92 mm female

CONNECTING MULTIPLE MODULES (DAISY CHAIN)

The model is designed to connect up to 25 modules in series (daisy chain) using dynamic addressing, meaning there is no need to specifically set the address of the modules. The addresses will be set automatically as part of establishing the communications with the computer. The module connected to the computer's USB port or Ethernet connection will be assigned address 0 (master), the first module connected to it will get address 1 (slave) and subsequent modules incrementing up to address 24 (slave).



Connections between modules will be made using the serial in/out ports with the module connected to the PC act as a master and all other as slave modules. All control will be through the master module (address 0) which is the only one communicating with the PC or computer network. Serial control out port of each module should be connected to the serial control in port of the next module.

Power for the SSG-44GHP-RC must be supplied to each unit separately via their individual power supplies.

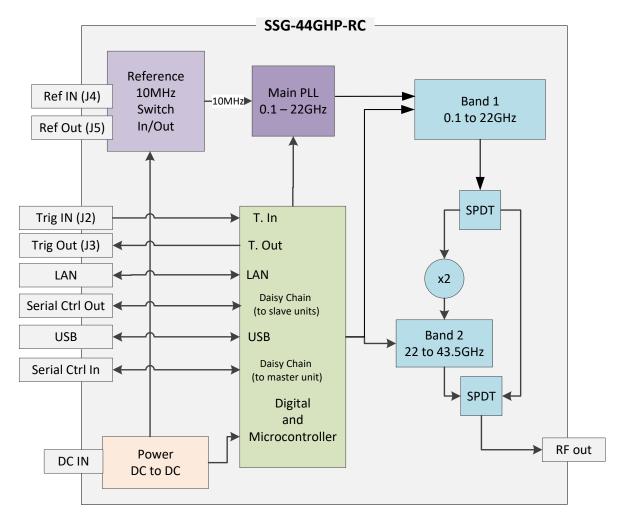
The serial master/slave bus allows connecting modules of different types to the same daisy chain as long as all support Mini-Circuits Dynamic addressing setup. To add a new module to the setup, simply connect the module and refresh the address listing, no need to reset any of the existing modules or assign addresses manually.



Wideband Signal Generator ssg-44GHP-RC

 50Ω 0.1 to 44 GHz -40 dBm to +23 dBm 2.92 mm female

BLOCK DIAGRAM



CONNECTIONS

Port Name	Connector Type
RF output	2.92 mm-Female
Reference in	J4 SMB-Male
Reference out	J5 SMB-Male
Trigger in	J3 SMB-Male
Trigger out	J2 SMB-Male
Power in ¹⁴	2.1 mm DC socket
USB port	USB type C female
Network (Ethernet/LAN)	RJ45 socket
Serial Out (Digital Control 1 port)	Digital Snap Fit Connector 15
Serial In (Digital Control 2 port)	Digital Snap Fit Connector 15

No power On/Off switch - SSG will power on as soon as power is connected, starting at the specified startup condition (factory default set to 44 GHz, -35 dBm, RF Off).

^{15.} Mating connector is Hirose ST40X-10S-CV(30)

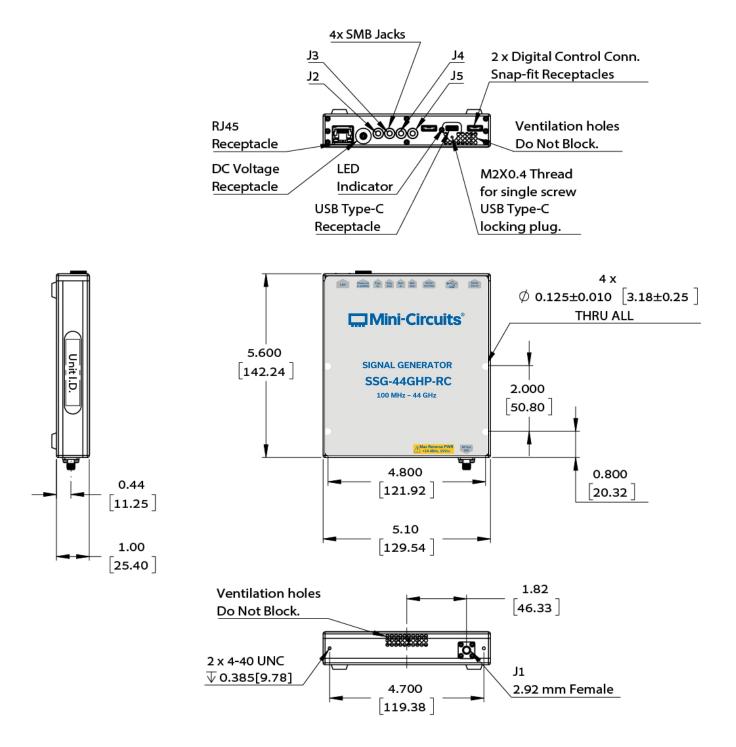




Wideband Signal Generator ssg-44GHP-RC

50Ω 0.1 to 44 GHz -40 dBm to +23 dBm 2.92 mm female

OUTLINE DRAWING (SL3483)





Wideband Signal Generator **SSG-44GHP-RC**

 50Ω 0.1 to 44 GHz -40 dBm to +23 dBm 2.92 mm female

DETAILED MODEL INFORMATION IS AVAILABLE ON OUR WEBSITE

Performance Data & Graphs	Data Graphs			
Case Style	SL3483			
Environmental Rating	ENV55			
Software, User Guide & Programming Manual	https://www.minicircuits.com/softwaredownload/sg.html			
Regulatory Compliance	Refer to user guide for compliance information (
Support	testsolutions@minicircuits.com			

INCLUDED ACCESSORIES

	Qty.	Part No.	Description
	1	AC/DC-12-3W	AC/DC Grounded Power adapter, 0°C to +40°C AC Input: 100-240 V, 50/60 Hz, I _{Max} = 1.2A DC Output 12±0.6 V, I _{Max} = 3A
(See images below)	1	CBL-3W-xx	AC Power Cord (Select one power cord from below with each unit)
	1	USB-CBL-AC-7SC+	6.56 ft. (2 meter) USB cable type A to Type C with single screw lock
	2	CBL-5FT-BMSMB+	5.0 ft (1.5 m) Trigger cable: BNC (male) to SMB (Female)

AC POWER CORD OPTIONS 16

United States	Europe	United Kingdom	Australia and China	Israel
4	4	4	9	
CBL-3W-US	CBL-3W-EU	CBL-3W-UK	CBL-3W-AU	CBL-3W-IL

 $16. \, Select \, one \, option \, from \, the \, list \, with \, each \, unit. \, Please \, contact \, \underline{testsolutions@minicircuits.com} \, if \, your \, region \, is \, not \, listed. \, \\$



Wideband Signal Generator ssg-44GHP-RC

 50Ω 0.1 to 44 GHz -40 dBm to +23 dBm -2.92 mm female

OPTIONAL ACCESSORIES

Part No.	Description	
USB-CBL-AC-7SC+ (spare)	6.56 ft. (2 meter) USB cable type A to Type C with single screw lock	
CBL-RJ45-MM-5+	5.0 ft (1.5 m) network cable: RJ45 (Male) to RJ45 (Male) Cat 5E cable	
CBL-5FT-BMSMB+ (spare)	5.0 ft (1.5 m) Trigger & Reference cable: BNC (male) to SMB (Female)	
CBL-0.5FT-MMD+	0.5 ft (0.15 m) Cable assembly for serial control daisy chain with snap fit connectors	
CBL-1.5FT-MMD+	1.5 ft (0.45 m) Cable assembly for serial control daisy chain with snap fit connectors	

CALIBRATION

Part No.	Description		
CALSSG-44GHP-RC	Calibration Service for SSG-44GHP-RC	CLICK HERE	

NOTES

- A. Performance and quality attributes and conditions not expressly stated in this specification document are intended to be excluded and do not form a part of this specification document.
- B. Electrical specifications and performance data contained in this specification document are based on Mini-Circuit's applicable established test performance criteria and measurement instructions.
- C. The parts covered by this specification document are subject to Mini-Circuits standard limited warranty and terms and conditions (collectively, "Standard Terms"); Purchasers of this part are entitled to the rights and benefits contained therein. For a full statement of the Standard Terms and the exclusive rights and remedies thereunder, please visit Mini-Circuits' website at https://www.minicircuits.com/terms/visuatement.

