Surface Mount **RF Transformer**

0.15 to 250 MHz



Generic photo used for illustration purposes only CASE STYLE: W38

+RoHS Compliant

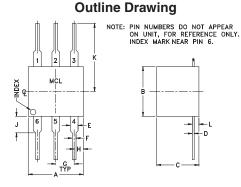
The +Suffix identifies RoHS Compliance. See our web site for RoHS Compliance methodologies and qualifications

Maximum Ratings

Operating Temperature	-20°C to 85°C
Storage Temperature	-55°C to 100°C
RF Power	250mW
DC Current	30mA
Dormonant domage may easy if any	of these limits are avecade

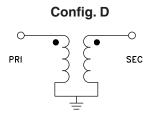
Pin Connections

PRIMARY DOT	6
PRIMARY	3
SECONDARY DOT	1
SECONDARY	3
NOT USED	2,4,5



Outline Dimensions (inch)

В	С	D	Ε	F
.27	.23	.010	.042	.020
6.86	5.84	0.25	1.07	0.51
Н	J	K	_	wt
05	.09	.31	.036	grams
.00				
	. 27 6.86	.27 .23 6.86 5.84 H J	.27 .23 .010 6.86 5.84 0.25 H J K	.27 .23 .010 .042 6.86 5.84 0.25 1.07



Features

- wideband, 0.15 to 250 MHz
- excellent return loss
- also available with surface mount gull wing (KK81) plug-in (X65) leads

Applications

- impedance matching
- · communication systems

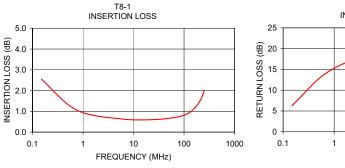
Transformer Electrical Specifications

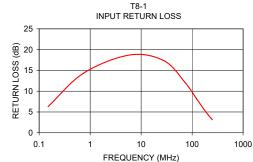
Ω RATIO (Secondary/Primary)	FREQUENCY (MHz)	INSERTION LOSS*		
		3 dB MHz	2 dB MHz	1 dB MHz
8	0.15-250	0.15-250	0.25-200	2-100

* Insertion Loss is referenced to mid-band loss, 0.6 dB typ.

Typical Performance Data

FREQUENCY (MHz)	INSERTION LOSS (dB)	INPUT R. LOSS (dB)	
0.15	2.55	6.30	
0.75	1.06	14.36	
6.00	0.63	18.72	
28.00	0.61	17.34	
73.00	0.73	12.07	
120.00	0.90	8.32	
170.00	1.21	5.67	
210.00	1.53	4.20	
235.00	1.79	3.49	
250.00	2.00	3.14	





- A. Performance and quality attributes and conditions not expressly stated in this specification document are intended to be excluded and do not form a part of this specification document.

 B. Electrical specifications and performance data contained in this specification document are based on Mini-Circuit's applicable established test performance criteria and measurement instructions.

 C. The parts covered by this specification document are subject to Mini-Circuit satandard limited warranty and terms and conditions (collectively, "Standard Terms"); Purchasers of this part are entitled to the rights and benefits contained therein. For a full statement of the Standard Terms and the exclusive rights and remedies thereunder, please visit Mini-Circuits' website at www.minicircuits.com/MCLStore/terms.jsp