

ULC-2M-SMSM+

50Ω 2M DC to 18 GHz SMA-Male

THE BIG DEAL

- Ultra-flexible design for easy connections & bend radius
- Extra rugged construction with strain relief for longer life
- Triple shield cable for excellent shielding effectiveness
- Stainless steel SMA connectors for long mating-cycle life
- 6 month guarantee*



Generic photo used for illustration purposes only

Model No. ULC-2M-SMSM+				
Case Style	NS1992-3.28			
Connectors	SMA-Male			

+RoHS Compliant

The +Suffix identifies RoHS Compliance. See our website for methodologies and qualifications

Product Guarantee*

Mini-Circuits' will repair or replace your test cable at its option if the connector attachment fails within <u>six</u> months of shipment. This guarantee excludes cable or connector interface damage from misuse or abuse.

APPLICATIONS

- Test and measurement
- · Research & Development labs
- Environmental & temperature test chambers
- Field RF testing

PRODUCT OVERVIEW

Mini-Circuits' ULC-SMSM+ are ultra-flexible cables which provide wideband performance from DC to 18 GHz with low insertion loss and excellent VSWR. The cable is designed for stability of phase and amplitude versus flexure while offering tremendous durability and reliability. Its unique construction of a triple shielded cable with a unique molded boot allows the cable to have the greatest of flexibility and yet handle the demanding lab environments where constant bending and flexing are required. In addition, they feature SMA-M to SMA-M stainless steel connectors. Available from stock in a variety of lengths to support many different requirements.

KEY FEATURES

Feature	Advantages
Ultra-Flexible 0.75 inch static bend radius 2.0 inch dynamic bend radius	Supports a wide range of test measurements in which tight bends are needed to be made.
Excellent stability of phase and insertion loss versus flexure	ULC-series test cables have been tested in bend radii as tight as 2.0 inches to qualify minimal change in insertion loss, insertion phase, and VSWR, providing reliable performance in a wide range of configurations.
Performance qualified to 20,000 flexures	Like all Mini-Circuits test cables, ULC-series models have been performance qualified up to 20,000 bend cycles, ensuring outstanding durability and extra long life.

REV. A ECO-019974 ULC-2M-SMSM+ MCL NY 231117





ULC-2M-SMSM+

50Ω 2M DC to 18 GHz SMA-Male

ELECTRICAL SPECIFICATIONS AT +25°C

Parameter	Frequency (GHz)	Min.	Тур.	Max.	Units
Frequency Range		DC		18	GHz
Length¹			2		М
	DC-2	_	1.1	1.7	
Insertion Loss	2-6	_	2.3	3.2	dB
Insertion Loss	6-12	_	3.7	4.5	
	12-18	_	5.0	5.9	
District	DC-2	17	37.2	_	
	2-6	17	32.8	_	dB
Return Loss	6-12	17	26.6	_	
	12-18	17	30.3	_	

^{1.} Custom sizes available, consult factory.

PERFORMANCE CHANGE VS. FLEXURE (TYPICAL)²

Parameter	Frequency (GHz)	Bend Radius (inches)			Units
	Frequency (GHZ)	10.0	3.25	2.40	Oilles
Insertion Loss ³	DC - 6	0.00	0.00	0.01	
	2 - 6	0.00	0.01	0.01	dB
	6 - 12	0.01	0.02	0.03	
	12 - 18	0.01	0.02	0.03	
Insertion Phase ³	DC - 6	0.06	0.05	0.21	
	2 - 6	0.17	0.18	0.69	Deg
	6 - 12	0.36	0.42	1.45	
	12 - 18	0.49	0.73	2.37	
VSWR ³	DC - 6	0.00	0.00	0.00	
	2 - 6	0.00	0.00	0.00	:1
	6 - 12	0.01	0.01	0.02	.1
	12 - 18	0.01	0.01	0.02	

^{2.} Performance change versus flexure with a 3 ft cable 360° around a 4" diameter mandrel.

ABSOLUTE MAXIMUM RATINGS

Parameter	Ratings		
Operating Temperature	-55°C to +85°C		
Storage Temperature	-55°C to +85°C		
	210 W Max at 2 GHz		
December 11 and 2500 Control	120 W Max at 6 GHz		
Power Handling at 25°C, Sea Level	82 W Max at 12 GHz		
	67 W Max at 18 GHz		

Permanent damage may occur if any of these limits are exceeded.

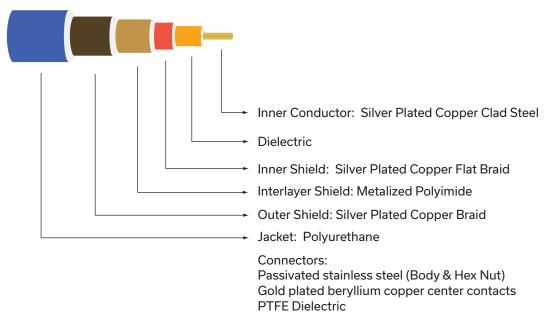
^{3.} Absolute values normalized to the reference position 0. See <u>AN-46-003</u> under Associated Application Notes



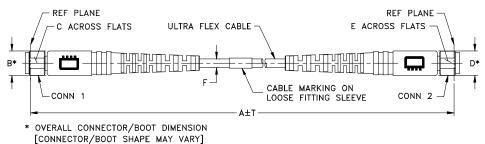
ULC-2M-SMSM+

50Ω 2M DC to 18 GHz SMA-Male

CABLE CONSTRUCTION



OUTLINE DRAWING



OUTLINE DIMENSIONS (Inch mm)

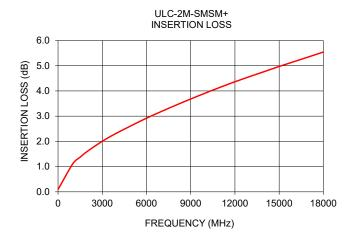
В С D Ε Т wt .426 .313 .426 .313 .150±.004 Feet Meters Feet Meters grams 3.28 1.00 10.82 7.95 10.82 7.95 3.8±0.10 0.1 0.03 56

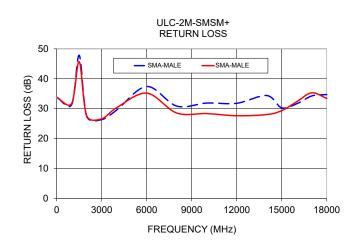


50Ω 2M DC to 18 GHz SMA-Male

TYPICAL PERFORMANCE DATA AND CHARTS

Frequency (MHz)	Insertion Loss (dB)	Return Loss (dB)		
(WH 12)	(GD)	SMA-Male 1	SMA-Male 2	
10	0.10	33.75	33.70	
1000	1.11	31.39	31.77	
1500	1.37	47.84	45.66	
2000	1.61	27.43	27.64	
3000	2.00	26.35	26.61	
4000	2.34	29.53	30.32	
6000	2.92	37.40	35.19	
8000	3.44	30.87	28.54	
10000	3.92	31.87	28.35	
12000	4.36	31.79	27.63	
14000	4.77	34.38	28.03	
15000	4.97	30.26	29.33	
16000	5.16	31.64	32.32	
17000	5.35	34.25	35.28	
18000	5.54	34.71	33.42	





NOTES

- A. Performance and quality attributes and conditions not expressly stated in this specification document are intended to be excluded and do not form a part of this specification document
- B. Electrical specifications and performance data contained in this specification document are based on Mini-Circuit's applicable established test performance criteria and measurement instructions.
- C. The parts covered by this specification document are subject to Mini-Circuits standard limited warranty and terms and conditions (collectively, "Standard Terms"); Purchasers of this part are entitled to the rights and benefits contained therein. For a full statement of the standard terms and the exclusive rights and remedies thereunder, please visit Mini-Circuits' website at www.minicircuits.com/terms/viewterm.html