Ultra-Flexible Test Cable

ULC SMSM+ Series

50 Ω DC to 18 GHz



CASE STYLE: NS1992

The Big Deal

- Wideband, DC to 18 GHz
- Minimal performance change versus flexure
- Tight Bend radius of 2.0 inches

Product Overview

Mini-Circuits' ULC-SMSM+ are ultra-flexible cables which provide wideband performance from DC to 18 GHz with low insertion loss and excellent VSWR. The cable is designed for stability of phase and amplitude versus flexure while offering tremendous durability and reliability. Its unique construction of a triple shielded cable with a unique molded boot allows the cable to have the greatest of flexibility and yet handle the demanding lab environments where constant bending and flexing are required. In addition, they feature SMA-M to SMA-M stainless steel connectors. Available from stock in a variety of lengths to support many different requirements.

Key Features

Feature	Advantages
Ultra-Flexible 0.75 inch static bend radius 2.0 inch dynamic bend radius	Supports a wide range of test measurements in which tight bends are needed to be made.
Excellent stability of phase and insertion loss versus flexure	ULC-series test cables have been tested in bend radii as tight as 2.0 inches to qualify minimal change in insertion loss, insertion phase, and VSWR, providing reliable performance in a wide range of configurations.
Performance qualified to 20,000 flexures	Like all Mini-Circuits test cables, ULC-series models have been performance qualified up to 20,000 bend cycles, ensuring outstanding durability and extra long life.

Ultra-Flexible Test Cable

DC to 18 GHz 50Ω

Maximum Ratings

Operating Temperature	-55°C to +85°C
Storage Temperature	-55°C to +85°C
Power Handling at 25°C	210W Max. at 2 GHz
	120W Max. at 6 GHz
	82W Max. at 12 GHz
	67W Max. at 18 GHz

Permanent damage may occur if any of these limits are exceeded.

Features

- Ultra flexible design for easy connection & bend radius
- · Extra rugged construction with strain relief for longer life
- Triple shield cable for excellent shielding effectiveness
- Stainless steel SMA connectors for long mating-cycle life
- 6 month guarantee*

Applications

- Test and measurement
- · Research & development labs
- Environmental & temperature test chambers
- · Field RF testing

ULC-6FT-SMSM+



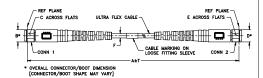
CASE STYLE: NS1992-6

Model ULC-6FT-SMSM+ Connectors SMA Male

+RoHS Compliant

The +Suffix identifies RoHS Compliance. See our web site for RoHS Compliance methodologies and qualifications

Outline Drawing



Outline Dimensions (inch)

B C D E F T wt.

426 .313 .426 .313 .150±.004 Feet Meters grams

10.82 7.95 10.82 7.95 3.81±0.10 0.18 0.05 82 1.83

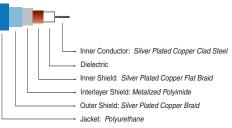
Parameter	Condition (GHz)	Min.	Тур.	Max.	Unit
Frequency Range		DC		18	GHz
Length ¹			6		ft
Insertion Loss	DC-2	_	1.5	1.7	dB
	2-6	_	2.7	3.0	
	6-12	_	4.1	4.3	
	12-18	_	5.2	5.6	
	DC-2	17	23	_	
Return Loss	2-6	17	22	_	dB
neturii Loss	6-12	17	19	_	uБ

12-18

Electrical Specifications at 25°C

1. Custom sizes available, consult factory.

Cable Construction



Connectors:

- Passivated stainless steel (Body & Hex Nut)
- Gold plated beryllium copper center contacts

Performance Change vs. Flexure (Typical)²

Parameter	Condition (GHz)	Bend Radius (inches)			Units
raiametei		10.0	3.25	2.00	Offics
Insertion Loss ³	DC - 2	0.00	0.00	0.01	
	2 - 6	0.00	0.01	0.01	dB
	6 - 12	0.01	0.02	0.03	ав
	12 - 18	0.01	0.02	0.03	
	DC - 2	0.06	0.05	0.21	
Insertion Phase ³	2 - 6	0.17	0.18	0.69	Dog
Insertion Phases	6 - 12	0.36	0.42	1.45	Deg
	12 - 18	0.49	0.73	2.37	
	DC - 2	0.00	0.00	0.00	
VSWR ³	2 - 6	0.00	0.00	0.00	.4
	6 - 12	0.01	0.01	0.02	:1
	12 - 18	0.01	0.01	0.02	

- 2. Performance change versus flexure with a 3 ft cable 360° around a 4" diameter mandrel.
- 3. Absolute values normalized to the reference position 0. See AN-46-003 under Associated Application Notes

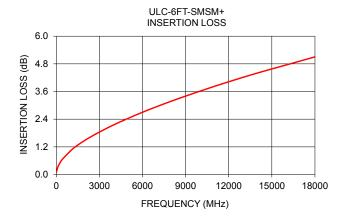
20K stress flex's

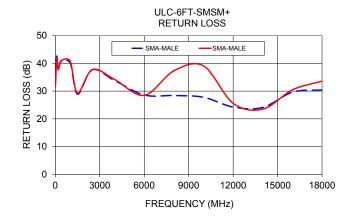
Product Guarantee

Mini-Circuits® will repair or replace your test cable at its option if the connector attachment fails within six months of shipment. This guarantee excludes cable or connector interface damage from misuse or abuse.

Typical Performance Data

Frequency (MHz)		Return Loss (dB)		
		SMA MALE 1	SMA MALE 2	
10	0.11	35.45	31.54	
100	0.31	42.64	42.03	
200	0.45	38.05	37.70	
400	0.64	40.67	41.03	
1000	1.03	40.23	40.84	
1500	1.28	28.89	29.29	
2500	1.67	37.69	37.78	
4000	2.15	33.82	34.22	
6000	2.70	28.60	28.46	
8000	3.18	28.41	37.33	
10000	3.62	27.78	39.10	
12000	4.02	24.24	25.59	
14000	4.40	24.11	23.50	
16000	4.75	29.62	30.46	
18000	5.10	30.45	33.62	





Additional Notes

- A. Performance and quality attributes and conditions not expressly stated in this specification document are intended to be excluded and do not form a part of this specification document.
- B. Electrical specifications and performance data contained in this specification document are based on Mini-Circuit's applicable established test performance criteria and measurement instructions.
- C. The parts covered by this specification document are subject to Mini-Circuits standard limited warranty and terms and conditions (collectively, "Standard Terms"); Purchasers of this part are entitled to the rights and benefits contained therein. For a full statement of the Standard Terms and the exclusive rights and remedies thereunder, please visit Mini-Circuits' website at www.minicircuits.com/MCLStore/terms.jsp

