Coaxial **Low Pass Filter**

50O

*DC to 105 MHz

Maximum Ratings

Operating Temperature	-55°C to 100°C
Storage Temperature	-55°C to 100°C
RF Power Input*	8.5W max. at 25°C

* Passband rating, derate linearly to 3.5W at 100°C ambient. Permanent damage may occur if any of these limits are exceeded.

Features

- rugged uni-body construction, small size
- 7 sections
- excellent power handling, 8.5W
- temperature stable
- low cost
- protected by U.S. Patent 6,943,646

Applications

PASSBAND

(MHz)

- harmonic rejection
- transmitters/receivers
- · lab use



Generic photo used for illustration purposes only CASE STYLE: FF704 Model Connectors SMA VLF-105+

+RoHS Compliant The +Suffix identifies RoHS Compliance. See our web site for RoHS Compliance methodologies and qualifications

VSWR

(:1)

Тур.

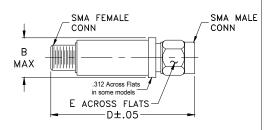
20

NO. OF

SECTIONS

7

Outline Drawing



Outline Dimensions (inch)

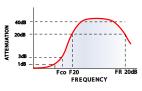
В	D	E	wt
.410	1.43	.312	grams
10.41	36.32	7.92	10.0

(loss < 1 dB)(loss 3 dB) f 20 40 fr 20 Stopband Max Тур. Min Тур Тур *DC-105 180 250 265-1650 4750 * Not for use with DC voltage at input and output ports

typical frequency response

fco, MHz

Nom.

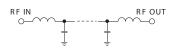


electrical schematic

Passband

Тур

1.2



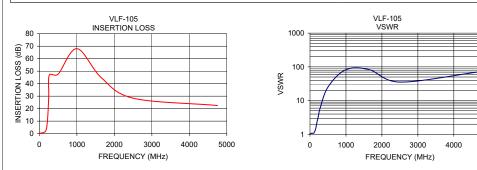
Typical Performance Data at 25°C

Electrical Specifications at 25°C

STOP BAND (MHz)

(loss, dB)

Frequency (MHz)	Insertion Loss (dB)	VSWR (:1)
	0.17	1.04
1	0.17	1.04
50	0.45	1.08
105	0.78	1.09
150	1.45	1.37
180	3.10	1.92
200	6.17	2.45
220	12.57	2.99
240	23.78	3.85
250	31.56	4.41
265	47.01	5.23
500	47.65	25.19
1000	68.04	82.73
1650	44.82	82.73
2500	28.37	35.46
4750	22.50	72.39



Notes

A Performance and quality attributes and conditions not expressly stated in this specification document are intended to be excluded and do not form a part of this specification document. B. Electrical specifications and performance data contained in this specification document are based on Mini-Circuit's applicable established test performance criteria and measurement instructions. C. The parts covered by this specification document are subject to Mini-Circuits standard limited warranty and terms and conditions (collectively, "Standard Terms"); Purchasers of this part are entitled to the rights and benefits contained therein. For a full statement of the Standard Terms and the exclusive rights and remedies thereunder, please visit Mini-Circuit's website at www.minicircuits.com/WCLStore/terms.jsp

Mini-Circuits

REV. E M151777 VLF-105+ ED-11690/3 RVN/AD/CP/AM 200522 Page 1 of 1

5000