.ow Pass Filter

VLF-6400+

50Ω

*DC to 6400 MHz

Maximum Ratings

Operating Temperature	-55°C to 100°C
Storage Temperature	-55°C to 100°C
RF Power Input*	8W at 25°C

DC Current Input to Output 0.5A max. at 25°C

Features

- · Rugged uni-body construction, small size
- 7 sections
- · Excellent power handling, 8W
- Temperature stable
- Low cost
- Protected by US patent 6,943,646

Applications

- Harmonic rejection
- Transmitters/receivers
- Lab use

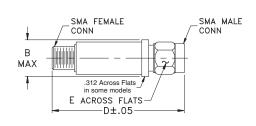
CASE STYLE: FF704

Connectors	Model
SMA	VLF-6400+

+RoHS Compliant

The +Suffix identifies RoHS Compliance. See our web site for RoHS Compliance methodologies and qualifications

Outline Drawing



Outline Dimensions (inch)

Ε

grams

10

.312

7.92

D

1.43

36.32

В

.410

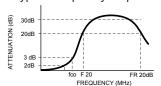
10.41

Low Pass Filter Electrical Specifications (T_{AMB}= 25°C)

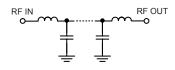
	PASSBAND (MHz)	fco, MHz Nom.	STOP BAND (MHz) (loss, dB)		VSWR (:1)		NO. OF SECTIONS	
	(loss < 2 dB) Max.	(loss 3 dB) Typ.	F 20 Min.	30 Typ.	FR 20 Typ.	Stopband Typ.	Passband Typ.	
	*DC - 6400	7200	8300	7770 - 10200	12500	17	1.2	7
-	* Not form and the DO with the state of the							

Not for use with DC voitage at input and output ports

Typical frequency response

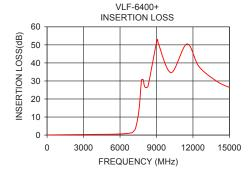


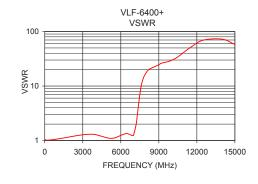
Electrical schematic



Typical Performance Data at 25°C

Frequency (MHz)	Insertion Loss (dB)	VSWR (:1)
40	0.06	1.04
500	0.08	1.03
2000	0.22	1.17
4000	0.39	1.28
5500	0.48	1.11
6400	0.79	1.33
7000	1.41	1.25
7200	2.73	1.92
7350	5.61	3.58
7500	11.17	6.94
7680	22.01	11.77
7770	30.63	13.81
8300	26.96	20.70
10200	34.63	31.03
11000	39.63	40.41
12500	37.94	69.49
15000	26.38	57.91





Notes
A. Performance and quality attributes and conditions not expressly stated in this specification document are intended to be excluded and do not form a part of this specification document.
B. Electrical specifications and performance data contained in this specification document are based on Mini-Circuit's applicable established test performance criteria and measurement instructions.
C. The parts covered by this specification document are subject to Mini-Circuits standard limited warranty and terms and conditions (collectively, "Standard Terms"); Purchasers of this part are entitled to the rights and benefits contained therein. For a full statement of the Standard Terms and the exclusive rights and remedies thereunder, please visit Mini-Circuits' website at www.minicircuits.com/MCLStore/terms.jsp

^{*}Passband rating, derate linearly to 3 W at 100 °C ambient Permanent damage may occur if any of these limits are exceeded.