# **Bandpass Filters**

## **WVBP Series**

 $50\Omega$  Frequency Bands from: 27 to 86 GHz

### **The Big Deal**

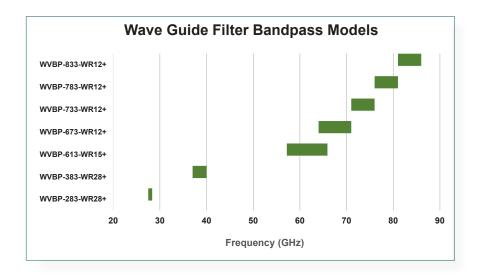
- · Precision Machining and Plating
- Outstanding Return Loss
- Super-High Rejection & Fast Roll-Off



### **Product Overview**

Mini-Circuits and Virginia Diodes have teamed together to offer a new series of high-performance, high-fidelity waveguide bandpass filters for millimeter wave applications. WVBP-series filters are available in various bands spanning 27 to 86 GHz and are offered with standard WR waveguide interfaces. Built with precise machine tolerances and outstanding quality plating, WVBP-series filters provide low insertion loss in the passband, outstanding return loss, and high stopband rejection with fast roll-off.

WVBP-series waveguide bandpass filters are built upon Virginia Diodes' distinguished experience developing metrology-grade equipment for millimeter-wave and THz bands, bringing leading-edge capabilities to Mini-Circuits customers working in high-frequency applications.



#### About Virginia Diodes, Inc.

Virginia Diodes, Inc. develops and manufactures devices, components and systems for the millimeter-wave and terahertz frequency bands. This includes direct detectors, frequency mixers and multipliers, receiver systems, and sources operating to frequencies as high as five terahertz. Test and Measurement products include frequency extenders for the range from 26 GHz to 1.5 THz for Vector Network Analyzers, Spectrum Analyzers and Signal Generators. VDI also offers select passive components, including high frequency waveguide filters, which have been developed to enable high-quality measurement systems throughout this emerging frequency band.

#### Notes

A. Performance and quality attributes and conditions not expressly stated in this specification document are intended to be excluded and do not form a part of this specification document.

B. Electrical specifications and performance data contained in this specification document are based on Mini-Circuit's applicable established test performance criteria and measurement instructions.

C. The parts covered by this specification document are subject to Mini-Circuits standard limited warranty and terms and conditions (collectively, "Standard Terms"); Purchasers of this part are entitled to the rights and benefits contained therein. For a full statement of the Standard Terms and the exclusive rights and remedies thereunder, please visit Mini-Circuits' website at www.ninicircuits.com/MCLStore/terms.jsp



# **Bandpass Filter**

# WVBP-733-WR12+

### 71 to 76 GHz

#### **Features**

- Low insertion loss, 0.6 dB tvp.
- Excellent return loss, 26 dB typ.
- High rejection
- Fast roll-off

#### **Applications**

- WiGig
- Test lab
- Multimeter wave equipment
- Satellite



CASE STYLE: TH2793



### Electrical Specifications at 25°C

Parameter		F#	Frequency (GHz)	Min.	Тур.	Max.	Unit
Pass Band	Center Frequency	_	_	_	73.5	_	GHz
	Insertion Loss	F1 - F2	71 - 76	_	0.6	1.0	dB
	Return Loss	F1 - F2	71 - 76	_	26	_	dB
Stop Band, Lower	Insertion Loss	F5	60	_	94	_	dB
		F3	69.5	20	56	_	
Stop Band, Upper	Insertion Loss	F4	77.5	20	39	_	dB
		F6	90	_	92	_	
Waveguide Interface		_	_	WR12			_
Flange		_	_	UG-387/U-M			_

#### **Maximum Ratings**

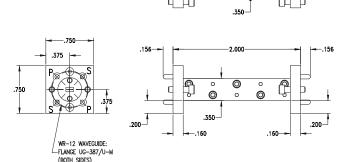
**Operating Temperature** 

-40°C to +85°C

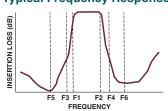
Permanent damage may occur if any of these limits are exceeded.

+ROHS Compliant
The +Suffix identifies RoHS Compliance. See our web site for RoHS Compliance methodologies and qualifications

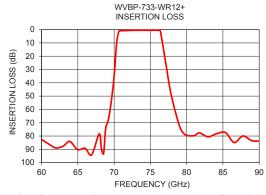
#### **Outline Drawing**

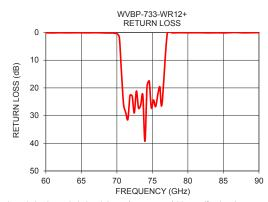


#### **Typical Frequency Response**



F1 to F2: Pass Band Frequencies F3, F5: Lower Stop Band Frequencies F4, F6: Upper Stop Band Frequencies





Notes
A. Performance and quality attributes and conditions not expressly stated in this specification document are intended to be excluded and do not form a part of this specification document.

B. Electrical specifications and performance data contained in this specification document are based on Mini-Circuit's applicable established test performance criteria and measurement instructions.

C. The parts covered by this specification document are subject to Mini-Circuits standard limited warranty and terms and conditions (collectively, "Standard Terms"); Purchasers of this part are entitled to the rights and benefits contained therein. For a full statement of the Standard Terms and the exclusive rights and remedies thereunder, please visit Mini-Circuits' website at www.minicircuits.com/MCLStore/terms.jsp