Waveguide **Bandpass Filters**

WVBP Series

50 Ω Frequency Bands from: 27 to 86 GHz

The Big Deal

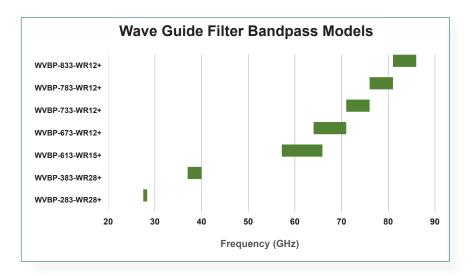
- Precision Machining and Plating
- Outstanding Return Loss
- Super-High Rejection & Fast Roll-Off



Product Overview

Mini-Circuits and Virginia Diodes have teamed together to offer a new series of high-performance, highfidelity waveguide bandpass filters for millimeter wave applications. WVBP-series filters are available in various bands spanning 27 to 86 GHz and are offered with standard WR waveguide interfaces. Built with precise machine tolerances and outstanding quality plating, WVBP-series filters provide low insertion loss in the passband, outstanding return loss, and high stopband rejection with fast roll-off.

WVBP-series waveguide bandpass filters are built upon Virginia Diodes' distinguished experience developing metrology-grade equipment for millimeter-wave and THz bands, bringing leading-edge capabilities to Mini-Circuits customers working in high-frequency applications.



About Virginia Diodes, Inc.

Virginia Diodes, Inc. develops and manufactures devices, components and systems for the millimeter-wave and terahertz frequency bands. This includes direct detectors, frequency mixers and multipliers, receiver systems, and sources operating to frequencies as high as five terahertz. Test and Measurement products include frequency extenders for the range from 26 GHz to 1.5 THz for Vector Network Analyzers, Spectrum Analyzers and Signal Generators. VDI also offers select passive components, including high frequency waveguide filters, which have been developed to enable highquality measurement systems throughout this emerging frequency band.

Notes A. B.

- Performance and quality attributes and conditions not expressly stated in this specification document are intended to be excluded and do not form a part of this specification document. Electrical specifications and performance data contained in this specification document are based on Mini-Circuit's applicable established test performance criteria and measurement instructions. The parts covered by this specification document are subject to Mini-Circuits standard limited warranty and terms and conditions (collectively, "Standard Terms"); Purchasers of this part are entitled to the rights and benefits contained therein. For a full statement of the Standard Terms and the exclusive rights and remedies thereunder, please visit Mini-Circuits' website at www.minicircuits.com/MCLStore/terms.jsp



Waveguide **Bandpass Filter**

81 to 86 GHz

Features

- Low insertion loss, 0.5 dB tvp.
- Excellent return loss, 26 dB typ.
- High rejection
- Fast roll-off

Parameter

Pass Band

Flange

Stop Band, Lower

Stop Band, Upper

Waveguide Interface

Applications

- WiGig
- Test lab
- Multimeter wave equipment
- Satellite

F3

F4

F6



Unit GHz

> dB dB

dB

dB

WVBP-833-WR12+

Mini-Circuits[®]

Electrical Specifications at 25°C						
		F#	Frequency (GHz)	Min.	Тур.	Max
	Center Frequency	—	—	—	83.5	_
	Insertion Loss	F1 - F2	81 - 86	—	0.5	1.0
	Return Loss	F1 - F2	81 - 86	—	26	_
	Incertion Lass	F5	60	_	90	_

79

88

90

20

20

Maximum Ratings

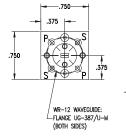
Operating Temperature -40°C to +85°C Permanent damage may occur if any of these limits are exceeded.

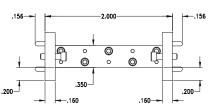
Insertion Loss

Insertion Loss

Outline Drawing







Typical Frequency Response

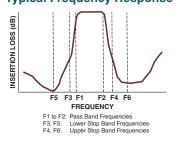
+RoHS Compliant The +Suffix identifies RoHS Compliance. See our web site for RoHS Compliance methodologies and qualifications

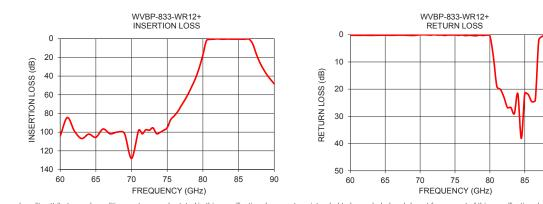
38

26

49

WR12 UG-387/U-M





Notes

A Performance and quality attributes and conditions not expressly stated in this specification document are intended to be excluded and do not form a part of this specification document. B. Electrical specifications and performance data contained in this specification document are based on Mini-Circuit's applicable established test performance criteria and measurement instructions. C. The parts covered by this specification document are subject to Mini-Circuits standard limited warranty and terms and conditions (collectively, "Standard Terms"); Purchasers of this part are entitled to the rights and benefits contained therein. For a full statement of the Standard Terms and the exclusive rights and remedies thereunder, please visit Mini-Circuits" website at www.minicircuits.com/MCLStore/terms.jsp

Mini-Circuits

REV. OR M171564 WVBP-833-WR12+ RS/CP/AM 181220 Page 2 of 2

90

www.minicircuits.com P.O. Box 350166, Brooklyn, NY 11235-0003 (718) 934-4500 sales@minicircuits.com