Matching Transformer

Z7550-BMBF+

 $50/75\Omega$

DC to 3000 MHz

The Big Deal

- Low Insertion loss 0.6 dB typ.
- 2W Power Handling
- BNC-F (50 Ω) to BNC-M (75 Ω) Connectors



Generic photo used for illustration purposes only CASE STYLE: QP1876-1

Product Overview

Mini-Circuits' Z7550-BMBF+ is a coaxial $50/75\Omega$ matching transformer covering the DC to 3000 MHz frequency range, supporting impedance matching in a wide range of systems including CATV, broadband networks, matching antenna systems and more. This model is ideal for $50/75\Omega$ impedance matching in systems where minimizing overall signal loss is a priority. The transformer handles RF input power up to 2W and comes housed in a rugged, compact aluminum alloy case (1.25 x 1.25 x 0.94") with BNC-F (50 Ω) to BNC-M (75 Ω) connectors.

Kev Features

Feature	Advantages
Wideband, DC to 3000 MHz	Supports a wide variety of applications including CATV and DOCSIS® 3.1 systems and equipment.
Low insertion loss, 0.6 dB typ.	Enables excellent signal power transmission from input to output, minimizing overall system losses.
2W Power handling	Supports a range of system power requirements.
Compact size, 1.25 x 1.25 x 0.94"	Accommodates tight space requirements for crowded system layouts.
Connectorized package BNC-F (50Ω) to BNC-M (75Ω) connectors	Supports connections between components with different connector types.

A. Performance and quality attributes and conditions not expressly stated in this specification document are intended to be excluded and do not form a part of this specification document.

B. Electrical specifications and performance data contained in this specification document are based on Mini-Circuit's applicable established test performance criteria and measurement instructions.

C. The parts covered by this specification document are subject to Mini-Circuits standard limited warranty and terms and conditions (collectively, "Standard Terms"); Purchasers of this part are entitled to the rights and benefits contained therein. For a full statement of the Standard Terms and the exclusive rights and remedies thereunder, please visit Mini-Circuits website at www.minicircuits.com/MCLStore/terms.jsp

DC Pass

Matching Transformer

Z7550-BMBF+

$50/75\Omega$ DC to 3000 MHz

Maximum Ratings

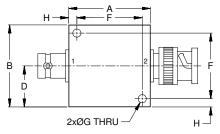
Operating Temperature	-40°C to 85°C
Storage Temperature	-55°C to 100°C
DC Current	5A max.
DC Resistance	0.2Ω max.

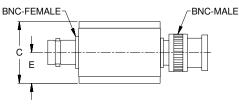
Permanent damage may occur if any of these limits are exceeded.

Coaxial Connections

PORT - 1		BNC-Male(759	2)
PORT - 2		BNC-Female(500	2)

Outline Drawing



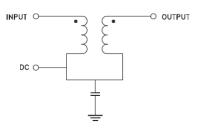


Outline Dimensions (inch mm)

1.25 .94 .63 .47 1.00 .13 .13 grams 31.75 31.75 23.88 16.00 11.94 25.40 3.30 3.30

Note: Please refer to case style drawing for details

Functional Schematic



- Low loss (0.6 dB typ.) matching device
- Wide band coverage, DC-3000 MHz
- · Connectorized package

Applications

- Impedance matching
- CATV
- · Matching antenna systems



Generic photo used for illustration purposes only

CASE STYLE: QP1876-1 Connectors Model **75**Ω BNC-M Z7550-BMBF+ 500 BNC-F

+RoHS Compliant

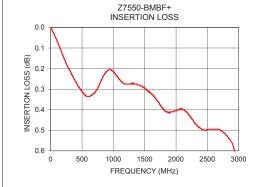
The +Suffix identifies RoHS Compliance. See our web site for RoHS Compliance methodologies and qualifications

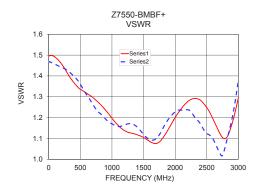
Electrical Specifications at 25°C

Parameter	Frequency (MHz)	Min.	Тур.	Max.	Unit
Frequency Range	-	DC	-	3000	MHz
	10	-	-	0.5	
Insertion Loss	950 - 2500	-	0.5	1.0	dB
	2500 - 3000	-	1.2	-	
	10	-	-	1.8	
VSWR	950 - 2500	-	-	1.6	:1
	2500 - 3000	-	1.6	-	
Power	DC - 3000	-	-	2	W

Typical Performance Data

Frequency (MHz)	Insertion Loss (dB)	VSWR		
		50 Ω	75 Ω	
10	0.01	1.50	1.47	
100	0.07	1.49	1.46	
250	0.18	1.44	1.44	
500	0.31	1.34	1.36	
950	0.21	1.22	1.18	
1500	0.30	1.10	1.12	
1750	0.38	1.08	1.12	
2300	0.47	1.29	1.21	
2500	0.50	1.25	1.12	
3000	0.71	1.30	1.38	





- A. Performance and quality attributes and conditions not expressly stated in this specification document are intended to be excluded and do not form a part of this specification document.

 B. Electrical specifications and performance data contained in this specification document are based on Mini-Circuit's applicable established test performance criteria and measurement instructions.

 C. The parts covered by this specification document are subject to Mini-Circuits standard limited warranty and terms and conditions (collectively, "Standard Terms"); Puchasers of this part are entitled to the rights and benefits contained therein. For a full statement of the Standard Terms and the exclusive rights and remedies thereunder, please visit Mini-Circuits' website at www.minicircuits.com/MCLStore/terms.jsp