## Coaxial Diplexer

## ZDPL-4254-75-F+

75Ω 5 to 1700 MHz (5 - 42, 54-1700 MHz)

# Samorous S

Generic photo used for illustration purposes only

CASE STYLE: F2239

## The Big Deal

- Low insertion loss, 1 dB typical
- High rejection
- High crossover isolation
- Excellent return loss
- 75Ω Impedance
- Used in DOCSIS 3.1 standard test systems with extended range

#### **Product Overview**

ZDPL-4254-75-F+ is a high performance diplexer with the lowpass port at 5-42 MHz and highpass port at 54-1700 MHz. Excellent return loss over extended frequency combined with high out of channel rejection makes it a ideal component in DOCSIS 3.1 test equipments, cable TV and multiband radio systems.

## **Key Features**

Feature	Advantages			
Low passband insertion loss	Passband insertion loss 1 dB typical ensures low signal loss through the both channels.			
Excellent stopband rejection	Co-channel rejection of 50 dB typical ensures unwanted spurious are eliminated			
Excellent return loss at 5-42 and 54-1700 MHz	This makes signal transmission with less reflections and well- matched with the adjacent component used in the system.			

#### Notes

A. Performance and quality attributes and conditions not expressly stated in this specification document are intended to be excluded and do not form a part of this specification document.

B. Electrical specifications and performance data contained in this specification document are based on Mini-Circuit's applicable established test performance criteria and measurement instructions.

C. The parts covered by this specification document are subject to Mini-Circuits standard interms and conditions (collectively, "Standard Terms"); Purchasers of this part are entitled to the rights and benefits contained therein. For a full statement of the Standard Terms and the exclusive rights and remedies thereunder, please visit Mini-Circuits website at www.minicircuits.com/MCLStore/terms.jsp

#### ZDPL-4254-75-F+

#### $75\Omega$ 5 to 1700 MHz (5-42, 54-1700 MHz)

#### **Maximum Ratings**

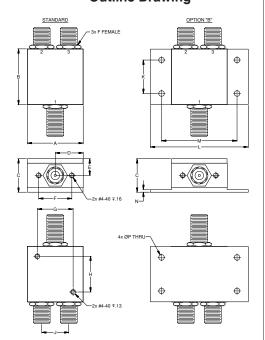
-40°C to 85°C
-55°C to 100°C
30 dBm Max.

Permanent damage may occur if any of these limits are exceeded.

#### **Coaxial Connections**

HIGH PASS PORT	3
LOW PASS PORT	2
COMMON PORT	1

#### **Outline Drawing**



#### Outline Dimensions (inch mm)

Α	В		D	Е	F	G	Н
1.25	1.25	.75	.63	.38	.74	.80	.80
31.75	31.75	19.05	15.88	9.53	18.80	20.32	20.32
J	K	L	М	N	Р		Wt.
J . <b>61</b>	K . <b>75</b>	_	M 1.69		P . <b>125</b>		Wt. grams

Note: Please refer to case style drawing for details

#### **Features**

- Low insertion loss
- Excellent return loss
- High rejection
- High cross over isolation
- 75Ω impedance

#### **Applications**

- Cable TV and Multiband radio systems
- DOCSIS 3.1 test system with extended range

Generic photo used for illustration purposes only CASE STYLE: F2239

Connectors Model ZDPL-4254-75-F+ F-Female BRACKET (OPTION "B")

#### +RoHS Compliant

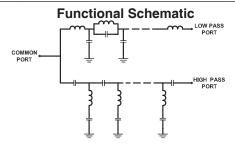
The +Suffix identifies RoHS Compliance. See our web site for RoHS Compliance methodologies and qualifications

#### Electrical Specifications at 25°C

Parameter		Port	Frequency (MHz)	Min.	Тур.	Max.	Unit	
	Insertion Loss	Low Pass	5-42	-	1.0	1.5		
		High Pass	54-1220	-	1.0	1.5	dB	
			1220-1400	-	1.2	1.8		
			1400-1700	-	1.8	2.3		
		Low Pass	5-42	20	24	-	- dB	
Pass Band			54-1220	17	22	-		
r ass band	Return Loss	High Pass	1220-1400	17	22	-		
			1400-1700	16	20	-		
		Common	5-42	20	24	-		
			54-1220	17	22	-		
			1220-1400	17	22	-		
			1400-1700	16	20	-		
	Isolation	Low Pass	54-1220	50	55	-		
Stop Band			1220-1700	45	50	-	dB	
		High Pass	5-42	44	50	-		
Cross Over Is	olation	ion LP-HP 42-54 35 40 -		dB				

#### Typical Performance Data at 25°C

INIOEDTIC					
INSERTION LOSS (dB)		ISOLATION (dB)	RETURN LOSS (dB)		
ow Pass Port	High Pass Port	LP-HP Port	Common Port	Low Pass Port	High Pass Port
0.02	76.62	78.13	46.55	45.94	0.00
0.06	62.80	62.30	36.04	36.98	0.00
0.16	65.98	67.23	27.72	28.12	0.05
0.87	50.97	51.65	44.21	31.32	0.57
4.13	41.64	44.56	7.19	6.08	1.01
7.05	33.73	42.73	4.55	3.40	1.13
8.32	31.15	42.24	3.97	2.82	1.19
12.86	24.24	41.60	2.89	1.71	1.37
14.57	22.18	41.54	2.70	1.50	1.45
22.29	15.02	41.80	2.47	1.01	1.91
29.20	10.65	42.86	2.82	0.84	2.57
37.40	7.19	44.78	3.77	0.73	3.72
50.93	3.57	50.24	6.99	0.62	7.13
65.91	1.36	66.46	18.43	0.51	18.16
65.00	0.91	64.95	40.05	0.44	32.12
68.16	0.30	67.83	34.57	0.34	37.18
67.14	0.30	67.56	30.29	0.26	34.61
68.71	0.39	68.50	24.57	0.31	24.92
70.40	0.60	69.08	22.67	0.43	21.27
72.19	0.75	69.09	23.66	0.54	22.66
69.12	0.91	65.77	23.27	0.62	23.69
53.10	1.65	53.87	23.02	1.21	36.13
	0.02 0.06 0.16 0.87 4.13 7.05 8.32 12.86 14.57 22.29 29.20 37.40 50.93 65.91 65.00 68.16 67.14 68.71 70.40 72.19 69.12	(dB)  ow Pass Port High Pass Port  0.02 76.62 0.06 62.80 0.16 65.98 0.87 50.97 4.13 41.64 7.05 33.73 8.32 31.15 12.86 24.24 14.57 22.18 22.29 15.02 29.20 10.65 37.40 7.19 50.93 3.57 65.91 1.36 65.00 0.91 68.16 0.30 67.14 0.30 68.71 0.39 70.40 0.60 72.19 0.75 69.12 0.91	(dB)         (dB)           ow Pass Port         High Pass Port         LP-HP Port           0.02         76.62         78.13           0.06         62.80         62.30           0.16         65.98         67.23           0.87         50.97         51.65           4.13         41.64         44.56           7.05         33.73         42.73           8.32         31.15         42.24           12.86         24.24         41.60           14.57         22.18         41.54           22.29         15.02         41.80           29.20         10.65         42.86           37.40         7.19         44.78           50.93         3.57         50.24           65.91         1.36         66.46           65.00         0.91         64.95           68.16         0.30         67.83           67.14         0.30         67.56           68.71         0.39         68.50           70.40         0.60         69.08           72.19         0.75         69.09           69.12         0.91         65	(dB)           cow Pass Port         High Pass Port         LP-HP Port         Common Port           0.02         76.62         78.13         46.55           0.06         62.80         62.30         36.04           0.16         65.98         67.23         27.72           0.87         50.97         51.65         44.21           4.13         41.64         44.56         7.19           7.05         33.73         42.73         4.55           8.32         31.15         42.24         3.97           12.86         24.24         41.60         2.89           14.57         22.18         41.54         2.70           22.29         15.02         41.80         2.47           29.20         10.65         42.86         2.82           37.40         7.19         44.78         3.77           50.93         3.57         50.24         6.99           65.91         1.36         66.46         18.43           65.00         0.91         64.95         40.05           68.16         0.30         67.83         34.57           67.14         0.30<	(dB)         (dB)           ow Pass Port         High Pass Port         LP-HP Port         Common Port         Low Pass Port           0.02         76.62         78.13         46.55         45.94           0.06         62.80         62.30         36.04         36.98           0.16         65.98         67.23         27.72         28.12           0.87         50.97         51.65         44.21         31.32           4.13         41.64         44.56         7.19         6.08           7.05         33.73         42.73         4.55         3.40           8.32         31.15         42.24         3.97         2.82           12.86         24.24         41.60         2.89         1.71           14.57         22.18         41.54         2.70         1.50           22.29         15.02         41.80         2.47         1.01           29.20         10.65         42.86         2.82         0.84           37.40         7.19         44.78         3.77         0.73           50.93         3.57         50.24         6.99         0.62

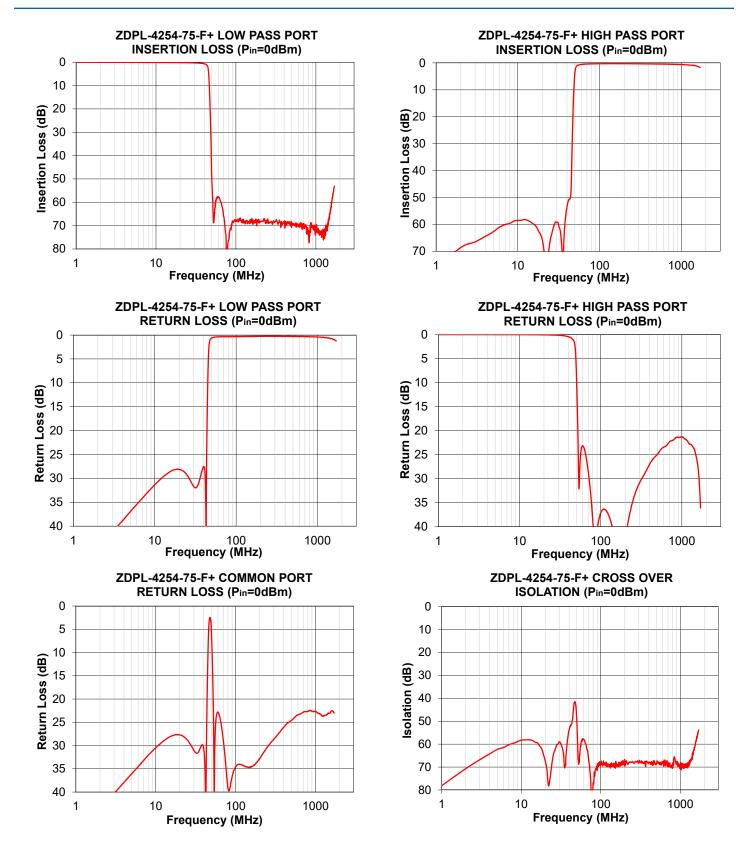


A. Performance and quality attributes and conditions not expressly stated in this specification document are intended to be excluded and do not form a part of this specification document.

B. Electrical specifications and performance data contained in this specification document are based on Mini-Circuit's applicable established test performance criteria and measurement instructions.

C. The parts covered by this specification document are subject to Mini-Circuits standard limited warranty and terms and conditions (collectively, "Standard Terms"); Purchasers of this part are entitled to the rights and benefits contained therein. For a full statement of the Standard Terms and the exclusive rights and remedies thereunder, please visit Mini-Circuits' website at www.minicircuits.com/MCLStore/terms.jsp





Notes
A. Performance and quality attributes and conditions not expressly stated in this specification document are intended to be excluded and do not form a part of this specification document.
B. Electrical specifications and performance data contained in this specification document are based on Mini-Circuit's applicable established test performance criteria and measurement instructions.
C. The parts covered by this specification document are subject to Mini-Circuits standard limited warranty and terms and conditions (collectively, "Standard Terms"); Purchasers of this part are entitled to the rights and benefits contained therein. For a full statement of the Standard Terms and the exclusive rights and remedies thereunder, please visit Mini-Circuits' website at www.minicircuits.com/MCLStore/terms.jsp