In-Line, Coaxial **Broadband Slope Equalizer**

ZEQ-2-24K+

50Ω DC to 20 GHz

The Big Deal

- Internally matched to 50 Ohm
- Minimal slope deviation of ±0.4 dB typical
- Small form-factor 0.80 x 0.56 inches
- Power handling of 2W



CASE STYLE: RA2937

Product Overview

Mini-Circuits' ZEQ-2-24K+ is a broadband, connectorized negative slope equalizer, with a slope of 2.4 dB typ. over the range of DC to 20 GHz. The model is bi-directional and offers excellent electrical performance in applications where frequency dependent losses due to skin-depth (positive gain slope) hinders the overall system performance. The small form factor model comes with complementary connectors to avoid use of any additional adapters and operates over a wide temperature range of -55*C to +105*C.

Kev Features

Feature	Advantages
Minimal slope deviation of +/- 0.4 dB typ.	Provides low signal distortion over the broadband range from DC – 20 GHz
Good 50 Ohm match over broadband	Model offers good return loss of 15 dB typ. over entire band, minimizing signal distortion.
Small form factor	Model is offered in a small case size of 0.80" x 0.56" providing advantages in densely clustered systems.
Wide operating temperature	The device operates over a wide temperature range of -55*C to +105*C with slope deviation of +/- 0.4 dB typ.

Notes

A Performance and quality attributes and conditions not expressly stated in this specification document are intended to be excluded and do not form a part of this specification document. B. Electrical specifications and performance data contained in this specification document are based on Mini-Circuit's applicable established test performance criteria and measurement instructions. C. The parts covered by this specification document are subject to Mini-Circuits standard limited warranty and terms and conditions (collectively, "Standard Terms"); Purchasers of this part are entitled to the rights and benefits contained therein. For a full statement of the Standard Terms and the exclusive rights and remedies thereunder, please visit Mini-Circuit's website at www.minicircuits.com/MCLStore/terms.jsp



In-Line, Coaxial **Broadband Slope Equalizer**

50Ω DC to 20 GHz

Maximum Ratings

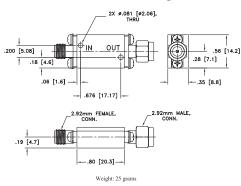
Operating Temperature	-55°C to 105°C
Storage Temperature	-65°C to 150°C
Input power*	+33 dBm

Permanent damage may occur if any of these limits are exceeded. *Max. RF power rating is the same in either directions. Derate to 30 dBm at 105°C.

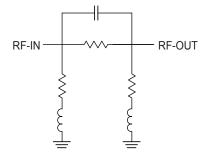
Coaxial Connections

Input	2.92 mm Female
Output	2.92 mm Male

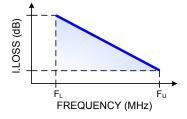
Outline Drawing



Simplified Functional Schematic



Typical Frequency Response



Features

- Negative slope of 2.4 dB typ.
- (other slope values available)
- Wideband operation, DC 20 GHz • Minimal slope variation, +/- 0.4 dB typ.
- Small form factor 0.80" x 0.56"

Applications

- Amplifier Gain slope compensation
- Cable loss compensation





Generic photo used for illustration purposes only CASE STYLE: RA2937

Connectors Model ZEQ-2-24K+ 2.92mm (K-type)

+RoHS Compliant

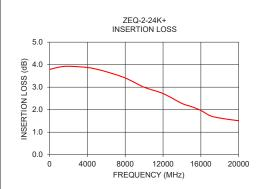
The +Suffix identifies RoHS Compliance. See our web site for RoHS Compliance methodologies and qualifications

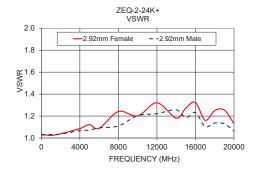
Electrical Specifications at 25°C

Lieulical Specifications at 25 C					
Parameter	Condition (GHz)	Min.	Тур.	Max.	Units
Frequency Range		DC		20	GHz
Insertion Loss	0.01		3.8		dB
	1.00		3.95		
	5.00		3.85		
	10.00		3.05		
	18.00		1.7		
	20.00		1.6		
VSWR	DC-18		1.3		:1
	18-20		1.4		

Typical Performance Data at 25°C

Frequency (MHz)	Insertion Loss	VSWR		
	(dB)	Female 2.92 mm	Male 2.92 mm	
10	3.79	1.03	1.03	
1000	3.89	1.02	1.03	
2000	3.93	1.04	1.04	
4000	3.88	1.09	1.07	
5000	3.79	1.12	1.07	
6000	3.69	1.09	1.09	
8000	3.41	1.24	1.11	
10000	3.00	1.20	1.20	
12000	2.72	1.32	1.22	
14000	2.28	1.18	1.26	
15000	2.14	1.27	1.18	
16000	1.97	1.32	1.23	
17000	1.73	1.16	1.10	
18000	1.63	1.25	1.14	
19000	1.57	1.25	1.13	
20000	1.51	1.13	1.06	





Notes A Performance and quality attributes and conditions not expressly stated in this specification document are intended to be excluded and do not form a part of this specification document. B. Electrical specifications and performance data contained in this specification document are based on Mini-Circuit's applicable established test performance criteria and measurement instructions. C. The parts covered by this specification document are subject to Mini-Circuits standard limited warranty and terms and conditions (collectively, "Standard Terms"); Purchasers of this part are entitled to the rights and benefits contained therein. For a full statement of the Standard Terms and the exclusive rights and remedies thereunder, please visit Mini-Circuit's website at www.minicircuits.com/WCLStore/terms.jsp

REV. OR ECO-002898 ZEQ-2-24K+ MCL NY 200612 Page 2 of 2

Mini-Circuits

www.minicircuits.com P.O. Box 350166, Brooklyn, NY 11235-0003 (718) 934-4500 sales@minicircuits.com