High Pass Filter

ZHFG-K3250+

50Ω 3.65 to 16.5 GHz 2.92mm Female

KEY FEATURES

- · Low Insertion Loss, 1.8 dB Typ.
- · Return Loss, 12 dB Typ.
- Stop Band Rejection, 46 dB Typ.
- · Broadband Connectorized Package.
- Power Handling: 3 Watts

APPLICATIONS

- · Test and Measurement Equipment.
- · SATCOM.
- 5G MIMO and Back Haul Radio Systems.
- · WiFi 6E.

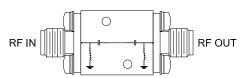


Generic photo used for illustration purposes only

PRODUCT OVERVIEW

ZHFG-K3250+ is a 50ohm high pass filter built in broad band connectorized package. Covering 3.65-16.5 GHz bandwidth, these units offer good matching within the passband and good rejection in stopband. ZHFG-K3250+ offer low insertion loss, and excellent power handling capability. It handles up to 3 W RF input power and provides a wide operating temperature range from -55°C to 125°C.

FUNCTIONAL DIAGRAM



ELECTRICAL SPECIFICATIONS^{1,2} AT +25°C

Parameter		F#	Frequency (GHz)	Min.	Тур.	Max.	Units
Pass Band	Insertion Loss	F3-F4	3.65 - 4.3	_	2.0	_	dB
		F4-F5	4.3 - 5.5	_	1.3	2.0	
		F5-F6	5.5- 14.1	_	1.1	1.8	
		F6-F7	14.1-16.5	_	2.2	_	
	Return Loss	F3-F4	3.65 - 16.5	_	11	_	dB
Stop Band	Rejection	DC-F1	DC - 2	38	46	_	-ID
		F1-F2	2 - 2.5	27	39	_	dB
	Freq. Cut-Off ³	Fc ³	3.25	_	3	_	dB

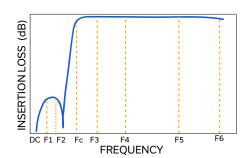
- 1. This filter is bi-directional, RF1 and RF2 ports may be interchanged, see S-Parameters for actual performance.
- 2. This component should not be used as a DC-block. In applications where DC voltage and/or current is present at either the input or output ports, external DC blocking capacitors are required.
- 3. Typical variation ± 5%

ABSOLUTE MAXIMUM RATINGS⁴

Parameter	Ratings		
Operating Temperature	-55 °C to +125 °C		
Storage Temperature	-55 °C to +125 °C		
Input Power ⁵	3 W @25°C		

- 4. Permanent damage may occur if any of these limits are exceeded.
- 5. Power rating applies only to signals within the passband. Power rating above +25°C operating temperature decreases linearly to 0.6 W at +125°C.

TYPICAL FREQUENCY RESPONSE AT +25°C

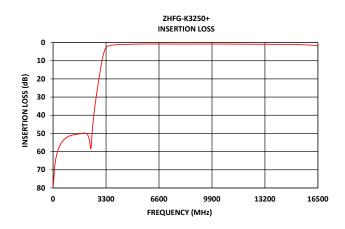


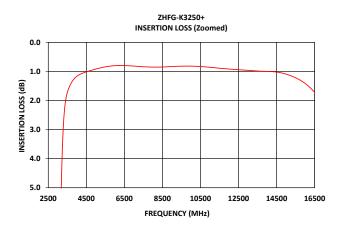
High Pass Filter

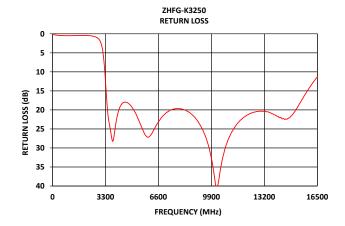
ZHFG-K3250+

 50Ω 3.65 to 16.5 GHz 2.92mm Female

TYPICAL PERFORMANCE GRAPHS









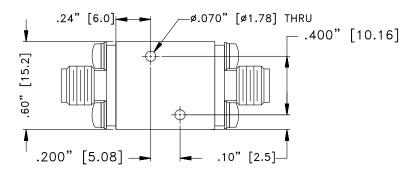
ZHFG-K3250+

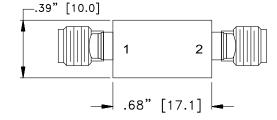
 50Ω 3.65 to 16.5 GHz 2.92mm Female

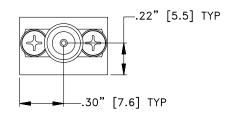
CONNECTOR DESCRIPTION

Function	Marking on Unit	Connector	
RF1 ¹	1	2.92mm Female	
RF2 ¹	2	2.92mm Female	

CASE STYLE DRAWING







Unit weight: 24grams

Dimensions are in inches (mm). Tolerances: 2 Pl.±.050"; 3 Pl.±.015"

PRODUCT MARKING*: ZHFG-K3250+

*Marking may contain other features or characters for internal lot control.



ZHFG-K3250+

ADDITIONAL INFORMATION IS AVAILABLE ON OUR DASHBOARD

CLICK HERE

	Data
Performance Data & Graphs	Graphs
	S-Parameter (S2P Files) Data Set (.zip file)
Case Style	UK3042
RoHS Status	Compliant
Environmental Ratings	ENV124

- A. Performance and quality attributes and conditions not expressly stated in this specification document are intended to be excluded and do not form a part of this specification document.
- B. Electrical specifications and performance data contained in this specification document are based on Mini-Circuits' applicable established test performance criteria and measurement instructions.
- C. The parts covered by this specification document are subject to Mini-Circuits' standard limited warranty and terms and conditions (collectively, "Standard Terms"); Purchasers of this part are entitled to the rights and benefits contained therein. For a full statement of the standard terms and the exclusive rights and remedies thereunder, please visit Mini-Circuits' website at www.minicircuits.com/terms/viewterm.html

