# **Low Noise Amplifier**

**ZRL-2150+** 

 $50\Omega$ 

950 to 2150 MHz

### **Features**

- High IP3, +33 dBm typ.
- Low Noise figure, 1.5 dB typ.
- Broadband flat gain response
- · Excellent return loss, 20 dB typ.
- Internal voltage regulated
- · Over-voltage and transient protected

### **Applications**

- PCS, UMTS
- Mobile satellite service
- Baseband amp, fiber optic driver
- Aeronautical and defense communications



Case Style: FJ893 Connectors Model **SMA** ZRL-2150+

+RoHS Compliant

The +Suffix identifies RoHS Compliance. See our web site for RoHS Compliance methodologies and qualifications

### Electrical Specifications at 25°C

Parameter	Condition (MHz)	Min.	Тур.	Max.	Units
Frequency Range		950		2150	MHz
Noise Figure	950 - 2150	_	1.5	2.2	dB
	1500 - 2000	_	1.3	2.0	
Gain	950 - 2150	22.5	25	_	dB
	1500 - 2000	23	25	_	
Gain Flatness	950 - 2150	_	±1.1	±1.8	dB
	1500 - 2000	_	±0.9	±1.5	
Output Deway at 1dB compression	950 - 2150	16.3	22	_	dBm
Output Power at 1dB compression	1500 - 2000	21.3	24	_	
Outt D	950 - 2150	_	22.5	_	dBm
Output Power at 3dB compression	1500 - 2000	_	25.2	_	
Outmust thind and an intersect regist!	950 - 2150	_	+33	_	dBm
Output third order intercept point <sup>1</sup>	1500 - 2000	_	+34	_	
Lancet VOMP	950 - 2150	_	1.3	_	:1
Input VSWR	1500 - 2000	_	1.3	_	
Outroot VOWD	950 - 2150	_	1.2	_	:1
Output VSWR	1500 - 2000	_	1.2	_	
Active Directivity	950 - 2150	_	26	_	dB
	1500 - 2000	_	21	_	
DC Supply Voltage <sup>2</sup>		_	12	_	V
Supply Current		_	255	300	mA

<sup>1. 1</sup> MHz tonse spacing.

### **Maximum Ratings**

•			
Parameter	Ratings		
Operating Temperature	-40°C to 80°C case -40°C to 60° ambient		
Storage Temperature	-55°C to 100°C		
DC Voltage	+17V		
Input RF Power (no damage)	+10 dBm		

Permanent damage may occur if any of these limits are exceeded

Notes

A. Performance and quality attributes and conditions not expressly stated in this specification document are intended to be excluded and do not form a part of this specification document.

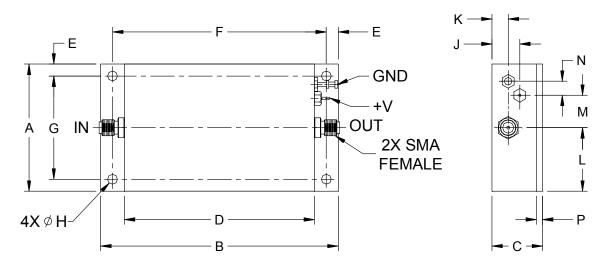
B. Electrical specifications and performance data contained in this specification document are based on Mini-Circuit's applicable established test performance criteria and measurement instructions.

C. The parts covered by this specification document are subject to Mini-Circuits standard limited warranty and terms and conditions (collectively, "Standard Terms"); Purchasers of this part are entitled to the rights and benefits contained therein. For a full statement of the Standard Terms and the exclusive rights and remedies thereunder, please visit Mini-Circuits' website at www.minicircuits.com/MCLStore/terms.jsp



<sup>2.</sup> Unit is internally voltage regulated for 6.5 to 17VDC input voltage range.

# **Outline Drawing**



## Outline Dimensions (inch mm)

В С D G Κ wt 2.00 0.10 grams 3.75 0.80 3.00 0.19 3.374 1.624 0.156 0.44 0.26 1.00 0.51 0.22 50.80 95.25 20.32 76.20 4.83 85.70 41.25 3.96 11.18 6.60 25.40 12.95

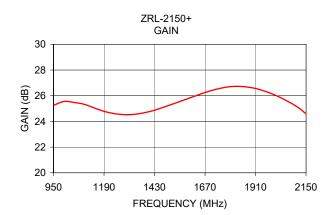
Notes

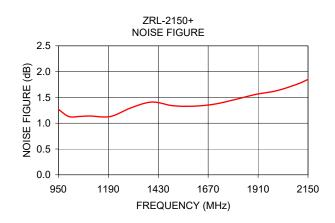
A. Performance and quality attributes and conditions not expressly stated in this specification document are intended to be excluded and do not form a part of this specification document.

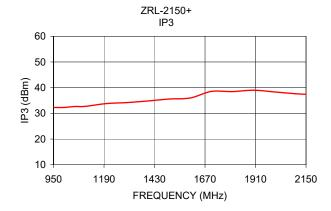
B. Electrical specifications and performance data contained in this specification document are based on Mini-Circuit's applicable established test performance criteria and measurement instructions.

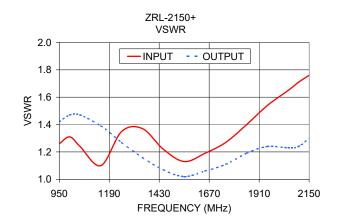
C. The parts covered by this specification document are subject to Mini-Circuits standard limited warranty and terms and conditions (collectively, "Standard Terms"); Purchasers of this part are entitled to the rights and benefits contained therein. For a full statement of the Standard Terms and the exclusive rights and remedies thereunder, please visit Mini-Circuits' website at www.minicircuits.com/MCLStore/terms.jsp











Notes
A. Performance and quality attributes and conditions not expressly stated in this specification document are intended to be excluded and do not form a part of this specification document.
B. Electrical specifications and performance data contained in this specification document are based on Mini-Circuit's applicable established test performance criteria and measurement instructions.
C. The parts covered by this specification document are subject to Mini-Circuits standard limited warranty and terms and conditions (collectively, "Standard Terms"); Purchasers of this part are entitled to the rights and benefits contained therein. For a full statement of the Standard Terms and the exclusive rights and remedies thereunder, please visit Mini-Circuits' website at www.minicircuits.com/MCLStore/terms.jsp