RACK-MOUNTED

Adapter Patch Panel

ZT-182

50Ω DC to 11 GHz N-Type Female

THE BIG DEAL

- · Convenient panel-mounted design
- Excellent VSWR
- · Flat frequency response

APPLICATIONS

- Production test set-ups
- · Simplification of cable runs
- · Interconnection of RF cables & equipment
- · Cellular base-station testing



Generic photo used for illustration purposes only

Model No.	ZT-182
Case Style	YF2075
Connectors	N-Type Female

RoHS Compliant
See our website for RoHS Compliance
methodologies and qualifications

PRODUCT OVERVIEW

Mini-Circuits panel-mounted structures provide clean, organized management of cable runs and connections in complex, high-volume test setups. Multiple connector adapters, power splitters, directional couplers and other essential RF components and test accessories can be integrated efficiently within the test system. Custom configurations are available upon request.

ZT-182 integrates 48 precision N-Type connector adapters (female to female) on to a 4U panel.

ELECTRICAL SPECIFICATIONS AT 25°C

Parameter	Frequency (GHz)	Min.	Тур.	Max.	Unit
Frequency	-	DC	-	11	GHz
Insertion Loss	DC - 6	-	0.1	-	dB
Datum Lana	DC - 6	-	35	-	AD.
Return Loss	6 - 11	-	30	-	dB

MECHANICAL & ENVIRONMENTAL SPECIFICATIONS

Dimensions	19" (W) x 4U (H)					
Case Style	YF2075					
Case Material	Aluminum (with protective coating to prevent corrosion)					
	Face	Connector	Quantity	Port Labels		
RF Connectors	Front	N-Type Female	48	01-48		
	Rear	N-Type Female	48	01-48		
	Front Panel	Rear Panel				
Panel Marking	ZT-182 N-Type Patch Panel	CE / EAC / UKCA Serial number / date code / model name				
Panel Items	Carry handles					
Temperature	Operating: 0 to +50 °C					

REV. A ECO-015207 ZT-182 MCL NY 220926

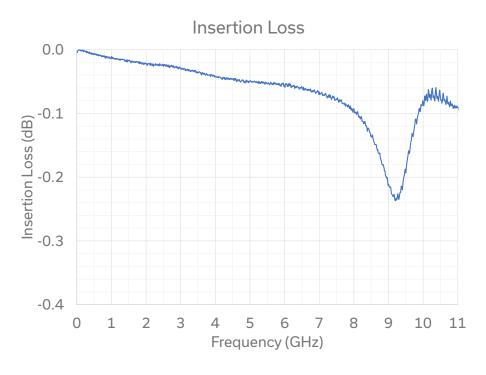


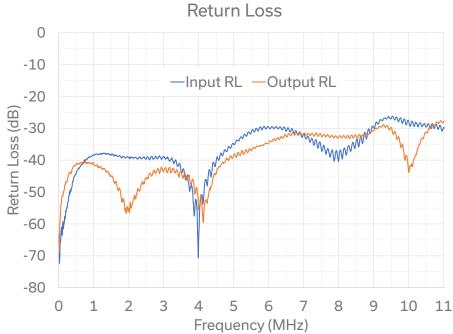
Adapter Patch Panel

ZT-182

 50Ω DC to 11 GHz N-Type Female

TYPICAL PERFORMANCE CURVES



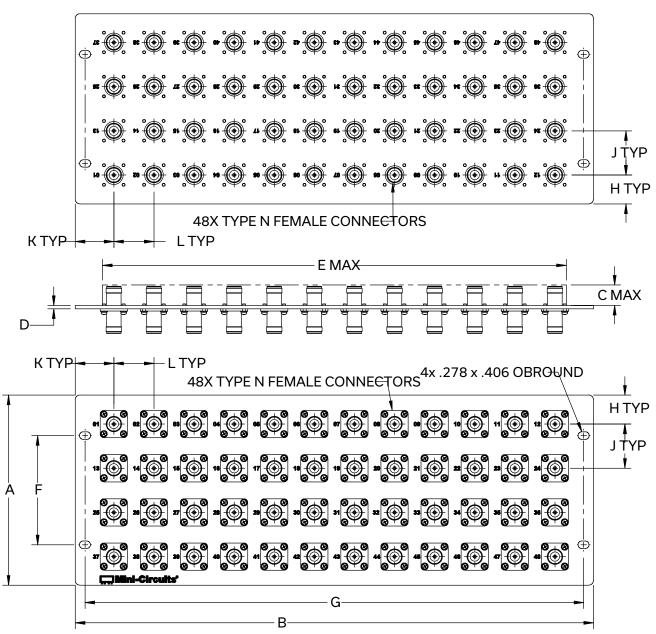


Adapter Patch Panel

ZT-182

 50Ω DC to 11 GHz N-Type Female

OUTLINE DRAWING



OUTLINE DIMENSIONS (Inch)

С Α В D Ε G J K L weight Н 6.97 19.00 0.75 0.13 17 4.000 18.28 1.06 1.62 1.42 1.47 grams 177.0 482.6 19.1 3.3 431.8 101.60 464.31 26.9 41.1 36.1 37.3 3400



Adapter Patch Panel

ZT-182

 50Ω DC to 11 GHz N-Type Female

ORDERING INFORMATION

To learn more, click here: ZT-182

Model	Description
ZT-182	48 x N-Type Female to Female Adapter Patch Panel

NOTES

- A. Performance and quality attributes and conditions not expressly stated in this specification document are intended to be excluded and do not form a part of this specification document.
- B. Electrical specifications and performance data contained in this specification document are based on Mini-Circuit's applicable established test performance criteria and measurement instructions.
- C. The parts covered by this specification document are subject to Mini-Circuits standard limited warranty and terms and conditions (collectively, "Standard Terms"); Purchasers of this part are entitled to the rights and benefits contained therein. For a full statement of the standard terms and the exclusive rights and remedies thereunder, please visit Mini-Circuits' website at www.minicircuits.com/terms/viewterm.html

