


Splitter / Combiner Panel

ZT-256

 50Ω DC to 18 GHz 12×2 -Way SMA Female

THE BIG DEAL

- · Rack-mounted RF splitter / combiner panel
- 12 x 2-way resistive splitters in 2U rack space
- All connectors on the front panel
- Wide band



Front View



Rear View
Generic photo used for illustration purposes only

APPLICATIONS

- Production test setups
- Satcom signal distribution
- Quantum computing
- · 5G FR1, Bluetooth & WiFi signal distribution

FUNCTIONAL BLOCK DIAGRAM



PRODUCT OVERVIEW

Mini-Circuits panel-mounted structures provide clean, organized management of cable runs and connections in complex, high volume test setups. Multiple connector adapters, power splitters, directional couplers and other essential RF components and test accessories can be integrated efficiently within the test system. Custom configurations are available upon request.

ZT-256 integrates 12 x 2-way splitter / combiners on to a compact panel requiring only 2U of rack space. The wideband resistive design of the splitters achieves close to the ideal 6 dB insertion loss and isolation across the full bandwidth from DC-18 GHz.

The panel is configured with all SMA RF connectors on the front for easy access within a rack-mounted test environment.

ELECTRICAL SPECIFICATIONS AT +25°C (EACH SPLITTER)

Parameter	Conditions	Min	Тур	Max	Units
Frequency		DC		18	GHz
	DC - 6 GHz		6.5	7.3	
Insertion Loss	6 – 12 GHz		7.1	8.0	dB
	12 – 18 GHz		8.0	8.7	
	DC - 6 GHz	5.0	6.2		
Isolation	6 – 12 GHz	5.5	6.5		dB
	12 – 18 GHz	6.0	7.0		
	DC - 6 GHz		25		
Return Loss	6 – 12 GHz		20		dB
	12 – 18 GHz		12		
Input Power	As a splitter			+20	dBm

REV. A ECO-022135 ZTM-256 MCL NY





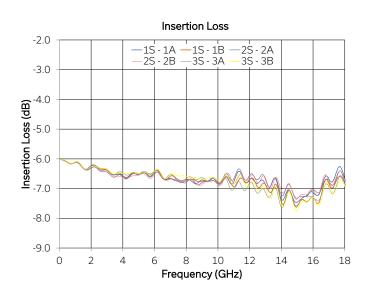
RACK-MOUNTED

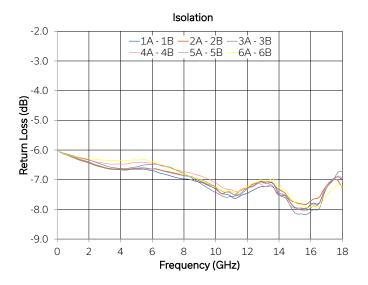
Splitter / Combiner Panel

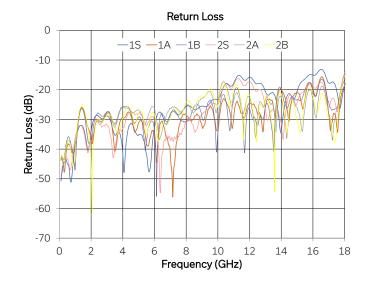
ZT-256

 50Ω DC to 18 GHz 12×2 -Way SMA Female

TYPICAL PERFORMANCE GRAPHS









RACK-MOUNTED

Splitter / Combiner Panel

ZT-256

 50Ω DC to 18 GHz 12×2 -Way SMA Female

ABSOLUTE MAXIMUM RATINGS

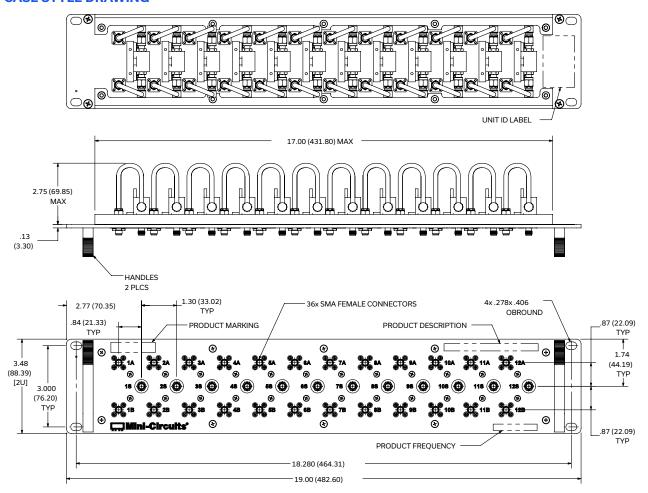
Parameter	Conditions	Limits	Units
Temperature	Operating 0 to +50		°C
	Storage		

Permanent damage may occur if any of these limits are exceeded. Operating in the range between operating power limits and absolute maximum ratings for extended periods of time may result in reduced life and reliability.

CONNECTIONS

Port	Connector
Splitter 1-12, ports S, A & B	SMA female

CASE STYLE DRAWING



Weight: 1240 grams.

Dimensions are in inches (mm). Tolerances: 2 Pl.±.03 inch; 3 Pl.±.015 inch.

PRODUCT MARKING*

Product Marking: ZT-256

Product Description: 12 x 2-Way Resistive Splitter Panel

Product Frequency: DC to 18 GHz

Unit ID Label: Serial number and other identification marks

*Marking may contain other features or characters for internal lot control



Splitter / Combiner Panel

ZT-256

 50Ω DC to 18 GHz 12×2 -Way SMA Female

DETAILED MODEL INFORMATION IS AVAILABLE ON OUR WEBSITE CLICK HERE

Case Style	AAR2582	
Environmental Rating	ENV55	
Regulatory Compliance	Refer to our website for compliance methodologies and qualifications	www.minicircuits.com/quality/environmental_introduction.html

Contact Us: testsolutions@minicircuits.com

Included Accessories	Part Number	Description
	HT-4-SMA	SMA connector wrench (4" length)

NOTES

- A. Performance and quality attributes and conditions not expressly stated in this specification document are intended to be excluded and do not form a part of this specification document.
- B. Electrical specifications and performance data contained in this specification document are based on Mini-Circuit's applicable established test performance criteria and measurement instructions.
- C. The parts covered by this specification document are subject to Mini-Circuits standard limited warranty and terms and conditions (collectively, "Standard Terms"); Purchasers of this part are entitled to the rights and benefits contained therein. For a full statement of the standard terms and the exclusive rights and remedies thereunder, please visit Mini-Circuits' website at www.minicircuits.com/terms/viewterm.html

