50Ω DC to 12 GHz



Product Overview

Mini-Circuits' ZTVX-8-12 is a flexible, 2 by 8 blocking switch matrix covering DC to 12 GHz with low insertion loss and high isolation. The compact 2U height, 19-inch rack-mountable chassis includes all RF connections (SMA) on the front panel. This system is ideal for expanding a standard 2 port VNA for multi-port or multi-device testing:

- Parallel testing of multiple 2 port devices such as filter or amplifier characterisation
- · Production testing of splitter / combiner or switch components with high port counts
- · Testing of MIMO systems with high channel counts

The system can be controlled via USB or Ethernet (supporting both HTTP and Telnet network protocols). Full software support is provided, including our user-friendly GUI application for Windows and a full API with programming instructions for Windows and Linux environments (both 32-bit and 64-bit systems).

The full ZTVX series also includes options for both 50Ω and 75Ω testing over a range of frequency bands, with switch configurations from 2 x 8 up to 2 x 32.

Key Features

Feature	Advantages	
High port counts	Bi-directional operation from 2 to 8 ports facilitates a wide range of switch applications	
Compact package	The 2U height, rack-mountable chassis is easily located beneath a VNA or in a rack test environment.	
Ethernet Control	Remote control from any computer or device with a network connection (HTTP or Telnet protocols).	
USB HID (Human Interface Device)	Local control via USB connection with no driver installation required. Compatible with Windows® or Linux® operating systems using 32 and 64 bit architectures.	
Full software support	The user friendly Windows GUI (graphical user interface automation) allows manual control straight out of the box. A full API (application programming interface), programming examples and manuals are provided to allow automation in most programming environments.	

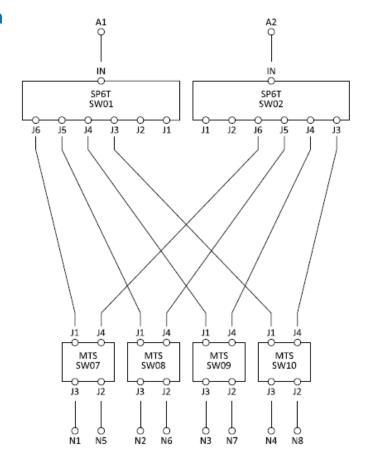
Please contact testsolutions@minicircuits.com for support



Mechanical Specifications

Dimensions	19" (W) x 2U (H) x 20" (D)				
Case Drawing	99-01-2294				
Case Material	Aluminum (with protective coating to prevent corrosion) Reinforced cover to support VNA mounted on top of switch matrix				
	Panel	Connector	Quantity	Port Labels	
RF Connectors	F	SMA female	2	A1 – A2	
	Front		8	N1 – N8	
Panel Items	Front Panel			Rear Panel	
Panel Marking	Model name 2 x 8 Switch Matrix DC - 12 GHz			• CE • EAC • Serial number / date code / model name	
Other Connectors				AC mains power input (IEC C14 inlet) USB type B socket RJ45 (LAN) socket	
Other	Power on / off switch with LED LED switch path indicators Carry handles			Cooling fan	
Power Supply	AC mains power input (90-260 V, 47-63 Hz)				
Fuse	2A, 250V rating				
Temperature	Operating: 0 to +50 °C				

Block Diagram

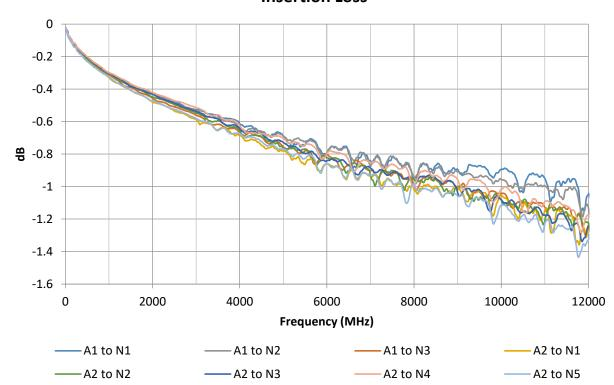


Electrical Specifications at 25°C

Parameter	Conditions	Min	Тур	Max	Units	
Frequency		DC		12	GHz	
Insertion Loss	DC - 6 GHz		1.0	1.4	40	
	6 - 12 GHz	6 - 12 GHz 1.6 2.0		dB		
Return Loss	DC - 4 GHz		20	AD.		
	4 - 12 GHz		17		dB	
Isolation	A _x to N _y when disconnected		100		4D	
	A _x to A _y or N _x to N _y		100		dB	
Input Power				+30	dBm	

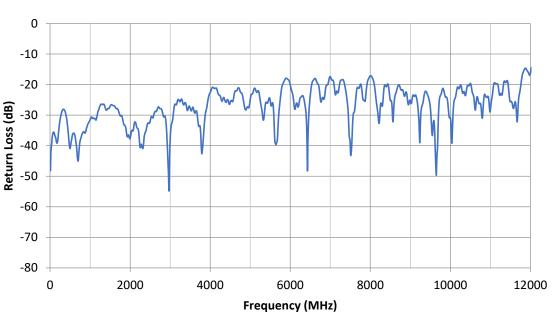
Typical Performance Data

Insertion Loss

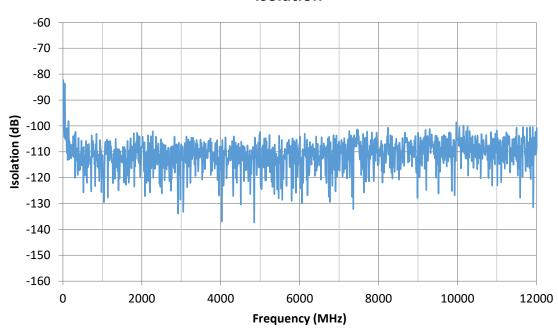


Typical Performance Data

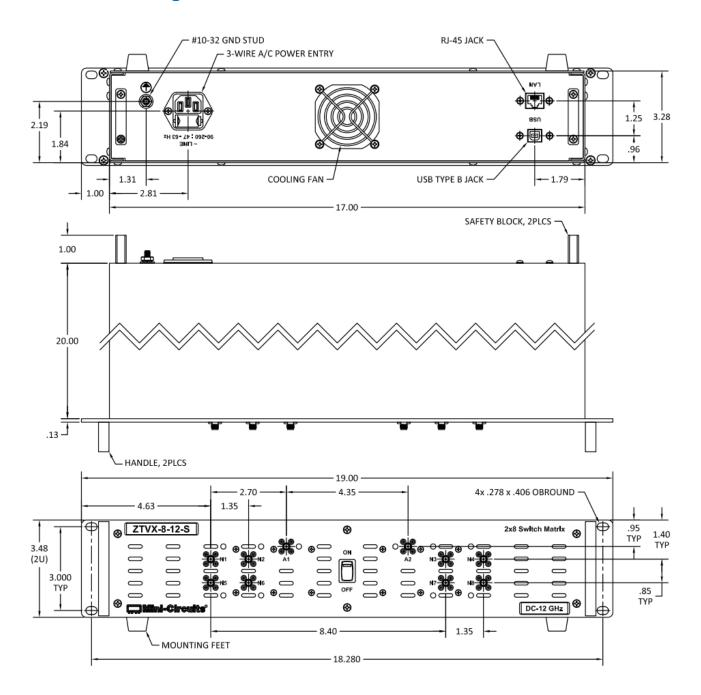




Isolation



Outline Drawing



Software Specifications

• Please contact testsolutions@minicircuits.com for support

Ethernet	Supported Protocols	TCP / IP, HTTP, Telnet, DHCP, UDP		
Control	Max Data Rate	10 Mbps (10Base-T Half Duplex)		
USB	Supported Protocols	HID - Full Speed		
Control	Min Communication Time	3 ms typ		
Software Support	 Mini-Circuits' Universal GUI for USB & LAN control (Windows only) ASCII / SCPI command syntax for LAN programming (all OS) ActiveX / .Net DLL APIs for USB programming (Windows only) Interrupt codes for direct USB programming (all OS) Full programming instructions and examples for a wide range of languages 			
Downloads	Software & Documentation	https://www.minicircuits.com/softwaredownload/ztvx.html		

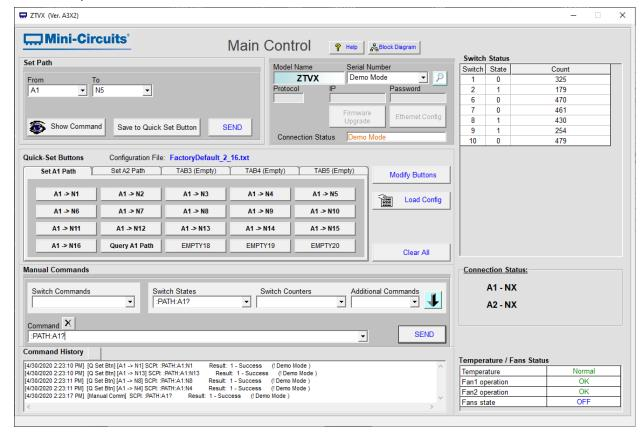
Programming Commands

- The key ASCII / SCPI commands for control of the system are summarized below
- These can be sent via the USB or Ethernet API
- Please refer to the programming manual for full details

Command / Query	Description	
:MN?	Read model name	
:SN?	Read serial number	
:FIRMWARE?	Read firmware version	
	Set the path between 2 switch ports:	
·DATILia nontin nont	a_port = "Input" port	
:PATH:a_port:n_port	n_port = "Output" port	
	Example: :PATH:A1:N8 (connect A1 to N8)	
- DATIL - Smooth)	Check which "output" is connected to a specified	
:PATH:input?	input port	

Software Specifications

- Connect via USB or Ethernet
- Run GUI in "demo mode" to evaluate software without a hardware connection
- View and set all switch paths
- · Configure Ethernet settings
- Upgrade firmware
- · Send SCPI commands
- View temperature & fan status



Ordering Information

Please contact Mini-Circuits' Test Solutions department for price and availability: **testsolutions@minicircuits.com**

Included Accessories

Model Name Quantity		Description
CBL-3W-xx*	1	AC power cord (IEC C13 connector to local plug)
USB-CBL-AB-7+	1	USB cable (6.8 ft)
CBL-RJ45-MM-5+	1	Ethernet cable (5 ft)
HT-4-SMA	1	SMA Cable Wrench (4 in)

^{*}Please specify one option on the purchase order, at no charge

Cable Model	Region
CBL-3W-US	USA
CBL-3W-EU	Europe
CBL-3W-IL	Israel
CBL-3W-UK	UK
CBL-3W-AU	Australia / China

Additional Notes

- A. Performance and quality attributes and conditions not expressly stated in this specification document are intended to be excluded and do not form a part of this specification document.
- B. Electrical specifications and performance data contained in this specification document are based on Mini-Circuit's applicable established test performance criteria and measurement instructions.
- C. The parts covered by this specification document are subject to Mini-Circuits standard limited warranty and terms and conditions (collectively, "Standard Terms");
 Purchasers of this part are entitled to the rights and benefits contained therein. For a full statement of the Standard Terms and the exclusive rights and remedies thereunder, please visit Mini-Circuits' website at www.minicircuits.com/MCLStore/terms.jsp