Wideband, DC Pass **Directional Couplers** ZUDC-Series

Up to 50W 10 and 20 dB 6 to 18 GHz 50Ω

The Big Deal

- Wideband, 6 to 18 GHz
- Excellent Coupling Flatness, ±0.3 dB typ.
- Power Handling up to 50W



CASE STYLE: HT3059

Product Overview

The Mini-Circuits ZUDC family of wideband directional couplers offers exceptional performance spanning frequencies from 6 to 18 GHz. Available in models with 10 and 20 dB coupling, these couplers provide excellent coupling flatness, good directivity, and power handling up to 50W. They are ideal for lab testing applications as well as for power monitoring over wide bands, among other applications.

Kev Features

Feature	Advantages		
Wide bandwidth	With a bandwidth spanning 6 to 18 GHz, ZUDC couplers are ideal for most lab testing applications, avoiding the need to switch components for different frequency bands.		
Excellent Directivity • 16 dB typ. at 12 GHz	High directivity allows sampling of input powers with minimal detrimental effects due to output mismatches.		
Excellent coupling flatness • +0.3 dB typ. at 12 GHz	Excellent coupling flatness over the entire frequency range eliminates the need for compensation circuits in most cases.		
Excellent Return Loss (IN&OUT) • 31 dB typ. at 12 GHz	Good return loss over 6 to 18 GHz minimizes undesired reflections and resulting ampli- tude ripple.		

- A Performance and quality attributes and conditions not expressly stated in this specification document are intended to be excluded and do not form a part of this specification document. B. Electrical specifications and performance data contained in this specification document are based on Mini-Circuit's applicable established test performance criteria and measurement instructions. C. The parts covered by this specification document are subject to Mini-Circuits standard limited warranty and terms and conditions (collectively, "Standard Terms"); Purchasers of this part are entitled to the rights and benefits contained therein. For a full statement of the Standard Terms and the exclusive rights and remedies thereunder, please visit Mini-Circuit's website at www.minicircuits.com/MCLStore/terms.jsp



Notes

Wideband, DC Pass Directional Coupler

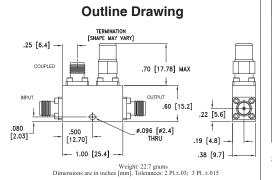
50 Ω 20dB Up to 50W

Maximum Ratings

Operating Temperature	-55°C to 85°C
Storage Temperature	-55°C to 100°C
Supplied Termination	1W
DC Current	1A

Coaxial Connections

INPUT	IN
OUTPUT	OUT
COUPLED	CPL
TERMINATION (50Ω) INCLUDED	_



6 to 18 GHz

Features

- Wide frequency range, 6 to 18 GHz
- Excellent coupling flatness, ±0.2 dB typ.
- Good directivity, 25 dB typ. at 12 GHz
- Excellent return loss, 33 dB typ. at 12 GHz
- DC current pass through input to output

Applications

- Cellular infrastructure
- Military
- Lab use

ZUDC20-06183-S+



CASE STYLE: HT3059

Connectors SMA-Female ZUDC20-06183-S+

+RoHS Compliant The +Suffix identifies RoHS Compliance. See our web site for RoHS Compliance methodologies and qualifications

Electrical Specifications at 25°C

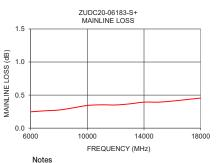
Parameter	Frequency (GHz)	Min.	Тур.	Max.	Units
Operating Frequency		6		18	GHz
Nominal Coupling	6 – 18	—	20±1.25	—	dB
Coupling Flatness	6 - 18	_	±0.2	±0.9	dB
Mainline Loss ¹	6 - 18	_	0.37	0.6	dB
Directivity	6 - 18	12	21	_	dB
Return Loss (In & Out)	6 - 18	15.5	26	_	dB
Return Loss (Coupling)	6 - 18	13.9	23	_	dB
Input Power ²	6 – 18	_	_	50	W

1. Mainline loss includes coupling loss.

2. Up to 25°C, derates linearly to 5W at 100°C

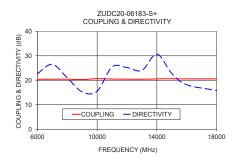
Typical Performance Data

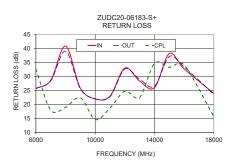
Ele	ctrical Schen	natic
DC+RFo INPUT		o DC+RF OUTPUT
	COUPLED	



Frequency (MHz)	Mainline Loss ¹ (dB)	Coupling (dB)	Directivity (dB)	Return Loss (dB)		
(1112)	In-Out	In-Cpl	(02)	In	Out	Cpl
6000	0.25	20.41	22.73	25.68	25.64	32.63
7000	0.26	20.43	26.52	28.57	28.41	17.97
8000	0.27	20.45	21.01	40.79	39.01	18.96
9000	0.31	20.29	15.25	25.79	25.59	22.39
10000	0.34	20.65	15.52	21.96	21.99	14.63
11000	0.35	20.49	25.44	22.97	22.78	18.73
12000	0.35	20.45	25.19	32.99	32.62	24.70
13000	0.37	20.42	24.05	28.32	29.01	22.56
14000	0.39	20.56	30.69	26.00	26.48	34.65
15000	0.39	20.62	22.78	38.11	37.07	33.22
16000	0.41	20.55	18.17	32.67	33.38	34.09
18000	0.46	20.59	15.83	23.94	23.62	15.69

1.Mainline loss includes coupling loss





A Performance and quality attributes and conditions not expressly stated in this specification document are intended to be excluded and do not form a part of this specification document. B. Electrical specifications and performance data contained in this specification document are based on Mini-Circuit's applicable established test performance criteria and measurement instructions. C. The parts covered by this specification document are subject to Mini-Circuits standard limited warranty and terms and conditions (collectively, "Standard Terms"); Purchasers of this part are entitled to the rights and benefits contained therein. For a full statement of the Standard Terms and the exclusive rights and remedies thereunder, please visit Mini-Circuits.com/MCLStore/terms.jsp

REV. OR ECO-004481 ZUDC20-06183-S+ CM/CP/AM 201008 Page 2 of 2

Mini-Circuits

www.minicircuits.com P.O. Box 350166, Brooklyn, NY 11235-0003 (718) 934-4500 sales@minicircuits.com