Coaxial Reflectionless ow Pass Filter

ZXLF Series

DC to 11 GHz 50Ω



The Big Deal

- Patented design terminates Stopband signals
- Stopband up to 35 GHz
- High Stopband rejection, up to 50 dB

Product Overview

Mini-Circuits' ZXLF Series reflectionless filters employs a novel filter topology which absorbs and terminates stop band signals internally rather than reflecting them back to the source. Reflectionless filters eliminate stopband reflections, allowing them to be paired with sensitive devices and used in applications that otherwise require circuits such as isolation amplifiers or attenuators. This is developed in a new broadband, stable connectorized package.

Key Features

Feature	Advantages
Easy integration with sensitive reflective components, e.g. mixers, multipliers	Reflectionless filters absorb unwanted signals, preventing reflections back to the source. This reduces generation of additional unwanted signals without the need for extra components like attenuators, improving system dynamic range.
Cascadable	Reflectionless filters can be cascaded in multiple sections to provide sharper and higher attenuation, while also preventing any standing waves that could affect pass band signals.
Excellent stability over temperature	Minimal variation in electrical performance across temperature.
Operating temperature up to 105°C	Suitable for operation close to high power components.
Broadband connectorized package	The connectorized package works well even in high frequencies and easy to interface with other devices. This is well suited for test setups.

A. Performance and quality attributes and conditions not expressly stated in this specification document are intended to be excluded and do not form a part of this specification document.

B. Electrical specifications and performance data contained in this specification document are based on Mini-Circuit's applicable established test performance criteria and measurement instructions.

C. The parts covered by this specification document are subject to Mini-Circuits standard limited warranty and terms and conditions (collectively, "Standard Terms"); Puchasers of this part are entitled to the rights and benefits contained therein. For a full statement of the Standard Terms and the exclusive rights and remedies thereunder, please visit Mini-Circuits' website at www.minicircuits.com/MCLStore/terms.jsp

Low Pass Filter

50Q DC to 1900 MHz

• Match to 50Ω in the stop band, eliminates

• Temperature stable, up to 105°C

Protected by US Patent No. 8,392,495

ZXLF-K192+



Generic photo used for illustration purposes only

CASE STYLE: UK3042 Connectors 2.92mm-F ZXLF-K192+

Electrical Specifications at 25°C

= iootiiotii opoomiotiiotii ut zo o							
Par	rameter	F# Frequency (MHz) Min.		Min.	Тур.	Max.	Unit
	_ Insertion Loss		DC- 1900	-	1.8	2.5	dB
Pass Band	Pass Band VSWR	F2	2400	-	3.0	-	dB
		DC-F1	DC- 1900	-	1.2	-	:1
	Dejection	F3-F4	3480 - 11200	12	15	-	dB
Stop Band	Rejection	F4-F5	11200 - 25000	-	22	-	dB
Stop Band	VSWR	F3-F4	3480 - 11200	-	1.2	-	:1
		F4-F5	11200 - 25000	-	2.1	-	:1

Applications

• Telecomm

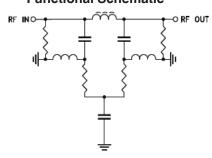
Features

Cascadable

undesired reflections

- · Military / Defense
- 4G
- GPS
- VHF/UHF radios

Functional Schematic



Typical Frequency Response

FREQUENCY (MHz) DC F1 F2 F3 INSERTION LOSS (dB

+RoHS Compliant The +Suffix identifies RoHS Compliance. See our web site for RoHS Compliance methodologies and qualifications

Absolute Maximum Ratings³

Parameter	Ratings		
Operating Temperature	-55°C to +105°C		
Storage Temperature	-55°C to +105°C		
RF Power Input, Passband (DC-F1)1	2W at 25°C		
RF Power Input, Stopband (F2-F5) ²	0.2W at 25°C		

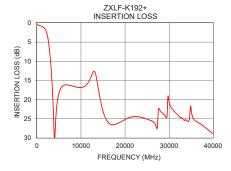
- Passband rating derates linearly to 1W at 105°C ambient
- ² Stopband rating derates linearly to 0.1W at 105°C ambient
- ³ Permanent damage may occur if any of these limits are exceeded

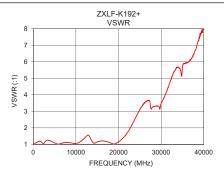
ESD rating

Human body model (HBM): Class 1A (250 to <500V) in accordance with ANSI/ESD 5.1-2001

Typical Performance Data at 25°C

Insertion Loss (dB) 0.46 0.40 0.45	VSWR (:1) 1.01 1.01
0.40	
	1.01
0.45	
0.40	1.01
0.52	1.02
0.65	1.07
0.87	1.15
1.18	1.19
1.70	1.15
3.41	1.04
8.78	1.23
16.53	1.26
16.36	1.02
16.83	1.06
16.18	1.20
14.80	1.37
16.83	1.06
25.68	1.21
25.17	1.16
25.10	3.10
28.93	7.95
	0.65 0.87 1.18 1.70 3.41 8.78 16.53 16.36 16.83 16.18 14.80 16.83 25.68 25.17





- Notes

 A. Performance and quality attributes and conditions not expressly stated in this specification document are intended to be excluded and do not form a part of this specification document.

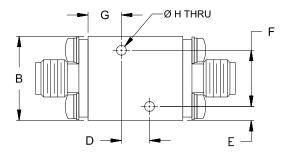
 B. Electrical specifications and performance data contained in this specification document are based on Mini-Circuit's applicable established test performance criteria and measurement instructions.

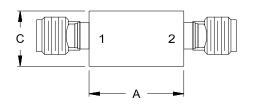
 C. The parts covered by this specification document are subject to Mini-Circuits standard limited warranty and terms and conditions (collectively, "Standard Terms"); Purchasers of this part are entitled to the rights and benefits contained therein. For a full statement of the Standard Terms and the exclusive rights and remedies thereunder, please visit Mini-Circuits' website at www.minicircuits.com/MCLStore/terms.jsp

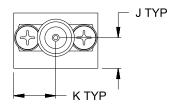
Coaxial Connections

PORT - 1	2.92mm-Female		
PORT - 2	2.92mm-Female		

Outline Drawing







Outline Dimensions (inch)

F	E	D	С	В	Α
.400	.10	.200	.39	.60	.68
10.16	2.5	5.08	10.0	15.2	17.1
Wt.		K	J	Н	G
grams		.30	.22	.070	.24
24		7.6	5.5	1.78	6.0

Note: Please refer to case style drawing for details

Notes
A. Performance and quality attributes and conditions not expressly stated in this specification document are intended to be excluded and do not form a part of this specification document.
B. Electrical specifications and performance data contained in this specification document are based on Mini-Circuit's applicable established test performance criteria and measurement instructions.
C. The parts covered by this specification document are subject to Mini-Circuits standard limited warranty and terms and conditions (collectively, "Standard Terms"); Purchasers of this part are entitled to the rights and benefits contained therein. For a full statement of the Standard Terms and the exclusive rights and remedies thereunder, please visit Mini-Circuits' website at www.minicircuits.com/MCLStore/terms.jsp