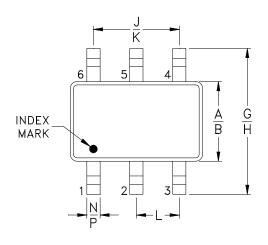
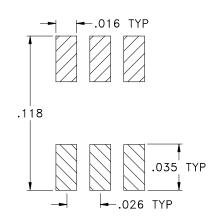
CA1389

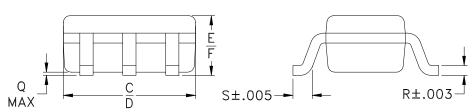
Outline Dimensions



PCB Land Pattern



Suggested Layout, Tolerance to be within ±.002



CASE#	A	В	С	D	Е	F	G	Н	J	K
CA1389	.045	.053	.073	.089	.031	.039	.079	.091	.051	.051
	(1.15)	(1.35)	(1.85)	(2.25)	(0.80)	(1.00)	(2.00)	(2.30)	(1.30)	(1.30)

CASE#	L	M	N	P	Q	R	S	T	WT. GRAM	
CA1389	.026	-	.006	.012	.004	.007	.012	-	.010	
	(0.65)	-	(0.15)	(0.30)	(0.09)	(0.165)	(0.31)	-		

Dimensions are in inches (mm). Tolerances: 2Pl. $\pm .01$; 3Pl. $\pm .005$

Notes:

1. Case material: Plastic.

2. Termination finish:

For RoHS Case Styles: Matte Tin plate.

3. Primary dimensions are in millimeters.



INTERNET http://www.minicircuits.com

P.O. Box 350166, Brooklyn, New York 11235-0003 (718) 934-4500 Fax (718) 332-4661

Distribution Centers NORTH AMERICA 800-654-7949 • 417-335-5935 • Fax 417-335-5945 • EUROPE 44-1252-832600 • Fax 44-1252-837010

Mini-Circuits ISO 9001 & ISO 14001 Certified