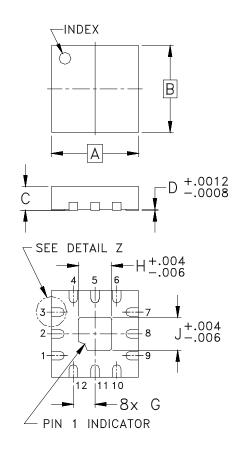
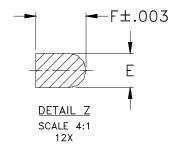
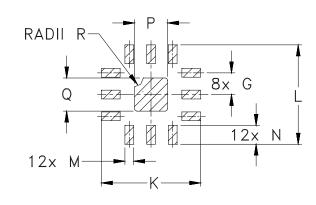
MT1818

Outline Dimensions





PCB Land Pattern



Suggested Layout, Tolerance to be within ±.002

CASE#	A	В	C	D	Е	F	G	Н	J	K	L	M	N
MT1818	.079	.079	.022	.0008	.008	.011	.020	.030	.030	.090	.090	.008	.018
WITTOTO	(2.00)	(2.00)	(0.55)	(0.02)	(0.20)	(0.29)	(0.50)	(0.76)	(0.76)	(2.29)	(2.29)	(0.20)	(0.44)

CASE#	P	Q	R	WT, GRAM
MT1818	.030 (0.76)	.030 (0.76)	.008	.010

Dimensions are in inches (mm). Tolerances: 3 Pl. ± .002

Notes:

1. Case material: Plastic.

2. Termination finish: Ni Pd Au.



INTERNET http://www.minicircuits.com

P.O. Box 350166, Brooklyn, New York 11235-0003 (718) 934-4500 Fax (718) 332-4661

Distribution Centers NORTH AMERICA 800-654-7949 • 417-335-5935 • Fax 417-335-5945 • EUROPE 44-1252-832600 • Fax 44-1252-837010

Mini-Circuits ISO 9001 & ISO 14001 Certified