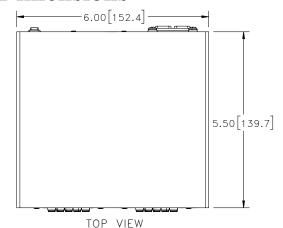
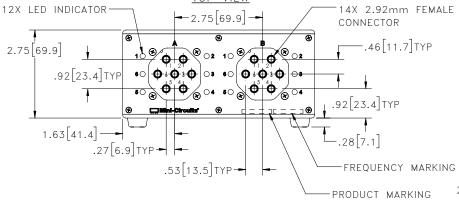
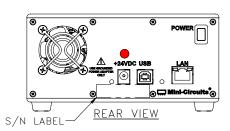
Outline Dimensions

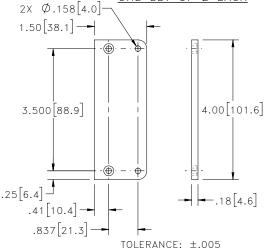


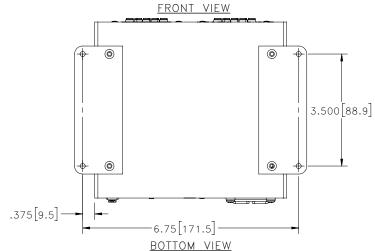




BRACKET OPTION

SET OF 2 EACH





SHOWN WITH RUBBER FEET REMOVED AND BRACKETS INSTALLED

Notes:

- Case material: Aluminum (with protective coating to prevent corrosion).
- Dimensions are in inches [mm]. Tolerances: 2 Pl. ±.03 inch; 3 Pl. ±.015 inch.
- Weight: 1260 grams.
- Marking may contain other features or characters for internal lot control.

INSTRUCTIONS FOR MOUNTING BRACKETS:

TOOL REQUIRED: PHILLIPS HEAD SCREWDRIVER

STEP 1: REMOVE RUBBER FEET

FROM THE BOTTOM OF THE UNIT, DO NOT DISCARD THE FASTENERS.

STEP 2: MOUNT THE BRACKETS WITH THE **FASTENERS**

.18[4.6]

REMOVED IN STEP 1, USING THE COUNTER BORE HOLES IN THE BRACKET.





P.O. Box 350166, Brooklyn, New York 11235-0003 (718) 934-4500 Fax (718) 332-4661 For detailed performance specs & shopping online see Mini-Circuits web site The Design Engineers Search Engine Provides ACTUAL Data Instantly From MINI-CIRCUITS At: www.minicircuits.com

