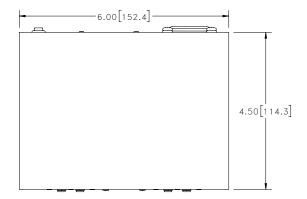
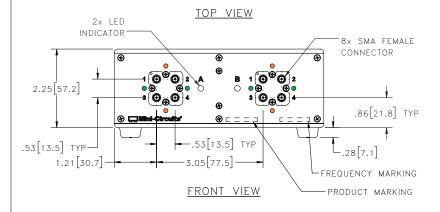
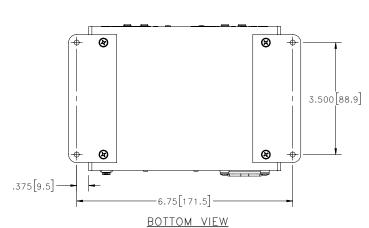
Outline Dimensions

SH2618

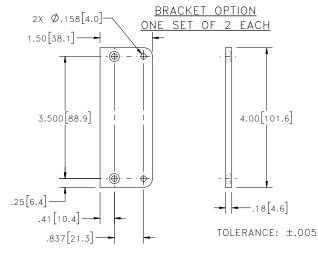






SHOWN WITH RUBBER FEET REMOVED AND BRACKETS INSTALLED

POWER POWER SHIP CIRCUITS AND MINI-CIRCUITS AND



Notes:

- 1. Case material: Aluminum (with protective coating to prevent corrosion).
- 2. Dimensions are in inches [mm]. Tolerances: 2 Pl. ±.03 inch; 3 Pl. ±.015 inch.
- 3. Weight: 920 grams.
- 4. Marking may contain other features or characters for internal lot control.

INSTRUCTIONS FOR MOUNTING BRACKETS:
TOOL REQUIRED: PHILLIPS HEAD

SCREWDRIVER

STEP 1: REMOVE RUBBER FEET FROM THE BOTTOM OF THE UNIT,

DO NOT DISCARD THE FASTENERS.
STEP 2: MOUNT THE BRACKETS WITH THE

FASTENERS
REMOVED IN STEP 1, USING THE COUNTER
BORE HOLES IN THE BRACKET.





P.O. Box 350166, Brooklyn, New York 11235-0003 (718) 934-4500 Fax (718) 332-4661 For detailed performance specs & shopping online see Mini-Circuits web site

The Design Engineers Search Engine Provides ACTUAL Data Instantly From MINI-CIRCUITS At: www.minicircuits.com

