

# 086-14SMRSM+

Mini-Circuits

 $50\Omega$  14 inch DC to 18 GHz Right Angle SMA Male to SMA Male

### **THE BIG DEAL**

- Right-Angle connection capable of DC to 18 GHz
- Low Loss, 1.36 dB at 18 GHz
- Excellent Return Loss, 26 dB at 18 GHz
- Hand formable to almost any custom shape without special bending tools
- 6mm bend radius for tight installations
- Anti-torque nut prevents cable stress during installation
- Insulated outer jacket standard<sup>1</sup>
- Connector interface, meets MIL-STD-348
- Ideal for interconnect of assembled systems

### **APPLICATIONS**

- Replacement for custom bent 0.086" semi-rigid cables
- Communication Receivers and Transmitters
- Military and Aerospace System
- Environmental and Test Chambers

### **PRODUCT OVERVIEW**

Generic photo used for illustration purposes only
Model No. 086-14SMRSM+

Woder No.	000 1450010500
Case Style	KP1573-14
Connectors	Right Angle SMA- Male to SMA-Male

+RoHS Compliant The +Suffix identifies RoHS Compliance. e our website for methodologies and qualification

086 SMRSM model series coaxial cables are ideal for integrating coaxial components and sub-assemblies in tight spaces and dense system configurations. Single right-angle SMA connection minimizes bend-radius at one connection port and is ideal for layouts with connections between perpendicular aspects. Sturdy, hand-formable cable construction maintains shape after bending with bend-radius as small as 6mm. 086 SMRSM coaxial cables have the advantages of wide frequency range, excellent return loss, and high power handling. Available in lengths from 3" to 24".

### **KEY FEATURES**

Feature	Advantages
Hand-Formable RF Cables	The 086 Series Hand-Flex <sup>™</sup> cables are hand formable making them ideal for use integrating coaxial components and sub-assemblies without the need for special cable-bending tools and alleviating the risk of damage during the bending process typical of semi-rigid coaxial cable assemblies.
Tight Bend Radius	Capable of only 6mm bend radius, the 086 Hand-Flex™ series is able to make connections in tight spaces making these cables ideal for dense system integration.
18 GHz Right-Angle Connector	Using a custom right-angle connector, the 086 SMRSM Series is able to meet system requirements of 90° connections without bending and sacrificing high frequency performance up to 18 GHz.
Excellent Return loss	Supporting typical return loss of 26 dB to 6 GHz and 19 dB to 18 GHz, the 086 Series Hand-Flex <sup>™</sup> Cables are ideally suited for interconnecting a wide variety of RF components while minimizing VSWR ripple contribution due to mating cables & connectors.
Good Power Handling Capability: • 211W at 0.5 GHz • 35W at 18 GHz	Mini-Circuits 086 Cable series can support medium to high RF power levels enabling these cables to be used in the transmit path. (power rating is at sea-level altitudes)
Built-in Anti-torque nut	Mini-Circuits 086 Series Hand-Flex <sup>™</sup> cables include an anti-torque feature to support the straight SMA connector body during installation alleviating risk of stress to the connector/cable interface.
Jacketed and Unjacketed options	Standard 086 Series cables include a blue FEP insulator jacket reducing the risk of accidental shorting of DC power lines or active pins during installation and operation. Un-jacketed versions are available upon request.

REV. B ECO-017366 086-14SMRSM+ MCL NY 231215





### Mini-Circuits

50Ω

14 inch DC to 18 GHz Right Angle SMA Male to SMA Male

## **ELECTRICAL SPECIFICATIONS AT +25°C**

Parameter	Frequency (GHz)	Min.	Тур.	Max.	Units	
Frequency Range		DC		18	GHz	
Length <sup>2</sup>		14			inches	
	DC - 2	_	0.40	0.60		
	2 - 6	_	0.71	1.06		
Insertion Loss	6 - 10	_	0.93	1.42	dB	
	10 - 18	_	1.36	1.96		
	DC - 2	20	36	_		
Detune Loop	2 - 6	18	34	_	dB	
Return Loss	6 - 10	16	31	_		
	10 - 18	16	26	_		

1. Unjacketed cable also available upon request.

2. Custom sizes available, consult factory.

### **ABSOLUTE MAXIMUM RATINGS**

Parameter	Ratings		
Operating Temperature	-55°C to +105°C		
Storage Temperature	-55°C to +105°C		
	211W at 0.5 GHz		
	150W at 1 GHz		
Power Handling at +25°C, Sea Level	104W at 2 GHz		
Power Handling at +25 C, Sea Lever	59W at 6 GHz		
	45W at 10 GHz		
	35W at 18 GHz		

Permanent damage may occur if any of these limits are exceeded.

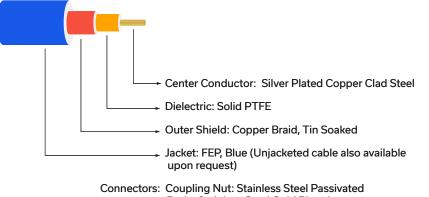


# 086-14SMRSM+

Mini-Circuits

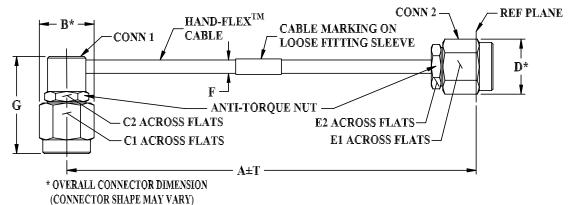
14 inch DC to 18 GHz Right Angle SMA Male to SMA Male

### **CABLE CONSTRUCTION**



Body: Stainless Steel Gold Plated Center Pin: Brass, Gold Plated

### **OUTLINE DRAWING**



OUTLI	NE DIMENSIONS (Inch)									
Α	в	C1	C2	D	E1	E2	F	G	т	wt
14.0	.36	.313	.250	.36	.313	.250	.108	.634	0.15	grams
355.60	9.14	7.95	6.35	9.14	7.95	6.35	2.75	16.10	3.81	12.40





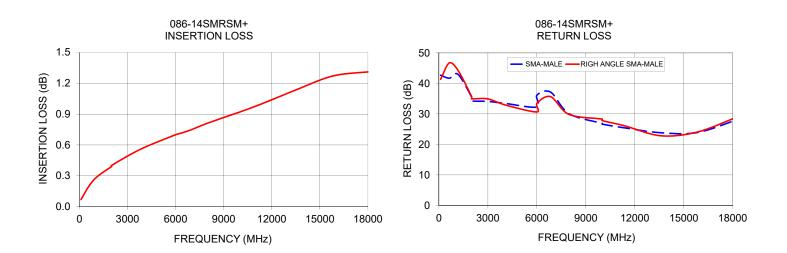
Mini-Circuits

14 inch

DC to 18 GHz Right Angle SMA Male to SMA Male

### **TYPICAL PERFORMANCE DATA AND CHARTS**

Frequency	Insertion Loss	Return Loss (dB)		
(MHz)	(dB)	SMA-Male	Right Angle SMA-Male	
100	0.07	42.7	41.4	
1167	0.30	43.0	44.3	
2000	0.39	35.5	35.7	
2001	0.40	34.3	34.9	
2983	0.49	34.1	34.9	
4106	0.58	33.4	32.9	
6000	0.70	32.3	30.7	
6001	0.70	36.1	33.4	
6843	0.74	37.1	35.7	
7965	0.81	30.1	29.9	
10000	0.92	26.9	28.3	
10001	0.92	26.7	27.8	
11380	1.00	25.4	26.1	
13587	1.14	23.8	22.8	
15793	1.27	23.9	24.0	
18000	1.31	27.6	28.4	





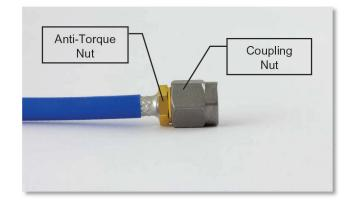
#### 50Ω 14 inch DC to 18 GHz Right Angle SMA Male to SMA Male

### **PROPER CABLE CONNECTION USING ANTI-TORQUE NUT**

Mini-Circuits 086-series HandFlex<sup>™</sup> interconnect cables are constructed with an anti-torgue nut adjacent to the connector coupling nut. When used properly, this feature prevents possible damage to the cable due to torquing and twisting when tightening the cable connector.

### **TO PROPERLY TIGHTEN THE CABLE CONNECTOR:**

1) The cable connector includes a coupling nut which rotates to fasten the connector, and an anti-torque nut, which is fixed to prevent the cable from twisting during connection.



2) To properly tighten the cable, use a standard 1/4-inch open end wrench to brace the anti-torque nut.

3) Using a 5/16-inch open end wrench, rotate the coupling nut clockwise to tighten the cable connector.

Rotate Clockwise Hold Steady Mini-Circuits USB-4SPDT-A18

\*NOTE: Mini-Circuits recommends using a 5/16-inch open end wrench calibrated to 8 inch-pounds maximum torgue to prevent damage due to over-torqueing the connector.

#### NOTES

- Performance and quality attributes and conditions not expressly stated in this specification document are intended to be excluded and do not form a part of this specification document
- В. Electrical specifications and performance data contained in this specification document are based on Mini-Circuit's applicable established test performance criteria and measurement instructions C.
- The parts covered by this specification document are subject to Mini-Circuits standard limited warranty and terms and conditions (collectively, "Standard Terms"); Purchasers of this part are entitled to the rights and benefits contained therein. For a full statement of the standard terms and the exclusive rights and remedies thereunder, please visit Mini-Circuits' website at www.minicircuits.com/terms/viewterm.html

