

086-3SBSMR+

Mini-Circuits

50Ω 3 inch DC to 18 GHz Right Angle SMA-Male to SMA-Female Bulkhead

## THE BIG DEAL

- Wideband frequency coverage, DC to 18 GHz
- Low Loss, 0.28 dB at 18 GHz
- Excellent Return Loss, 18 dB at 18 GHz
- SMA-F bulkhead connector at one end
- Hand formable to almost any custom shape without special bending tools
- 6mm bend radius for tight installations
- Anti-torque nut prevents cable stress during installation
- Insulated outer jacket standard
- Connector interface, meets MIL-STD-348
- Ideal for interconnect of assembled systems

#### **APPLICATIONS**

- Bulkhead connector mounts on front panel of equipment rack
- Replacement for custom bent 0.086" semi-rigid cables
- Communication receivers and transmitters
- Military and aerospace system
- Environmental and test chambers

## **PRODUCT OVERVIEW**

086-SBSMR+ Series Hand-Flex<sup>™</sup> coaxial cables are ideal for interconnecting coaxial components and sub-assemblies in a wide range of systems, including communications, military and aerospace, environmental and test chamber systems and more. The hand-formable cable provides a minimum bend radius of 6mm to accommodate tight layouts without the need for bending tools, adapters or brackets. SMA right angle to SMA bulkhead connectors make these cables ideal for perpendicular connections run directly to the front panel of rack-mounted equipment. The connectors feature an anti-torque nut to prevent cable stress during installation and an insulated outer jacket to minimize signal leakage. They are available in a range of lengths to meet a variety of connection requirements.

#### **KEY FEATURES**

Feature	Advantages				
Hand-Formable RF Cables	Facilitates the assembly of coaxial systems and sub-systems without the need for special cable-bending to or adapters. Reduces the risk of damage during bending				
Tight Bend Radius	6mm bend-radius makes the cable ideal for connections in tight spaces and crowded layouts				
18 GHz Right-Angle SMA connector	Meets requirements of 90° connections without bending and without sacrificing high-frequency performance				
18 GHz SMA Bulkhead connector	Ideal for making secure connections directly through equipment chassis panels				
Excellent Return loss	Suitable for interconnecting a variety of RF components while minimizing VSWR ripple contribution				
Good Power Handling Capability: • 211W at 0.5 GHz • 35W at 18 GHz	Supports medium to high RF power levels used in transmit paths.				
Anti-torque nut	Reduces risk of twist damage to cable during installation				



Generic photo used for illustration purposes only

Model No.	086-3SBSMR+			
Case Style	KP1680-3			
Connectors	Right Angle SMA-Male to SMA-Female Bulkhead			

+RoHS Compliant The +Suffix identifies RoHS Compliance. See our website for methodologies and qualification

www.minicircuits.com P.O. Box 350166, Brooklyn, NY 11235-0003 (718) 934-4500 sales@minicircuits.com





### Mini-Circuits

 $50\Omega$  3 inch DC to 18 GHz Right Angle SMA-Male to SMA-Female Bulkhead

# **ELECTRICAL SPECIFICATIONS AT +25°C**

Parameter	Frequency (GHz)	Min.	Тур.	Max.	Units	
Frequency Range		DC		18	GHz	
Length <sup>1</sup>			3		inches	
	DC - 2	_	0.11	0.30	.5	
have which it is a set	2 - 6	_	0.18	0.52		
Insertion Loss	6 - 10	_	0.25	0.68	dB	
	10 - 18	_	0.36	0.93		
	DC - 2	23	28	_		
Delase Loss	2 - 6	22	23	_		
Return Loss	6 - 10	17	18	_	dB	
	10 - 18	16	18	_		

1. Custom sizes available, consult factory.

#### **ABSOLUTE MAXIMUM RATINGS**

Parameter	Ratings		
Operating Temperature	-55°C to +105°C		
Storage Temperature	-55°C to +105°C		
	211W at 0.5 GHz		
	150W at 1 GHz		
Power Handling at +25°C, Sea Level	104W at 2 GHz		
Power Handling at +25 C, Sea Lever	59W at 6 GHz		
	45W at 10 GHz		
	35W at 18 GHz		

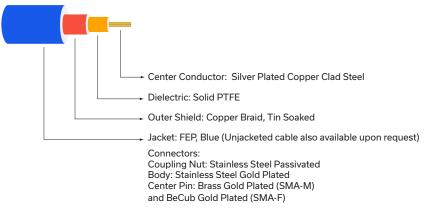
Permanent damage may occur if any of these limits are exceeded.



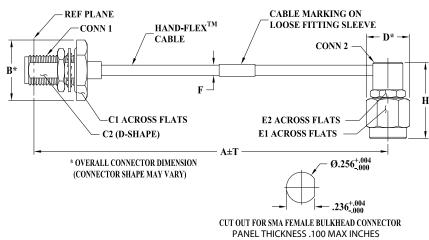


Mini-Circuits 50Ω 3 inch DC to 18 GHz Right Angle SMA-Male to SMA-Female Bulkhead

#### **CABLE CONSTRUCTION**



#### **OUTLINE DRAWING**



# OUTLINE DIMENSIONS (Inch)

Α	в	C1	C2	D	E1	E2	F	н	т	wt
3.0	.51	.438	.232	.36	.313	.250	.108	0.634	0.05	grams
76.20	12.95	11.13	5.89	9.14	7.95	6.35	2.75	16.10	1.27	8.17





Mini-Circuits

3 inch DC to 18 GHz Right Angle SMA-Male to SMA-Female Bulkhead

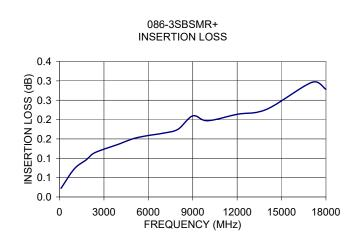
Frequency (MHz)	Insertion Loss	Return Loss (dB)			
	(dB)	Right Angle SMA-Male	SMA-Female Bulkhead		
100	0.02	46.8	48.7		
1000	0.07	35.3	35.7		
1800	0.10	32.6	31.3		
2404	0.11	27.3	28.9		
4001	0.14	28.2	31.1		
5000	0.15	28.7	29.4		
6000	0.16	29.3	28.6		
7001	0.16	29.9	29.5		
8001	0.17	31.0	30.7		
9000	0.21	20.8	20.9		
10000	0.20	25.4	25.7		
12001	0.21	27.7	27.3		
14001	0.23	30.0	29.5		
17069	0.30	21.8	22.0		
18000	0.28	37.3	39.9		

60

50

RETURN LOSS (dB)

# TYPICAL PERFORMANCE DATA AND CHARTS



086-3SBSMR+ **RETURN LOSS** 

