

50Ω 5 inch DC to 18 GHz SMA-Male to SMA-Female Bulkhead

#### THE BIG DEAL

- Wideband frequency coverage, DC to 18 GHz
- Low Loss, 0.5 dB at 18 GHz
- Excellent Return Loss, 23 dB at 18 GHz
- SMA-F bulkhead connector at one end
- Hand formable to almost any custom shape without special bending tools
- · 6mm bend radius for tight installations
- Anti-torque nut prevents cable stress during installation
- Insulated outer jacket standard¹
- Connector interface, meets MIL-STD-348
- Ideal for interconnect of assembled systems

#### **APPLICATIONS**

- Bulkhead connector mounts on front panel of equipment racks
- Replacement for custom bent 0.086" semi-rigid cables
- · Communication receivers and transmitters
- Military and aerospace system
- Environmental and test chambers



Generic photo used for illustration purposes only

Model No. 086-5SBSM+			
Case Style	KP1567-5		
Connectors	SMA-Male to SMA- Female Bulkhead		

# +RoHS Compliant The +Suffix identifies RoHS Compliance.

#### **PRODUCT OVERVIEW**

The 086 SBSM Series Hand-Flex™ Coaxial Cables are ideal for interconnection of coaxial components or sub-systems to equipment racks. The construction includes a silver-plated copper-clad steel center conductor which maintains the shape after bending. The outer shield is copper braid, tin soaked, which minimizes signal leakage and at the same time flexible for easy bend. Dielectric is low loss PTFE. Connectors have passivated stainless-steel coupling nut over a gold plated connector body. SMA-M connector has gold plated, brass center conductor and SMA-F has gold plated BeCuB center conductor.

#### **KEY FEATURES**

Feature	Advantages			
Hand-Formable RF Cables	The 086 Series Hand-Flex™ cables are hand formable making them ideal for use integrating coaxial components and sub-assemblies without the need for special cable-bending tools and alleviating the risk of damage during the bending process typical of semi-rigid coaxial cable assemblies.			
SMA-F bulkhead connector at one end	Mounts directly on equipment racks eliminating need for bulkhead adapter, thereby improving reliability.			
Tight Bend Radius	Capable of only 6mm bend radius, the 086 Hand-Flex™ series is able to make connections in tight spaces making these cables ideal for dense system integration.			
Excellent Return Loss	Supporting typical return loss of 26 dB to 6 GHz and 19 dB to 18 GHz, the 086 Series Hand-Flex™ Cables are ideally suited for interconnecting a wide variety of RF components while minimizing VSWR ripple contribution due to mating cables & connectors.			
Good Power Handling Capability: • 211W at 0.5 GHz • 35W at 18 GHz	Mini-Circuits 086 Cable series can support medium to high RF power levels enabling these cables to be used in the transmit path (power rating is at sea-level altitudes).			
Built-in Anti-torque nut	Mini-Circuits 086 Series Hand-Flex™ cables include an anti-torque feature to support the straight SMA connector body during installation alleviating risk of stress to the connector/cable interface.			



50Ω 5 inch DC to 18 GHz SMA-Male to SMA-Female Bulkhead

## **ELECTRICAL SPECIFICATIONS AT +25°C**

Parameter	Frequency (GHz)	Min.	Тур.	Max.	Units
Frequency Range		DC		18	GHz
Length <sup>2</sup>		5			inches
	DC - 2	_	0.1	0.28	dB
Installand Land	2 - 6	_	0.17	0.5	
Insertion Loss	6 - 10	_	0.3	0.7	
	10 - 18	_	0.42	0.9	
	DC - 2	23	46	_	
Deturn Land	2 - 6	23	40	_	dB
Return Loss	6 - 10	17	29	_	
	10 - 18	16	23	_	

<sup>1.</sup> Unjacketed cable also available upon request.

### **ABSOLUTE MAXIMUM RATINGS**

Parameter	Ratings		
Operating Temperature	-55°C to +105°C		
Storage Temperature	-55°C to +105°C		
	211W at 0.5 GHz		
	150W at 1 GHz		
Power Handling at +25°C, Sea Level	104W at 2 GHz		
Power Handling at +25 C, Sea Level	59W at 6 GHz		
	45W at 10 GHz		
	35W at 18 GHz		

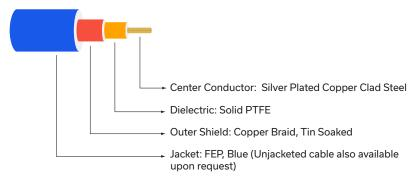
Permanent damage may occur if any of these limits are exceeded.

<sup>2.</sup> Custom sizes available, consult factory.



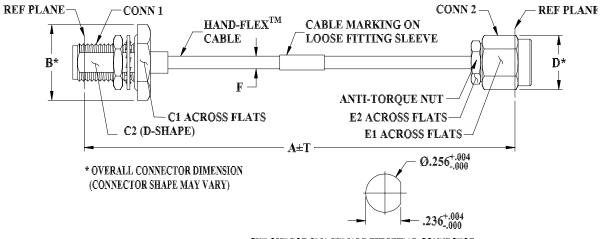
50Ω 5 inch DC to 18 GHz SMA-Male to SMA-Female Bulkhead

#### **CABLE CONSTRUCTION**



Connectors: Coupling Nut: Stainless Steel Passivated Body: Stainless Steel Gold Plated Center Pin: Brass, Gold Plated (SMA-M) and BeCuB Gold Plated (SMA-F)

#### **OUTLINE DRAWING**



CUT OUT FOR SMA FEMALE BULKHEAD CONNECTOR PANEL THICKNESS .100 INCHES

## OUTLINE DIMENSIONS (Inch)

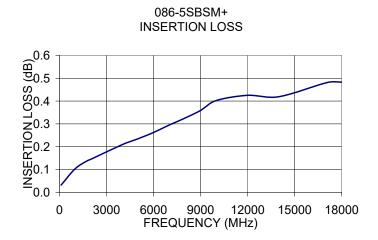
wt	Т	F	<b>E2</b>	E1	D	C2	C1	В	Α
grams	0.05	.108	.250	.313	.36	.232	.438	.51	5.0
8.29	1.27	2.75	6.35	7.95	9.14	5.89	11.13	12.95	127.00

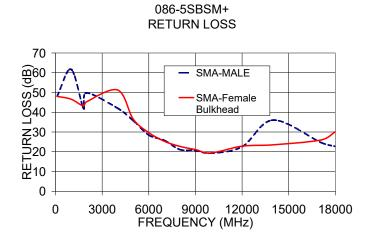


50Ω 5 inch DC to 18 GHz SMA-Male to SMA-Female Bulkhead

#### **TYPICAL PERFORMANCE DATA AND CHARTS**

Frequency (MHz)	Insertion Loss (dB)	Return Loss (dB)		
		SMA-Male	SMA-Female Bulkhead	
100	0.03	48.1	48.0	
1000	0.10	61.8	46.6	
1800	0.14	42.0	43.1	
2000	0.14	49.8	45.3	
4000	0.21	42.0	51.3	
5000	0.23	35.7	36.5	
6000	0.26	28.4	29.7	
7000	0.29	25.7	25.3	
8000	0.33	21.1	22.7	
9000	0.36	20.7	21.1	
10000	0.40	19.3	19.4	
12000	0.43	22.5	22.8	
14000	0.42	36.0	23.5	
17069	0.48	24.7	26.0	
18000	0.48	22.7	30.2	








50Ω 5 inch DC to 18 GHz SMA-Male to SMA-Female Bulkhead

#### PROPER CABLE CONNECTION USING ANTI-TORQUE NUT

Mini-Circuits 086-series HandFlex™ interconnect cables are constructed with an anti-torque nut adjacent to the connector coupling nut. When used properly, this feature prevents possible damage to the cable due to torquing and twisting when tightening the cable connector.


#### TO PROPERLY TIGHTEN THE CABLE CONNECTOR:

1) The cable connector includes a coupling nut which rotates to fasten the connector, and an anti-torque nut, which is fixed to prevent the cable from twisting during connection.



2) To properly tighten the cable, use a standard 1/4-inch open end wrench to brace the anti-torque nut.

3) Using a 5/16-inch open end wrench, rotate the coupling nut clockwise to tighten the cable connector.



\*NOTE: Mini-Circuits recommends using a 5/16-inch open end wrench calibrated to 8 inch-pounds maximum torque to prevent damage due to over-torqueing the connector.

#### NOTES

- A. Performance and quality attributes and conditions not expressly stated in this specification document are intended to be excluded and do not form a part of this specification document.
- B. Electrical specifications and performance data contained in this specification document are based on Mini-Circuit's applicable established test performance criteria and measurement instructions.
- C. The parts covered by this specification document are subject to Mini-Circuits standard limited warranty and terms and conditions (collectively, "Standard Terms"); Purchasers of this part are entitled to the rights and benefits contained therein. For a full statement of the standard terms and the exclusive rights and remedies thereunder, please visit Mini-Circuits' website at www.minicircuits.com/terms/viewterm.html