

# 141-26SM+

Mini-Circuits

26 inch DC to 18 GHz SMA-Male

#### **THE BIG DEAL**

- Wideband frequency coverage, DC to 18 GHz
- Low Loss, 1.4 dB typ. at 18 GHz
- Excellent Return Loss, 32 dB typ. at 18 GHz
- Hand formable to almost any custom shape without special bending tools
- 8mm bend radius for tight installations
- Anti-torgue nut prevents cable stress during installation
- Insulated outer jacket standard<sup>1</sup>
- Ideal for interconnect of assembled systems



Generic photo used for illustration purposes only

Model No.	141-26SM+
Case Style	KQ1506-26
Connectors	SMA-Male

+RoHS Compliant The +Suffix identifies RoHS Compliance. ee our website for methodologies and qualifications

#### **APPLICATIONS**

- Replacement for custom bent 0.141" semi-rigid cables
- Communication receivers and transmitters
- Military and aerospace system •
- Environmental and test chambers

#### **PRODUCT OVERVIEW**

The 141 Series Hand-Flex<sup>™</sup> Coaxial Cables are ideal for interconnection of coaxial components or sub-systems. The construction includes a silver-plated copper-clad steel center conductor which maintains the shape after bending. The outer shield is copper braid, tin soaked, which minimizes signal leakage and at the same time flexible for easy bend. Dielectric is low loss PTFE. Connectors have passivated stainless-steel coupling nut over a gold plated connector body and Silver Plated Copper Clad Steel.

#### **KEY FEATURES**

Features	Advantages			
Hand-Formable RF Cables	The 141 Series Hand-Flex <sup>™</sup> cables are hand formable making them ideal for use integrating coaxial components and sub-assemblies without the need for special cable-bending tools and alleviating the risk of damage during the bending process typical of semi-rigid coaxial cable assemblies.			
Tight Bend Radius	Capable of only 8mm bend radius, the 141 Hand-Flex <sup>™</sup> series is able to make connections in tight spaces making these cables ideal for dense system integration			
Excellent Return Loss	Supporting typical return loss of 30 dB to 6 GHz and 21 dB to 18 GHz, the 141 Series Hand-Flex Cables are ideally suited for interconnecting a wide variety of RF components while minimizing VSWR ripple contribution due to mating cables & connectors.			
Good Power Handling Capability: • 546W at 0.5 GHz • 90W at 18 GHz	Mini-Circuits 141 Cable series can support medium to high RF power levels enabling these cables to be used in the transmit path. NOTE: power rating is at sea-level altitudes.			
Built-in Anti-torque nut	Mini-Circuits' 141 Series Hand-Flex <sup>™</sup> cables include an anti-torque feature to support the connector body during installation alleviating risk of stress to the connector/cable interface.			
Jacketed and Unjacketed options	Standard 141 Series cables include a blue FEP insulator jacket reducing the risk of accidental shorting of DC power lines or active pins during installation and operation. Un-jacketed versions are available upon request.			

REV. A ECO-019246 141-26SM+ WP/RS/CP 231215





#### Mini-Circuits

50Ω

26 inch DC to 18 GHz SMA-Male

#### **ELECTRICAL SPECIFICATIONS AT +25°C**

Parameter	Condition (GHz)	Min.	Тур.	Max.	Units	
Frequency Range		DC		18	GHz	
Length <sup>2</sup>			26		inches	
	DC - 2	_	0.2	0.6	dB	
Insertion Loss	2 - 6	_	0.6	1.0		
Insertion Loss	6 - 10	_	0.8	1.4		
	10 - 18	_	1.2	2.0		
	DC - 2	22	38	_		
Detum Loop	2 - 6	22	39	_		
Return Loss	6 - 10	17	38	_	dB	
	10 - 18	17	34	_		

1. Unjacketed cable also available upon request.

2. Custom sizes available, consult factory.

#### **ABSOLUTE MAXIMUM RATINGS**

Parameter	Ratings		
Operating Temperature	-55°C to +105°C		
Storage Temperature	-55°C to +105°C		
	546W at 0.5 GHz		
	387W at 1 GHz		
Dower Landling at 125°C. See Level	273W at 2 GHz		
Power Handling at +25°C, Sea Level	156W at 6 GHz		
	121W at 10 GHz		
	90W at 18 GHz		

Permanent damage may occur if any of these limits are exceeded.

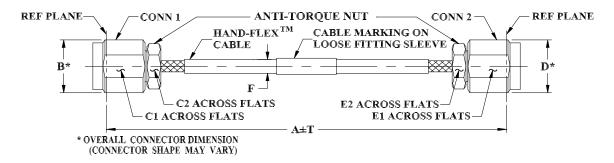


**CABLE CONSTRUCTION** 



Coupling Nut: Stainless Steel Passivated Body: Stainless Steel Gold Plated Center Pin: Silver Plated Copper Clad Steel

#### **OUTLINE DRAWING**



## OUTLINE DIMENSIONS (Inch)

Α	в	C1	C2	D	E1	E2	F	т	wt
26.0	0.36	0.315	0.250	0.36	0.31	0.25	.163±.004	.20	grams
660.40	9.14	8.00	6.35	9.14	8.00	6.35	4.14±0.10	5.08	34.32





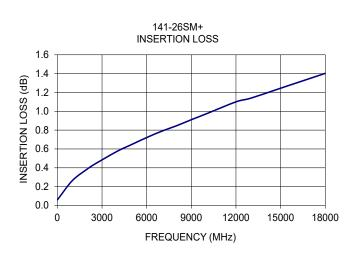


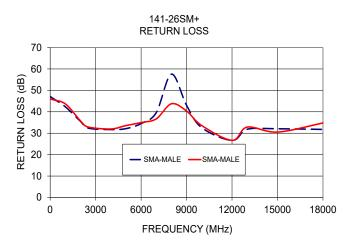
Mini-Circuits

50Ω 26 inch DC to 18 GHz SMA-Male

#### **TYPICAL PERFORMANCE DATA AND CHARTS**

Frequency	Insertion Loss	Return Loss (dB)		
(MHz)	(dB)	SMA-Male	SMA-Male	
10	0.06	47.1	46.0	
1000	0.26	42.3	43.7	
2000	0.39	35.5	35.8	
2500	0.44	32.4	32.9	
4000	0.57	31.7	32.0	
5000	0.65	32.1	33.6	
6000	0.72	34.5	35.0	
7000	0.79	39.6	36.7	
8000	0.85	57.6	43.7	
9000	0.91	43.0	40.4	
10000	0.97	32.6	33.6	
12000	1.10	26.6	26.7	
13000	1.14	31.8	32.9	
15000	1.24	32.1	30.5	
18000	1.40	31.8	34.8	







Mini-Circuits


26 inch DC to 18 GHz SMA-Male 500

### **PROPER CABLE CONNECTION USING ANTI-TORQUE NUT**

Mini-Circuits 141-series HandFlex™ interconnect cables are constructed with an anti-torque nut adjacent to the connector coupling nut. When used properly, this feature prevents possible damage to the cable due to torqueing and twisting when tightening the cable connector.

#### TO PROPERLY TIGHTEN THE CABLE CONNECTOR:

1) The cable connector includes a coupling nut which rotates to fasten the connector, and an anti-torque nut, which is fixed to prevent the cable from twisting during connection.



2) To properly tighten the cable, use a standard 1/4-inch open end wrench to brace the anti-torque nut.

3) Using a 5/16-inch open end wrench, rotate the coupling nut clockwise to tighten the cable connector.

Rotate Clockwise Hold Steady Mini-Circuits USB-4SPDT-A18

\*NOTE: Mini-Circuits recommends using a 5/16-inch open end wrench calibrated to 8 inch-pounds maximum torque to prevent damage due to over-torqueing the connector.

#### NOTES

- AA. Reefformanoe
- B. ##extficial specificationsand/peefformanceschildecontaineeti inthissspecificationsandcontextra ediaseetor Minif@icuidSsappblicatbleestablisteettestpeefformanceschileriaanstmeasure eent ti insst cucchiconss
- C. The parts covered by this specification chocuments account in the three in the transformation of the part of the transformation o anddemetitssconta ebit thereein. Aconaef full isstatemeent tooff thesistan daarbite missan obt these occlusi sandbreeneebliesst blee eeunddeer.cd wisisti th Minisi Citi on sinfites (week www.minicciccuitssccon//ternss//weaviterm.httml veerindahts

##