

50Ω 36 inch DC to 18 GHz SMA-Male

THE BIG DEAL

- Wideband frequency coverage, DC to 18 GHz
- Low Loss, 2.0 dB at 18 GHz
- · Excellent Return Loss, 23 dB at 18 GHz
- Hand formable to almost any custom shape without special bending tools
- · 8mm bend radius for tight installations
- Anti-torque nut prevents cable stress during installation
- Insulated outer jacket standard
- · Ideal for interconnect of assembled systems



Generic photo used for illustration purposes only

Model No.	141-36SM+			
Case Style	KQ1506-36			
Connectors	SMA-Male			

+RoHS Compliant
The +Suffix identifies RoHS Compliance.
ee our website for methodologies and qualifications

APPLICATIONS

- Replacement for custom bent 0.141" semi-rigid cables
- Communication receivers and transmitters
- · Military and aerospace system
- · Environmental and test chambers

PRODUCT OVERVIEW

The 141 Series Hand-Flex™ Coaxial Cables are ideal for interconnection of coaxial components or sub-systems. The construction includes a silver-plated copper-clad steel center conductor which maintains the shape after bending. The outer shield is copper braid, tin soaked, which minimizes signal leakage and at the same time flexible for easy bend. Dielectric is low loss PTFE. Connectors have passivated stainless-steel coupling nut over a gold plated connector body and Silver Plated Copper Clad Steel.

KEY FEATURES

Features	Advantages			
Hand-Formable RF Cables	The 141 Series Hand-Flex [™] cables are hand formable making them ideal for use integrating coaxial components and sub-assemblies without the need for special cable-bending tools and alleviating the risk of damage during the bending process typical of semi-rigid coaxial cable assemblies.			
Tight Bend Radius	Capable of only 8mm bend radius, the 141 Hand-Flex™ series is able to make connections in tight spaces making these cables ideal for dense system integration			
Excellent Return Loss	Supporting typical return loss of 30 dB to 6 GHz and 21 dB to 18 GHz, the 141 Series Hand-Flex Cables are ideally suited for interconnecting a wide variety of RF components while minimizing VSWR ripple contribution due to mating cables & connectors.			
Good Power Handling Capability: • 546W at 0.5 GHz • 90W at 18 GHz	Mini-Circuits 141 Cable series can support medium to high RF power levels enabling these cables to be used in the transmit path. NOTE: power rating is at sea-level altitudes.			
Built-in Anti-torque nut	Mini-Circuits' 141 Series Hand-Flex™ cables include an anti-torque feature to support the connector body during installation alleviating risk of stress to the connector/cable interface.			
Jacketed and Unjacketed options	Standard 141 Series cables include a blue FEP insulator jacket reducing the risk of accidental shorting of DC power lines or active pins during installation and operation. Un-jacketed versions are available upon request.			

REV. B ECO-019246 141-36SM+ MCL NY 231215



50Ω 36 inch DC to 18 GHz SMA-Male

ELECTRICAL SPECIFICATIONS AT +25°C

Parameter	Condition (GHz)	Min.	Тур.	Max.	Units	
Frequency Range		DC		18	GHz	
Length ²			36		inches	
	DC - 2	_	0.33	0.67		
lessonia de la constitución de l	2 - 6	_	0.64	1.26		
Insertion Loss	6 - 10	_	1.10	1.72	dB	
	10 - 18	_	1.51	2.48		
	DC - 2	23	43	_		
Dahwa Lasa	2 - 6	23	41	_	10	
Return Loss	6 - 10	17	37	_	dB	
	10 - 18	17	29	_		

^{1.} Unjacketed cable also available upon request.

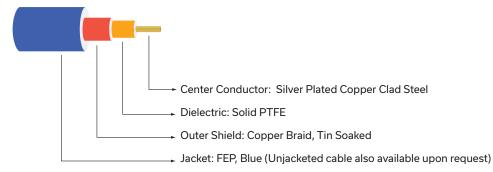
ABSOLUTE MAXIMUM RATINGS

Parameter	Ratings	
Operating Temperature	-55°C to +105°C	
Storage Temperature	-55°C to +105°C	
	546W at 0.5 GHz	
	387W at 1 GHz	
Device Headling at 125°C Cool and	273W at 2 GHz	
Power Handling at +25°C, Sea Level	156W at 6 GHz	
	121W at 10 GHz	
	90W at 18 GHz	

^{2.} Custom sizes available, consult factory.

50Ω 36 inch DC to 18 GHz SMA-Male

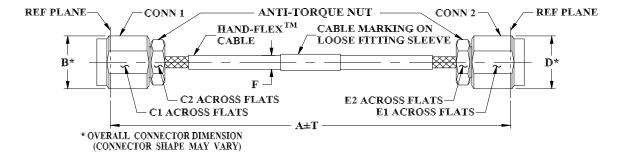
CABLE CONSTRUCTION



Connectors:

Coupling Nut: Stainless Steel Passivated Body: Stainless Steel Gold Plated Center Pin: Silver Plated Copper Clad Steel

OUTLINE DRAWING



OUTLINE DIMENSIONS $\binom{lnch}{mm}$

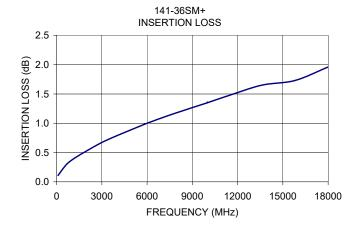
Α	В	C1	C2	D	E1	E2	F	Т	wt
36.0	.36	.315	.250	.36	.315	.250	.163	.20	grams
914 40	9 14	8 00	6.35	9 14	8 00	6.35	4 14	5.08	45 47

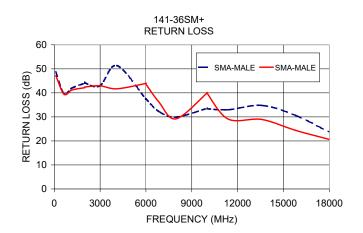


50Ω 36 inch DC to 18 GHz SMA-Male

TYPICAL PERFORMANCE DATA AND CHARTS

Frequency (MHz)	Insertion Loss (dB)	Return Loss (dB)		
		SMA-Male	SMA-Male	
100.0	0.11	48.7	47.2	
633.3	0.29	39.6	39.5	
1166.7	0.40	42.1	41.2	
2000.0	0.53	44.0	42.2	
4105.7	0.80	51.4	41.7	
6000.0	1.00	37.4	44.0	
6000.0	1.00	37.4	44.0	
6842.9	1.08	32.3	36.3	
7965.4	1.18	29.9	29.2	
10000.0	1.35	33.6	40.0	
10000.0	1.35	33.6	40.0	
11380.1	1.47	33.0	29.1	
13586.8	1.65	34.8	28.9	
15793.4	1.73	30.6	24.4	
18000.0	1.96	23.7	20.6	








50Ω 36 inch DC to 18 GHz SMA-Male

PROPER CABLE CONNECTION USING ANTI-TORQUE NUT


Mini-Circuits 141-series HandFlex™ interconnect cables are constructed with an anti-torque nut adjacent to the connector coupling nut. When used properly, this feature prevents possible damage to the cable due to torqueing and twisting when tightening the cable connector.

TO PROPERLY TIGHTEN THE CABLE CONNECTOR:

1) The cable connector includes a coupling nut which rotates to fasten the connector, and an anti-torque nut, which is fixed to prevent the cable from twisting during connection.



- 2) To properly tighten the cable, use a standard 1/4-inch open end wrench to brace the anti-torque nut.
- 3) Using a 5/16-inch open end wrench, rotate the coupling nut clockwise to tighten the cable connector.



*NOTE: Mini-Circuits recommends using a 5/16-inch open end wrench calibrated to 8 inch-pounds maximum torque to prevent damage due to over-torqueing the connector.

NOTES

- A. Performance and quality attributes and conditions not expressly stated in this specification document are intended to be excluded and do not form a part of this specification document.
- B. Electrical specifications and performance data contained in this specification document are based on Mini-Circuit's applicable established test performance criteria and measurement instructions.
- C. The parts covered by this specification document are subject to Mini-Circuits standard limited warranty and terms and conditions (collectively, "Standard Terms"); Purchasers of this part are entitled to the rights and benefits contained therein. For a full statement of the standard terms and the exclusive rights and remedies thereunder, please visit Mini-Circuits' website at www.minicircuits.com/terms/viewterm.html