

Switch Configuration

Window	Model Name	Frequency	Description	
1	MSP4TA-18+	DC to 18 GHz	SP4T Switch (Absorptive)	
2	MSP2TA-18XL+	DC to 18 GHz	SPDT Switch (Absorptive)	
3	MSP4TA-18+	DC to 18 GHz	SP4T Switch (Absorptive)	

Refer to www.minicircuits.com for full switch component specifications

Mechanical Specifications

Dimensions	8.25" (w) x 4.25" (h) x 8.25" (d); mounting feet add 0.28" height			
Case Material	Aluminum (with protective coatings to prevent corrosion)			
Case Drawing	99-01-2068			
RF Connectors	SMA female			
Front Panel	a) All RF portsb) LED switch position indicators			
Rear Panel	 a) Power ON/OFF switch with indicator light b) 2.1 mm center positive DC socket c) 24 V DC Input d) USB & RJ45 control connections 			
Control Interface	USB and Ethernet TCP/IP supporting HTTP and TELNET protocols			
Power Supply	24V DC input (using provided AC/DC adapter)			
Operating Temperature	0° to +50° C			

Included Accessories

Model Name	Quantity	Description
CBL-3W1-xx*	1	AC power cord
AC/DC-24-3W1	1	AC / DC adapter
USB-CBL-AB-7+	1	USB cable (6.8 ft)
CBL-RJ45-MM-5+	1	Ethernet cable (5 ft)

^{*}Please specify one option on the purchase order, at no charge

Cable Model	Region
CBL-3W1-US	USA
CBL-3W1-EU	Europe
CBL-3W1-IL	Israel
CBL-3W1-UK	UK
CBL-3W1-AU	Australia / China

Contact testsolutions@minicircuits.com for more information



Multi-Function Switch System

RCM-202

Software Specifications

Software & Documentation Download:

- Mini-Circuits' full software and support package including user guide, Windows GUI, DLL files, programming manual and examples can be downloaded free of charge from https://www.minicircuits.com/softwaredownload/ztm_rcm.html
- Please contact testsolutions@minicircuits.com for support

Minimum System Requirements:

Parameter	Requirements			
Interface	USB HID & Ethernet (HTTP & Telnet)			
	GUI	Windows 98 or later		
0	USB API DLL	Windows 98 or later and programming environment with ActiveX or .NET support		
System Requirements	USB Direct Programming	Linux; Windows 98 or later		
	Ethernet	Windows, Linux or Mac computer with a network port and Ethernet TCP / IP support		
Hardware	ware Pentium II or later with 256 MB RAM			

Application Programming Interface (API)

Ethernet Support:

- · Simple ASCII / SCPI command set for attenuator control
- · Communication via HTTP or Telnet
- Supported by most common programming environments

USB Support (Windows):

- · ActiveX COM DLL file for creation of 32-bit programs
- .NET library DLL file for creation of 32 / 64-bit programs
- Supported by most common programming environments (refer to application note <u>AN-49-001</u> for summary of supported environments)

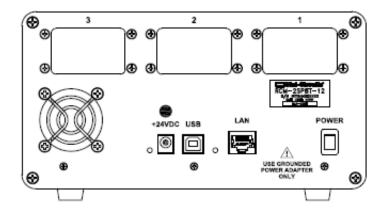
USB Support (Linux):

Direct USB programming using a series of USB interrupt codes

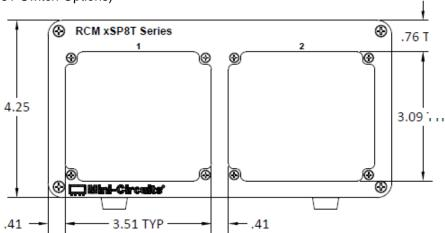
Full programming instructions and examples available for a wide range of programming environments / languages.

Case Drawings

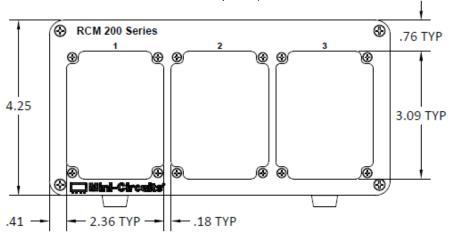
Rear Panel



Front Panel (SP8T Switch Options)



Front Panel (SPDT, SP4T, SP6T & Transfer Switch Options)

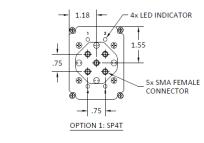


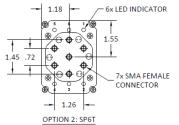
Case Drawings

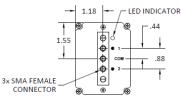
Bottom, Side & Top Panels 4X #6-32 UNC-2B MAX THREAD PROTRUSION INTO CASE = .375" D ⊚ ⊚

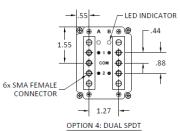
Case Drawings

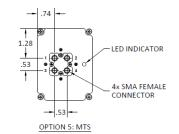
Switch Window Options

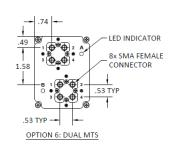




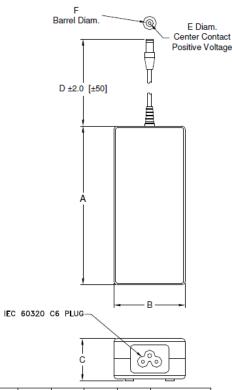








AC / DC Power Adapter



<u>OP</u>	TION 1: SP8T
9x SMA FEMALE CONNECTOR 10 0 0 0 0 0 0 0 0 0 0 0 0 0 0 0 0 0 0	.883636 .8836 .8836 .8836 .8836 .8836 .88 .88 .88 .88 .88 .88 .88 .88 .88 .8

CASE#	A	В	C	D	Е	F	WT. GRAMS
LR1590	4.72 (120)	2.13 (54)	1.26 (32)	72.8 (1850)	0.083 (2.1)	0.217 (5.5)	220