USB & Ethernet Controlled Multi-Function Switch System

RCM-204



Switch Configuration

Window	Model Name	Frequency	Description
1	MSP4TA-18+	DC to 18 GHz	SP4T Switch (Absorptive)
2	MSP2TA-18XL+	DC to 18 GHz	SPDT Switch (Absorptive)
3	None	None	Blank Window

Refer to www.minicircuits.com for full switch component specifications

Mechanical Specifications

Dimensions	8.25" (w) x 4.25" (h) x 8.25" (d); mounting feet add 0.28" height		
Case Material	Aluminum (with protective coatings to prevent corrosion)		
Case Drawing	99-01-2068		
RF Connectors	SMA female		
Front Panel	a) All RF portsb) LED switch position indicators		
Rear Panel	 a) Power ON/OFF switch with indicator light b) 2.1 mm center positive DC socket c) 24 V DC Input d) USB & RJ45 control connections 		
Control Interface	USB and Ethernet TCP/IP supporting HTTP and TELNET protocols		
Power Supply	24V DC input (using provided AC/DC adapter)		
Operating Temperature	0° to +50° C		

Included Accessories

Model Name	Quantity	Description	Cable Model	Region
CBL-3W1-xx*	1	AC power cord	CBL-3W1-US	USA
AC/DC-24-3W1	1	AC / DC adapter	CBL-3W1-EU	Europe
USB-CBL-AB-7+	1	USB cable (6.8 ft)	CBL-3W1-IL	Israel
CBL-RJ45-MM-5+	1	Ethernet cable (5 ft)	CBL-3W1-UK	UK
*Please specify one option on the purchase order, at no charge			CBL-3W1-AU	Australia / China

Contact testsolutions@minicircuits.com for more information





Software Specifications

Software & Documentation Download:

- Mini-Circuits' full software and support package including user guide, Windows GUI, DLL files, programming manual and examples can be downloaded free of charge from <u>https://www.minicircuits.com/softwaredownload/ztm_rcm.html</u>
- Please contact <u>testsolutions@minicircuits.com</u> for support

Minimum System Requirements:

Parameter	Requirements		
Interface	USB HID & Ethernet (HTTP & Telnet)		
System Requirements	GUI	Windows 98 or later	
	USB API DLL	Windows 98 or later and programming environment with ActiveX or .NET support	
	USB Direct Programming	Linux; Windows 98 or later	
	Ethernet	Windows, Linux or Mac computer with a network port and Ethernet TCP / IP support	
Hardware	Pentium II or later with 256 MB RAM		

Application Programming Interface (API)

Ethernet Support:

- Simple ASCII / SCPI command set for attenuator control
- Communication via HTTP or Telnet
- · Supported by most common programming environments

USB Support (Windows):

- ActiveX COM DLL file for creation of 32-bit programs
- .NET library DLL file for creation of 32 / 64-bit programs
- Supported by most common programming environments (refer to application note <u>AN-49-001</u> for summary of supported environments)

USB Support (Linux):

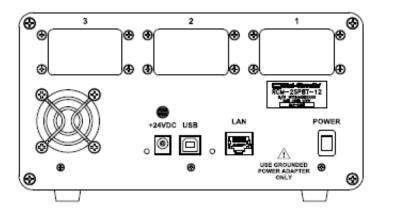
Direct USB programming using a series of USB interrupt codes

Full programming instructions and examples available for a wide range of programming environments / languages.

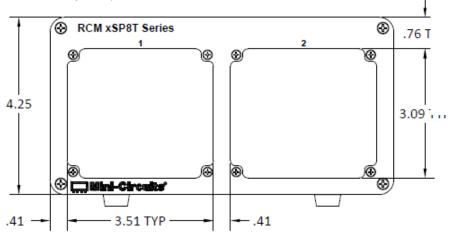


Case Drawings

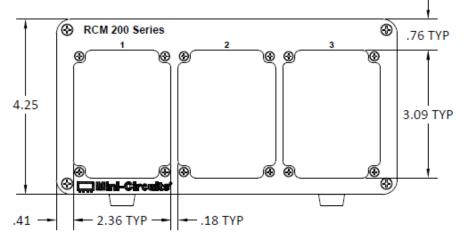
Rear Panel



Front Panel (SP8T Switch Options)



Front Panel (SPDT, SP4T, SP6T & Transfer Switch Options)

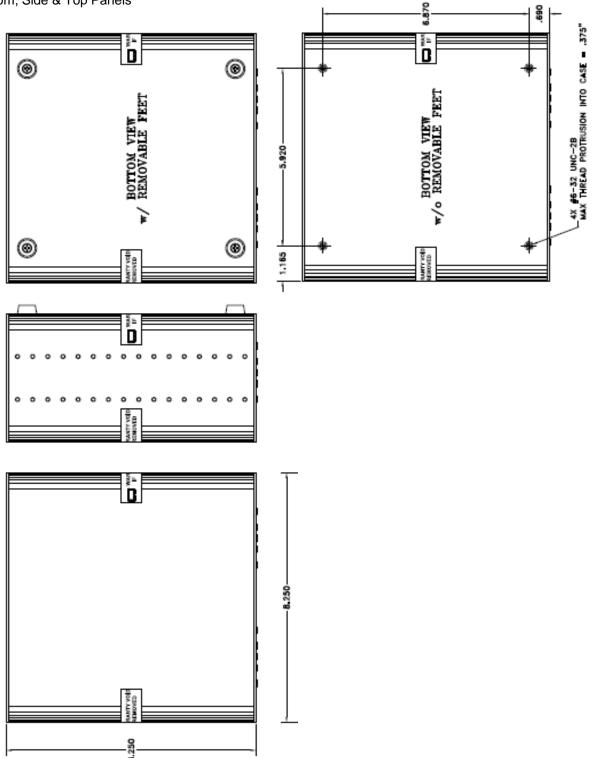


RCM-204

USB & Ethernet Controlled Multi-Function Switch System

Case Drawings

Bottom, Side & Top Panels



RCM-204

RCM-204

Case Drawings

Switch Window Options

