50Ω DC to 27 GHz SMA-Female Bulkhead to SMA-Female

#### **KEY FEATURES**

- · Wideband, DC to 27 GHz
- Low Insertion Loss, 0.11 dB Typ.
- Excellent VSWR, 1.03:1 Typ.





Generic photo used for illustration purposes only

#### **PRODUCT OVERVIEW**

Mini-Circuits' SB-SF50-27+ is a coaxial SMA Female Bulkhead to SMA Female adapter supporting a wide range of applications from DC to 27 GHz. This model provides excellent VSWR and low insertion loss versus frequency. The SB-SF50-27+ features passivated stainless-steel construction and measures only 0.87" in length.

#### **ELECTRICAL SPECIFICATIONS AT +25°C**

Parameter	Condition (GHz)	Min.	Тур.	Max.	Units
Frequency Range		DC		27	GHz
	DC-12	_	0.06	0.14	
Insertion Loss	12-18	_	0.12	0.17	dB
	18-27	_	0.16	0.21	
	DC-12	_	1.02	1.20	
VSWR	12-18	_	1.04	1.20	:1
	18-27	_	1.04	1.20	

#### ABSOLUTE MAXIMUM RATINGS<sup>1</sup>

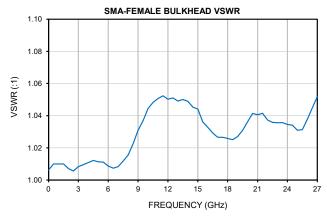
Parameter	Ratings	
Operating Case Temperature	-65 °C to +125 °C	
Storage Temperature	-65 °C to +125 °C	

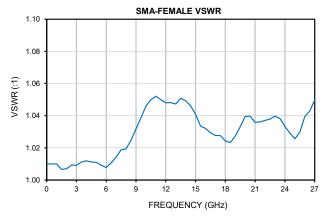
<sup>1.</sup> Permanent damage may occur if any of these limits are exceeded.

50Ω DC to 27 GHz SMA-Female Bulkhead to SMA-Female

## **TYPICAL PERFORMANCE GRAPHS**





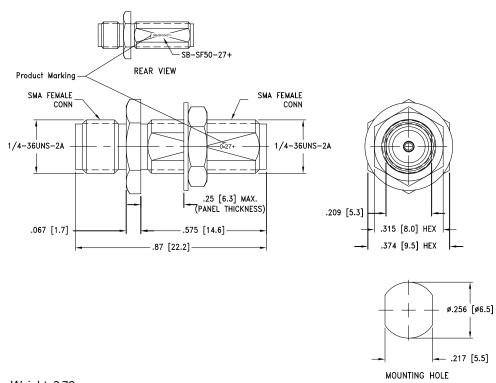


50Ω DC to 27 GHz SMA-Female Bulkhead to SMA-Female

## **CONNECTOR SPECIFICATIONS**

Description	Connector 1	Connector 2	
Connector Type	SMA Female Bulkhead	SMA Female	
Orientation	Straight	Straight	

## **CASE STYLE DRAWING**



Weight: 3.78 grams

Dimensions are in inches [mm]. Tolerances: 2 Pl.±.030; 3 Pl. ±.015 Inches

# PRODUCT MARKING\*: SB-SF50-27+

 ${}^{\star}\text{Marking may contain other features or characters for internal lot control.}$ 



50Ω DC to 27 GHz SMA-Female Bulkhead to SMA-Female

# ADDITIONAL INFORMATION IS AVAILABLE ON OUR DASHBOARD CLICK HERE

	Data
Performance Data & Graphs	Graphs
	S-Parameter (S2P Files) Data Set (.zip file)
Case Style	DJ3521
RoHs Status	Compliant
Environmental Ratings	ENV70T5

#### NOTES

- A. Performance and quality attributes and conditions not expressly stated in this specification document are intended to be excluded and do not form a part of this specification document.
- B. Electrical specifications and performance data contained in this specification document are based on Mini-Circuit's applicable established test performance criteria and measurement instructions.
- C. The parts covered by this specification document are subject to Mini-Circuits standard limited warranty and terms and conditions (collectively, "Standard Terms"); Purchasers of this part are entitled to the rights and benefits contained therein. For a full statement of the standard terms and the exclusive rights and remedies thereunder, please visit Mini-Circuits' website at www.minicircuits.com/terms/viewterm.html

